Afghan War

YouGov°				Pew generation	ons		•	st war in an history			Age		
	Total	18-21	Millennials (22-37)	Generation X (38-53)	Boomers (54-72)	Silent (73- 90)	Chose correctly	Chose incorrectly	18-24	25-34	35-44	45-55	55+
		В	С	D	E	F	G	Н	1	J	к	L	М
Military_ScreenerQ1. Are you currently or formerly a member of the U.S. military?													
Unweighted base	1823	66	335	290	447	71	572	638	122	207	215	180	486
Base	1823	80	349	262	433	86	531	679	155	212	182	178	483
Yes, currently	6%	13%	6%	3%	1%	1%	2%	5%	10%	5%	6%	1%	1%
		D.E.F*	Е	E		*		G	L.M*	М	L.M		
Yes, formerly	38%	7%	5%	8%	16%	30%	13%	10%	8%	3%	5%	11%	19%
		*			C.D	B.C.D.E*			*			J	I.J.K.L
No	56%	81%	89%	90%	83%	69%	86%	85%	82%	93%	88%	88%	81%
		*	F	E.F	F	*			*	I.M	м	М	
CombatZoneQ2. Have you ever been deployed to a combat zone?													
Unweighted base	773	9	30	29	71	21	75	85	16	15	19	22	88
Base	793	15	39	27	72	27	75	105	29	16	21	21	93
Yes	37%	-	39%	33%	36%	36%	29%	36%	15%	40%	35%	51%	33%
		**	**	**	*	**	*	*	**	**	**	**	*
No	60%	92% **	40% **	49% **	64% *	64% **	68% *	53% *	61% **	54% **	40% **	44% **	67% *
Not sure	3%	8%	21%	17%	-	-	4%	11%	24%	6%	26%	5%	-
		**	**	**	*	**	*	*	**	**	**	**	*

Afghan War

US_nat Sample: 25th - 27th September 2018

YouGov [®] What the world thinks		Ge	ender		Census	region				Presider	ntial Vot	e 2016		
	Total	Male	Female	North- East	Mid- West	South	West	Hillary Clinton	Donald Trump	Gary Johnson	Jill Stein	Evan McMullin	Other	Did not vote
		Ν	0	Р	Q	R	S	т	U	V	W	X	Y	Z

Military_ScreenerQ1. Are you currently or formerly a member of the U.S. military?

Unweighted base	1823	528	682	232	288	454	236	438	380	28	14	3	17	330
Base	1823	588	622	229	283	470	228	326	321	18	8	2	13	523
Yes, currently	6%	5%	2%	3%	4%	4%	3%	2%	3%	-	-	-	-	6%
		0								**	**	**	**	т
Yes, formerly	38%	19%	4%	10%	10%	12%	12%	9%	17%	25%	-	32%	18%	9%
		0							T.Z	**	**	**	**	
No	56%	76%	94%	86%	86%	84%	84%	89%	80%	75%	100%	68%	82%	86%
			N					U		**	**	**	**	

CombatZoneQ2. Have you ever been

deployed to a combat zone?

Unweighted base	773	121	39	26	36	66	32	40	70	4	-	1	3	42
Base	793	143	37	31	39	74	36	35	64	4	-	1	2	74
Yes	37%	34%	29%	23%	26%	35%	46%	24%	40%	25%	-	-	69%	31%
		*	*	**	**	*	**	*	*	**	**	**	**	*
No	60%	59%	58%	59%	74%	56%	49%	76%	60%	75%	-	100%	31%	50%
		*	*	**	**	*	**	<i>Z</i> *	*	**	**	**	**	*
Not sure	3%	7%	13%	18%	-	9%	5%	-	-	-	-	-	-	19%
		*	*	**	**	*	**	*	*	**	**	**	**	T.U*

Afghan War

YouGov [®] What the world thinks			Family's a	annual ind	come				Ideology		
what the world trinks	Total	Under \$40k	\$40k - \$80k	\$80k +	Prefer not to say	Very liberal	Liberal	Moderate	Conservative	Very conservative	Not sure
		AA	AB	AC	AD	AE	AF	AG	АН	AI	AJ
Military_ScreenerQ1. Are you currently or formerly a member of the U.S. military?											
Unweighted base	1823	417	383	258	152	163	201	339	232	133	142
Base	1823	449	368	219	174	138	181	329	243	132	186
Yes, currently	6%	5%	2%	6% AB.AD	1%	3%	2%	6% Al.AJ	6% AI.AJ	1%	1%
Yes, formerly	38%	10%	12%	14%	11%	6%	14% AE.AJ	11% AJ	14% AE.AJ	19% AE.AG.AJ	4%
No	56%	86%	86%	80%	88% AC	90% AH.AI	84%	84%	80%	80%	95% AF.AG.A H.AI
CombatZoneQ2. Have you ever been deployed to a combat zone?											
Unweighted base	773	49	50	42	19	14	27	43	43	26	7
Base	793	64	51	44	21	13	29	53	49	26	10
Yes	37%	30%	41%	31%	28%	43%	36%	35%	28%	34%	24%
		*	*	*	**	**	**	*	*	**	**
No	60%	57% *	52 <i>%</i> *	67% *	66% **	57% **	58% **	58% *	59% *	66% **	52% **
Not sure	3%	13% *	7% *	2% *	6% **	- **	6% **	7% *	13% *	-	24% **

Afghan War

US_nat Sample: 25th - 27th September 2018

YouGov [®]			y or former of U.S. mili	·		deploy mbat z	ed to a one	Future U.S.	militarily eng world v		round the
	Total	Yes, currently	Yes, formerly	No	Yes	No	Not sure	More engaged	About the same	Less engaged	Don't Know
		AK	AL	AM	AN	AO	AP	AQ	AR	AS	AT

Military_ScreenerQ1. Are you currently or

formerly a member of the U.S. military?

Unweighted base	1823	32	128	1050	57	95	8	158	376	549	-
Base	1823	43	137	1030	60	106	14	148	388	514	-
Yes, currently	6%	100%	-	-	18%	20%	73%	9%	5%	1%	-
		**			*	*	**	AS	AS		**
Yes, formerly	38%	-	100%	-	82%	80%	27%	15%	12%	12%	-
		**	AM		*	*	**				**
No	56%	-	-	100%	-	-	-	76%	83%	87%	-
		**		AL	*	*	**			AQ	**

CombatZoneQ2. Have you ever been

deployed to a combat zone?

Unweighted base	773	32	128	-	57	95	8	34	56	60	-
Base	793	43	137	-	60	106	14	36	67	66	-
Yes	37%	25%	35%	-	100%	-	-	57%	23%	33%	-
		**		**	AO*	*	**	**	*	*	**
No	60%	51%	62%	-	-	100%	-	38%	69%	59%	-
		**		**	*	AN*	**	**	*	*	**
Not sure	3%	24%	3%	-	-	-	100%	5%	7%	8%	-
		**		**	*	*	**	**	*	*	**

Afghan War

YouGov [®] What the world thinks		View on Am	erica's mili Afghani	itary involvem istan	ent in		sending U.S. hanistan in :	· ·		d expand t stan into F	
	Total	Unsuccesful	Neither	Successful	Don't Know	Mistake	Correct choice	Don't know	Yes	No	Don't Know
		AU	AV	AW	AX	AY	AZ	BA	BB	BC	BD
Military_ScreenerQ1. Are you currently or formerly a member of the U.S. military?											
Unweighted base	1823	459	366	256	-	485	377	348	86	774	350
Base	1823	428	366	249	-	476	361	373	91	746	374
Yes, currently	6%	3%	3%	5%	- **	2%	6% AY	3%	17% BC.BD*	3%	2%
Yes, formerly	38%	11%	15%	12%	- **	10%	17% AY.BA	8%	21% BC.BD*	11%	10%
No	56%	86%	82%	83%	-	88%	77%	89%	62%	86%	88%
					**	AZ		AZ	*	BB	BB
CombatZoneQ2. Have you ever been deployed to a combat zone?											
Unweighted base	773	54	58	40	-	49	80	31	23	97	40
Base	793	59	67	43	-	57	82	41	34	101	45
Yes	37%	42%	16%	47%	-	31%	41%	20%	51%	27%	34%
		AV*	*	**	**	*	*	**	**	*	*
No	60%	55% *	79% AU*	37% **	- **	69% *	49% *	65% **	33% **	70% *	55% *
Not sure	3%	2%	5%	15%	-	-	10%	15%	16%	4%	11%
		*	*	**	**	*	AY*	**	**	*	*

Afghan War

YouGov What the world thinks			negotiate with the war in Afghan				strategic nanistan		thorizes all U.S ved from Afgha	· ·
	Total	Agree	Disagree	Don't Know	Yes	No	Don't know	Support	Oppose	Don't Know
		BE	BF	BG	BH	BI	BJ	ВК	BL	BM
Military_ScreenerQ1. Are you currently or formerly a member of the U.S. military?										
Unweighted base	1823	401	475	334	169	678	363	698	237	275
Base	1823	409	442	359	177	644	390	685	228	297
Yes, currently	6%	5%	4%	1%	10%	3%	1%	4%	5%	1%
		BG	BG		BI.BJ			BM	BM	
Yes, formerly	38%	14%	12%	7%	11%	13%	9%	12%	15%	7%
		BG	BG					BM	BM	
No	56%	81%	84%	91%	79%	84%	89%	84%	80%	92%
				BE.BF			BH			BK.BL
CombatZoneQ2. Have you ever been deployed to a combat zone?										
Unweighted base	773	70	66	24	32	91	37	96	41	23
Base	793	77	73	31	37	101	42	110	46	24
Yes	37%	45%	24%	27%	59%	24%	32%	34%	32%	31%
		BF*	*	**	**	*	*	*	*	**
No	60%	50%	66%	64%	26%	71%	60%	59%	59%	61%
		*	*	**	**	*	*	*	*	**
Not sure	3%	5%	10%	10%	15%	5%	8%	7%	9%	9%
		*	*	**	**	*	*	*	*	**

YouGov [®] What the world thinks				Pew generation	ons			est war in an history			Age		
	Total	18-21	Millennials (22-37)	Generation X (38-53)	Boomers (54-72)	Silent (73- 90)	Chose correctly	Chose incorrectly	18-24	25-34	35-44	45-55	55+
		В	С	D	E	F	G	н	1	J	к	L	М
LongestwarQ3. If you had to guess, which of the following do you think is the longest war in American history?													
Unweighted base	1823	66	335	290	447	71	572	638	122	207	215	180	486
Base	1823	80	349	262	433	86	531	679	155	212	182	178	483
Vietnam War	18%	24%	13%	19%	22%	25%	-	34%	19%	14%	16%	20%	22%
		*			С	C*		G	*				J
Korean War	5%	8%	4%	4%	4%	7%	-	8%	5%	5%	4%	5%	5%
		*				*		G	*				
Iraq War	7%	5%	11%	8%	6%	5%	-	14%	8%	12%	7%	10%	5%
		*	E			*		G	*	М		М	
The war in Afghanistan	50%	35%	29%	46%	54%	53%	100%	-	30%	29%	45%	41%	56%
		*		С	B.C	C*	н		*		I.J	J	I.J.K.
Revolutionary War	4%	5%	5%	7%	4%	1%	-	9%	9%	3%	4%	9%	3%
		*				*		G	J.M*			J.M	
Civil war	7%	11%	16%	7%	4%	6%	-	16%	12%	17%	12%	8%	4%
		E*	D.E.F			*		G	M*	L.M	М		
World War I	2%	3%	4%	1%	2%	-	-	4%	2%	5%	1%	3%	1%
		*				*		G	*	М			
World War II	7%	9%	18%	7%	4%	4%	-	16%	16%	16%	11%	5%	4%
		*	D.E.F			*		G	L.M*	L.M	м		

US_nat Sample: 25th - 27th September 2018

YouGov [®] What the world thinks		G	ender		Census	region				Preside	ntial Vot	e 2016		
	Total	Male	Female	North- East	Mid- West	South	West	Hillary Clinton	Donald Trump	Gary Johnson	Jill Stein	Evan McMullin	Other	Did not vote
		Ν	0	Р	Q	R	S	Т	U	V	w	X	Y	Z

LongestwarQ3. If you had to guess, which of the following do you think is the

longest war in American history?

Unweighted base	1823	528	682	232	288	454	236	438	380	28	14	3	17	330
Base	1823	588	622	229	283	470	228	326	321	18	8	2	13	523
Vietnam War	18%	19%	19%	19%	21%	16%	22%	19%	20%	10% **	19% **	- **	16% **	19%
Korean War	5%	5%	4%	4%	4%	6%	5%	4%	6%	4% **	6% **	- **	7% **	5%
Iraq War	7%	7%	8%	6%	7%	9%	8%	9%	7%	6% **	- **	- **	5% **	8%
The war in Afghanistan	50%	50% O	38%	40%	48%	43%	43%	54% Z	50% Z	55% **	55% **	100% **	64% **	33%
Revolutionary War	4%	4%	6%	4%	4%	6%	5%	2%	4%	3% **	- **	- **	4% **	8% T.U
Civil war	7%	8%	9%	12%	8%	8%	7%	5%	7%	19% **	20% **	- **	- **	12% T
World War I	2%	1%	3%	4% Q	1%	3%	1%	2%	2%	- **	- **	- **	- **	3%
World War II	7%	6%	11% N	11%	7%	8%	9%	7%	6%	3% **	- **	- **	4% **	13% T.U

YouGov		i	Family's a	annual ind	come				Ideology		
What the world thinks	Total	Under \$40k	\$40k - \$80k	\$80k +	Prefer not to say	Very liberal	Liberal	Moderate	Conservative	Very conservative	Not sure
		AA	AB	AC	AD	AE	AF	AG	АН	AI	AJ
LongestwarQ3. If you had to guess, which of the following do you think is the longest war in American history?											
Unweighted base	1823	417	383	258	152	163	201	339	232	133	142
Base	1823	449	368	219	174	138	181	329	243	132	186
Vietnam War	18%	18%	21%	17%	19%	16%	22%	21%	19%	20%	14%
Korean War	5%	5%	4%	5%	7%	5%	5%	4%	4%	8%	4%
Iraq War	7%	7%	8%	8%	7%	6%	8%	8%	7%	9%	8%
The war in Afghanistan	50%	36%	48%	54%	44%	53%	49%	43%	51%	43%	23%
			AA	AA		AJ	AJ	AJ	AJ	AJ	
Revolutionary War	4%	6%	3%	3%	6%	3%	1%	6%	2%	6%	11%
								AF		AF	AE.AF.A H
Civil war	7%	11% AB	5%	9%	9%	6%	8%	7%	10%	7%	15% AE.AG
World War I	2%	3% AC	2%	0%	2%	2%	2%	3%	1%	1%	4%
World War II	7%	13%	8%	4%	8%	10%	5%	8%	5%	5%	20%
		AC									AE.AF.A G.AH.AI

YouGov What the world thinks

US_nat Sample: 25th - 27th September 2018

		ly or former of U.S. mili	· .		deploy ombat z	ed to a one	Future U.S.	militarily en world		round the
Total	Yes, currently	Yes, formerly	No	Yes	No	Not sure	More engaged	About the same	Less engaged	Don't Know
	AK	AL	AM	AN	AO	AP	AQ	AR	AS	AT

LongestwarQ3. If you had to guess, which of the following do you think is the longest war in American history?

Unusinkted hose	4000	32	4.00	4050	F7	05	0	450	070	540	
Unweighted base	1823		128	1050	57	95	8	158	376	549	-
Base	1823	43	137	1030	60	106	14	148	388	514	-
Vietnam War	18%	18%	25%	18%	23%	22%	35%	20%	24%	16%	-
		**			*	*	**		AS		**
Korean War	5%	12%	5%	4%	10%	6%	-	6%	4%	5%	-
		**			*	*	**				**
Iraq War	7%	3%	12%	7%	16%	7%	-	5%	9%	8%	-
		**			*	*	**				**
The war in Afghanistan	50%	21%	48%	44%	36%	48%	19%	39%	35%	57%	-
		**			*	*	**			AQ.AR	**
Revolutionary War	4%	11%	1%	5%	3%	4%	-	4%	5%	2%	-
		**			*	*	**		AS		**
Civil war	7%	20%	6%	9%	7%	10%	12%	15%	10%	6%	-
		**			*	*	**	AS	AS		**
World War I	2%	2%	1%	3%	1%	1%	-	1%	3%	2%	-
		**			*	*	**				**
World War II	7%	14%	3%	9%	4%	3%	34%	9%	10%	5%	-
		**		AL	*	*	**		AS		**

YouGov [®] What the world thinks		View on Am	erica's mil Afghani	itary involvem istan	ent in		sending U.S. hanistan in 2			ld expand f istan into F	
	Total	Unsuccesful	Neither	Successful	Don't Know	Mistake	Correct choice	Don't know	Yes	No	Don't Know
		AU	AV	AW	AX	AY	AZ	BA	BB	BC	BD
LongestwarQ3. If you had to guess, which of the following do you think is the longest war in American history?											
Unweighted base	1823	459	366	256	-	485	377	348	86	774	350
Base	1823	428	366	249	-	476	361	373	91	746	374
Vietnam War	18%	16%	20%	20%	-	20%	20%	16%	15%	19%	20%
					**				*		
Korean Wa	5%	4%	4%	7%	- **	3%	5%	6%	5% *	4%	6%
Iraq War	7%	8%	8%	6%	- **	9%	7%	7%	5% *	9%	7%
The war in Afghanistan	50%	56%	45%	39%	-	50%	45%	34%	40%	48%	36%
		AV.AW			**	BA	BA		*	BD	
Revolutionary War	4%	3%	2%	6%	-	2%	4%	9%	1%	4%	8%
				AV	**			AY.AZ	*		BB.BC
Civil war	7%	6%	12%	10%	-	7%	12%	9%	24%	7%	9%
			AU		**		AY		BC.BD*		
World War I	2%	2%	2%	3%	- **	2%	2%	2%	- *	3%	2%
World War II	7%	6%	7%	10%	-	6%	5%	16%	9%	7%	12%
					**			AY.AZ	*		BC

YouGov [®] What the world thinks			egotiate with t e war in Afgha			a clear s ve in Afgh			thorizes all U.S ved from Afgha	
	Total	Agree	Disagree	Don't Know	Yes	No	Don't know	Support	Oppose	Don't Know
		BE	BF	BG	BH	BI	BJ	BK	BL	BM
LongestwarQ3. If you had to guess, which of the following do you think is the longest war in American history?										
Unweighted base	1823	401	475	334	169	678	363	698	237	275
Base	1823	409	442	359	177	644	390	685	228	297
Vietnam War	18%	17%	21%	19%	22%	19%	17%	20%	21%	16%
Korean War	5%	3%	6%	5%	9% Bl	3%	5%	4%	6%	5%
Iraq War	7%	10%	7%	7%	7%	7%	10%	9%	7%	6%
The war in Afghanistan	50%	50%	45%	36%	35%	52%	34%	46%	45%	39%
		BG	BG			BH.BJ				
Revolutionary War	4%	3%	4%	8%	4%	3%	8%	3%	6%	8%
				BE			BI			BK
Civil war	7%	8%	9%	10%	12%	7%	11%	9%	8%	10%
World War I	2%	2%	2%	3%	2%	2%	3%	2%	2%	3%
World War II	7%	8%	6%	12%	9%	6%	13%	8%	4%	14%
				BF			BI			BK.BL

YouGov [®] What the world thinks				Pew generation	ons			est war in an history			Age		
	Total	18-21	Millennials (22-37)	Generation X (38-53)	Boomers (54-72)	Silent (73- 90)	Chose correctly	Chose incorrectly	18-24	25-34	35-44	45-55	55+
		В	С	D	E	F	G	н	I	J	к	L	М
EngagedQ4. Should the U.S. be more or less militarily engaged around the world, or stay about the same?													
Unweighted base	1823	66	335	290	447	71	572	638	122	207	215	180	486
Base	1823	80	349	262	433	86	531	679	155	212	182	178	483
Much more	5%	5% *	8% E	6% E	3%	3% *	5%	5%	6% *	8% M	9% M	5%	3%
Somewhat more	8%	12% C.D*	5%	3%	10% C.D	10% D*	6%	8%	8% *	4%	5%	3%	10% J.L
About the same	32%	35% *	32%	30%	33%	32% *	26%	37% G	30% *	36%	31%	33%	32%
Somewhat less	27%	22% *	20%	24%	29% C	29% *	33% H	19%	20% *	21%	23%	23%	30% J
Much less	18%	11% *	16%	21%	18%	21% *	23% H	14%	15% *	13%	20%	19%	19%
Don't know	9%	15%	20%	15%	8%	5%	8%	17%	22%	18%	12%	17%	7%
		*	E.F	E.F		*		G	K.M*	М		М	
Net: Total more	14%	17% *	13%	10%	13%	13% *	11%	13%	14% *	12%	14%	8%	13%
Net: Total less	45%	33%	35%	45%	47%	50%	55%	33%	35%	34%	44%	42%	48%
		*		С	С	C*	н		*				I.J

YouGov What the world thinks

US_nat Sample: 25th - 27th September 2018

	G	ender		Census	s region				Preside	ntial Vot	e 2016		
Total	Male	Female	North- East	Mid- West	South	West	Hillary Clinton	Donald Trump	Gary Johnson	Jill Stein	Evan McMullin	Other	Did not vote
	Ν	0	Ρ	Q	R	S	Т	U	V	W	X	Y	Z

EngagedQ4. Should the U.S. be more or less militarily engaged around the world, or stay about the same?

Unweighted base	1823	528	682	232	288	454	236	438	380	28	14	3	17	330
Base	1823	588	622	229	283	470	228	326	321	18	8	2	13	523
Much more	5%	5%	5%	5%	5%	6%	4%	2%	7%	-	-	-	-	6%
									т	**	**	**	**	т
Somewhat more	8%	7%	8%	3%	7%	8%	9%	7%	10%	4%	3%	-	16%	6%
						Р	Р		Z	**	**	**	**	
About the same	32%	33%	31%	33%	38%	29%	30%	27%	35%	24%	14%	-	26%	34%
					R				т	**	**	**	**	
Somewhat less	27%	26%	24%	28%	24%	24%	26%	30%	27%	30%	34%	65%	42%	19%
								Z	z	**	**	**	**	
Much less	18%	21%	15%	16%	18%	18%	18%	26%	14%	37%	39%	35%	11%	14%
		0						U.Z		**	**	**	**	
Don't know	9%	9%	17%	14%	8%	16%	13%	8%	6%	4%	9%	-	4%	21%
			Ν	Q		Q				**	**	**	**	T.U
Net: Total more	14%	12%	13%	9%	12%	13%	13%	9%	17%	4%	3%	-	16%	11%
									T.Z	**	**	**	**	
Net: Total less	45%	47%	39%	45%	42%	41%	44%	56%	42%	68%	74%	100%	53%	33%
		0						U.Z	z	**	**	**	**	

US_nat Sample: 25th - 27th September 2018

YouGov [®] What the world thinks		F	⁻ amily's a	annual ind	come				Ideology		
	Total	Under \$40k	\$40k - \$80k	\$80k +	Prefer not to say	Very liberal	Liberal	Moderate	Conservative	Very conservative	Not sure
		AA	AB	AC	AD	AE	AF	AG	AH	AI	AJ

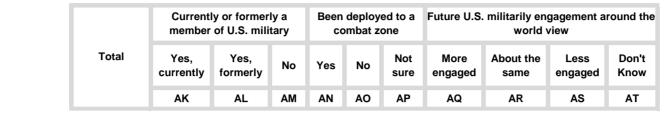
EngagedQ4. Should the U.S. be more or less militarily engaged around the world, or stay about the same?

											_
Unweighted base	1823	417	383	258	152	163	201	339	232	133	142
Base	1823	449	368	219	174	138	181	329	243	132	186
Much more	5%	6%	5%	4%	4%	4%	5%	5%	4%	11%	4%
										AE.AG.AH	
Somewhat more	8%	6%	8%	10%	5%	5%	4%	8%	7%	12%	7%
										AF	
About the same	32%	33%	35%	24%	34%	24%	39%	30%	38%	35%	26%
		AC	AC		AC		AE.AJ		AE.AJ		
Somewhat less	27%	24%	24%	32%	19%	29%	30%	29%	29%	15%	11%
				AA.AB.A D		AI.AJ	AI.AJ	AI.AJ	AI.AJ		
Much less	18%	14%	17%	23%	19%	28%	19%	18%	13%	20%	12%
				AA		AG.AH. AJ					
Don't know	9%	17%	10%	6%	19%	10%	4%	10%	10%	7%	39%
		AB.AC			AB.AC	AF		AF	AF		AE.AF.A G.AH.AI
Net: Total more	14%	12%	13%	14%	8%	9%	9%	13%	11%	22%	12%
										AE.AF.AG.AH.A J	
Net: Total less	45%	38%	42%	56%	39%	57%	49%	47%	41%	35%	23%
				AA.AB.A D		AH.AI.A J	AI.AJ	AI.AJ	AJ		

YouGov

What the world thinks

US_nat Sample: 25th - 27th September 2018



EngagedQ4. Should the U.S. be more or less militarily engaged around the world, or stay about the same?

Unweighted base	1823	32	128	1050	57	95	8	158	376	549	-
Base	1823	43	137	1030	60	106	14	148	388	514	-
Much more	5%	13%	4%	5%	13%	3%	-	42%	-	-	-
Machinore	570	**	470	570	AO*	*	**	AR.AS			**
0	00/		400/	00/							
Somewhat more	8%	17%	13%	6%	21%	10%	11%	58%	-	-	-
		**	AM		*	*	**	AR.AS			**
About the same	32%	45%	35%	31%	26%	44%	35%	-	100%	-	-
		**			*	*	**		AQ.AS		**
Somewhat less	27%	9%	27%	25%	20%	22%	35%	-	-	59%	-
		**			*	*	**			AQ.AR	**
Much less	18%	-	18%	18%	16%	14%	-	-	-	41%	-
		**			*	*	**			AQ.AR	**
Don't know	9%	17%	3%	14%	3%	7%	19%	-	-	-	-
		**		AL	*	*	**				**
Net: Total more	14%	30%	17%	11%	34%	13%	11%	100%	-	-	-
		**			AO*	*	**	AR.AS			**
Net: Total less	45%	9%	45%	44%	37%	37%	35%	-	-	100%	-
		**			*	*	**			AQ.AR	**

YouGov [®] What the world thinks		View on Ame	erica's mili Afghani	itary involvem istan	ent in		sending U.S. hanistan in 2			ld expand t istan into P	
	Total	Unsuccesful	Neither	Successful	Don't Know	Mistake	Correct choice	Don't know	Yes	No	Don't Know
		AU	AV	AW	AX	AY	AZ	BA	BB	BC	BD
EngagedQ4. Should the U.S. be more or less militarily engaged around the world, or stay about the same?		-									
Unweighted base	1823	459	366	256	-	485	377	348	86	774	350
Base	1823	428	366	249	-	476	361	373	91	746	374
Much more	5%	5%	3%	8%	-	4%	8%	4%	23%	4%	3%
				AV	**		AY.BA		BC.BD*		
Somewhat more	8%	4%	9%	12%	-	6%	10%	6%	18%	5%	8%
			AU	AU	**		AY		BC.BD*		
About the same	32%	20%	43%	47%	-	22%	45%	32%	40%	30%	34%
			AU	AU	**		AY.BA	AY	*		
Somewhat less	27%	34%	26%	18%	-	33%	20%	19%	14%	31%	15%
		AV.AW	AW		**	AZ.BA			*	BB.BD	
Much less	18%	33%	10%	8%	-	32%	10%	7%	4%	25%	6%
		AV.AW			**	AZ.BA			*	BB.BD	
Don't know	9%	3%	8%	5%	-	4%	6%	31%	1%	5%	33%
			AU		**			AY.AZ	*		BB.BC
Net: Total more	14%	10%	12%	21%	-	10%	18%	10%	41%	9%	11%
				AU.AV	**		AY.BA		BC.BD*		
Net: Total less	45%	67%	37%	27%	-	64%	30%	26%	19%	56%	22%
		AV.AW	AW		**	AZ.BA			*	BB.BD	

US_nat Sample: 25th - 27th September 2018

YouGov [®] What the world thinks			egotiate with t e war in Afgha			a clear s ve in Afgh			thorizes all U.S ved from Afgha	
	Total	Agree	Disagree	Don't Know	Yes	No	Don't know	Support	Oppose	Don't Know
		BE	BF	BG	BH	BI	BJ	ВК	BL	ВМ
EngagedQ4. Should the U.S. be more or less militarily engaged around the world, or stay about the same?		-								
Unweighted base	1823	401	475	334	169	678	363	698	237	275
Base	1823	409	442	359	177	644	390	685	228	297
Much more	5%	7%	5%	4%	11% BI.BJ	4%	5%	6%	5%	4%
Somewhat more	8%	9%	7%	5%	13% BI.BJ	6%	6%	6%	14% BK.BM	4%
About the same	32%	31%	35%	29%	47% BI.BJ	27%	34% Bl	30%	42% BK.BM	30%
Somewhat less	27%	28% BG	27% BG	18%	15%	31%	20%	31%	20%	14%
						BH.BJ		BL.BM		
Much less	18%	20% BG	20% BG	13%	10%	25% BH.BJ	8%	24% BL.BM	11%	9%
Don't know	9%	5%	6%	31%	4%	7%	28%	3%	8%	40%
				BE.BF			BH.BI		ВК	BK.BL
Net: Total more	14%	16%	12%	9%	24%	10%	10%	12%	19%	8%
		BG			BI.BJ				BK.BM	
Net: Total less	45%	48%	47%	31%	25%	56%	28%	55%	31%	23%
		BG	BG			BH.BJ		BL.BM		

YouGov What the world thinks				Pew generation	ons			est war in an history			Age		
	Total	18-21	Millennials (22-37)	Generation X (38-53)	Boomers (54-72)	Silent (73- 90)	Chose correctly	Chose incorrectly	18-24	25-34	35-44	45-55	55+
		В	С	D	Е	F	G	н	1	J	к	L	м
SuccessfulQ5. How successful or unsuccessful do you think America's military involvement in Afghanistan has been?													
Unweighted base	1823	66	335	290	447	71	572	638	122	207	215	180	486
Base	1823	80	349	262	433	86	531	679	155	212	182	178	483
Very unsuccessful	12%	7%	11%	13%	12%	11%	16%	8%	8%	10%	16%	9%	13%
		*				*	н		*				
Unsuccessful	25%	19%	20%	25%	26%	30%	29%	19%	23%	18%	21%	25%	27%
		*				*	н		*				J
Neither successful nor unsuccessful	31%	40%	25%	30%	32%	33%	31%	30%	29%	31%	26%	29%	33%
		C*				*			*				
Successful	19%	10%	19%	19%	19%	14%	16%	20%	12%	20%	19%	22%	17%
		*				*			*				
Very successful	3%	3%	4%	2%	2%	1%	2%	3%	2%	4%	2%	2%	2%
		*		100/		*			*			1.001	
Don't know	10%	21%	21%	12%	8%	11%	6%	20%	25%	18%	16%	12%	8%
		E*	D.E			*		G	L.M*	М	М		
Net: Total Unsuccessful	37%	26%	31%	38%	38%	41%	45%	28%	32%	28%	37%	35%	40%
		*				*	н		*				J
													J
Net: Total Successful	22%	13%	23%	20%	21%	16%	18%	23%	14%	24%	21%	24%	19%
		*				*			*				

YouGov [®] What the world thinks		Ge	ender		Census	s region				Presider	ntial Vot	te 2016		
	Total	Male	Female	North- East	Mid- West	South	West	Hillary Clinton	Donald Trump	Gary Johnson	Jill Stein	Evan McMullin	Other	Did not vote
		Ν	0	Р	Q	R	S	Т	U	V	W	X	Y	Z
SuccessfulQ5. How successful or unsuccessful do you think America's military involvement in Afghanistan has been?														
Unweighted base	1823	528	682	232	288	454	236	438	380	28	14	3	17	330
Base	1823	588	622	229	283	470	228	326	321	18	8	2	13	523
Very unsuccessful	12%	15%	9%	10%	13%	12%	12%	20%	6%	16%	14%	-	17%	10%
		ο						U.Z		**	**	**	**	
Unsuccessful	25%	24%	24%	25%	24%	20%	29%	34%	20%	32%	41%	32%	32%	19%
							R	U.Z		**	**	**	**	
Neither successful nor unsuccessful	31%	30%	31%	26%	34%	31%	27%	26%	36%	42%	27%	33%	34%	29%
									т	**	**	**	**	
Successful	19%	20%	17%	19%	16%	19%	18%	10%	30%	3%	9%	-	17%	17%
									T.Z	**	**	**	**	Т
Very successful	3%	3%	2%	3%	1%	3%	2%	2%	3%	-	-	35%	-	3%
								-		**	**	**	**	
Don't know	10%	10%	18%	17%	12%	14%	12%	7%	6%	7%	10%	-	-	24%
			Ν							**	**	**	**	T.U
Net: Total Unsuccessful	37%	38%	33%	35%	37%	32%	41%	55%	26%	48%	54%	32%	49%	28%
								U.Z		**	**	**	**	
Net: Total Successful	22%	22%	19%	22%	17%	22%	21%	12%	33%	3%	9%	35%	17%	19%
									T.Z	**	**	**	**	т

YouGov [®] What the world thinks		F	amily's a	annual ind	come				Ideology		
	Total	Under \$40k	\$40k - \$80k	\$80k +	Prefer not to say	Very liberal	Liberal	Moderate	Conservative	Very conservative	Not sure
		AA	AB	AC	AD	AE	AF	AG	AH	AI	AJ
SuccessfulQ5. How successful or unsuccessful do you think America's military involvement in Afghanistan has been?											
Unweighted base	1823	417	383	258	152	163	201	339	232	133	142
Base	1823	449	368	219	174	138	181	329	243	132	186
Very unsuccessful	12%	9%	13%	17%	11%	27%	15%	14%	4%	11%	5%
				AA		AF.AG.A H.AI.AJ	AH.AJ	AH.AJ		AH	
Unsuccessful	25%	21%	25%	29%	22%	34%	34%	27%	21%	13%	12%
				AA		AH.AI.A J	AH.AI.AJ	AI.AJ	AJ		
Neither successful nor unsuccessful	31%	32%	30%	26%	30%	17%	31%	33%	33%	35%	27%
							AE	AE	AE	AE	
Successful	19%	17%	20%	19%	14%	9%	10%	16%	31%	31%	12%
									AE.AF.AG.AJ	AE.AF.AG.AJ	
Very successful	3%	2%	3%	4%	2%	5%	2%	2%	3%	4%	1%
Don't know	10%	19%	9%	5%	21%	9%	8%	8%	9%	6%	44%
		AB.AC	AC		AB.AC						AE.AF.A G.AH.AI
Net: Total Unsuccessful	37%	29%	37%	46%	34%	60%	49%	41%	25%	24%	16%
			AA	AA.AD		AF.AG.A H.AI.AJ	AH.AI.AJ	AH.AI.AJ			
Net: Total Successful	22%	19%	23%	23%	16%	13%	12%	18%	34%	34%	13%
									AE.AF.AG.AJ	AE.AF.AG.AJ	

YouGov [®] What the world thinks			ly or former of U.S. mili			deploy ombat z		Future U.S.	militarily en world		round the
	Total	Yes, currently	Yes, formerly	No	Yes	No	Not sure	More engaged	About the same	Less engaged	Don't Know
		AK	AL	AM	AN	AO	AP	AQ	AR	AS	AT
SuccessfulQ5. How successful or unsuccessful do you think America's military involvement in Afghanistan has been?											
Unweighted base	1823	32	128	1050	57	95	8	158	376	549	-
Base	1823	43	137	1030	60	106	14	148	388	514	-
Very unsuccessful	12%	21%	9%	12%	21%	8%	-	15%	5%	19%	-
		**			AO*	*	**	AR		AR	**
Unsuccessful	25%	8%	25%	24%	21%	23%	9%	14%	17%	37%	-
		**			*	*	**			AQ.AR	**
Neither successful nor unsuccessful	31%	26%	41%	29%	18%	50%	26%	30%	40%	26%	-
		**	AM		*	AN*	**		AS		**
Successful	19%	27%	19%	18%	27%	14% *	46% **	27%	28%	11%	- **
N	00/	_	01/	00/				AS	AS	40/	
Very successful	3%	4% **	2%	2%	7% *	1% *	- **	8% AR.AS	3%	1%	- **
Don't know	10%	14%	3%	15%	6%	4%	19%	6%	7%	5%	-
		**		AL	*	*	**				**
Net: Total Unsuccessful	37%	29%	34%	36%	42%	31%	9%	29%	22%	56%	-
		**			*	*	**			AQ.AR	**
Net: Total Successful	22%	30%	22%	20%	34%	15%	46%	35%	30%	13%	-
		**			AO*	*	**	AS	AS		**

YouGov [®] What the world thinks		View on Ame	erica's mili Afghani	itary involvem stan	ent in		sending U.S. hanistan in 2			ld expand t istan into P	
	Total	Unsuccesful	Neither	Successful	Don't Know	Mistake	Correct choice	Don't know	Yes	No	Don't Know
		AU	AV	AW	AX	AY	AZ	BA	BB	BC	BD
SuccessfulQ5. How successful or unsuccessful do you think America's military involvement in Afghanistan has been?											
Unweighted base	1823	459	366	256	-	485	377	348	86	774	350
Base	1823	428	366	249	-	476	361	373	91	746	374
Very unsuccessful	12%	33%	-	-	-	22%	8%	3%	14%	16%	2%
		AV.AW			**	AZ.BA	BA		BD*	BD	
Unsuccessful	25%	67%	-	-	-	37%	15%	15%	10%	32%	11%
		AV.AW			**	AZ.BA			*	BB.BD	
Neither successful nor unsuccessful	31%	-	100% AU.AW	-	- **	27%	31%	34% AY	22% *	30%	33%
Successful	19%		-	88%	-	8%	38%	12%	45%	14%	20%
Very successful	3%	-	_	AU.AV 12%	-	2%	AY.BA 4%	1%	BC.BD* 8%	2%	BC 2%
Very Succession	576		_	AU.AV	**	270	AY.BA	170	BC.BD*	270	2 70
Don't know	10%	-	-	-	-	5%	4%	34%	0%	6%	33%
					**			AY.AZ	*		BB.BC
Net: Total Unsuccessful	37%	100%	-	-	-	59%	23%	18%	24%	48%	13%
		AV.AW			**	AZ.BA			BD*	BB.BD	
Net: Total Successful	22%	-	-	100%	-	10%	42%	13%	53%	16%	21%
				AU.AV	**		AY.BA		BC.BD*		

YouGov [®] What the world thinks			egotiate with th e war in Afghar		U.S. has objectiv	a clear s e in Afgh			thorizes all U.S ved from Afgha	
	Total	Agree	Disagree	Don't Know	Yes	No	Don't know	Support	Oppose	Don't Know
		BE	BF	BG	BH	BI	BJ	BK	BL	BM
SuccessfulQ5. How successful or unsuccessful do you think America's military involvement in Afghanistan has been?										
Unweighted base	1823	401	475	334	169	678	363	698	237	275
Base	1823	409	442	359	177	644	390	685	228	297
Very unsuccessful	12%	16%	12%	6%	10%	18%	3%	17%	7%	4%
		BG	BG		BJ	BJ		BL.BM		
Unsuccessful	25%	29%	26%	15%	10%	35%	11%	28%	22%	15%
		BG	BG			BH.BJ		BM		
Neither successful nor unsuccessful	31%	29%	30%	31%	22%	31%	33%	30%	35%	27%
						BH	BH			
Successful	19%	18%	22%	13%	45%	8%	22%	17%	23%	16%
			BG		BI.BJ		BI			
Very successful	3%	3%	3%	2%	8%	2%	1%	3%	4%	1%
Don't know	10%	5%	7%	32%	BI.BJ 5%	6%	31%	6%	BM 9%	37%
	1078	570	170	52 /0	578	078	5170	078	370	51 /0
				BE.BF			BH.BI			BK.BL
Net: Total Unsuccessful	37%	45%	38%	21%	21%	53%	14%	44%	30%	19%
		BG	BG			BH.BJ		BL.BM	BM	
Net: Total Successful	22%	21%	25%	15%	53%	10%	23%	20%	26%	17%
			BG		BI.BJ		BI		BM	

YouGov [°]				Pew generation	ons		•	st war in an history			Age		
	Total	18-21	Millennials (22-37)	Generation X (38-53)	Boomers (54-72)	Silent (73- 90)	Chose correctly	Chose incorrectly	18-24	25-34	35-44	45-55	55+
		В	С	D	E	F	G	н	1	J	к	L	м
MistakeCorrectQ6. Looking back, do you think it was a mistake or the correct choice to send U.S. troops to Afghanistan in 2001?													
Unweighted base	1823	66	335	290	447	71	572	638	122	207	215	180	486
Base	1823	80	349	262	433	86	531	679	155	212	182	178	483
Mistake	37%	41%	36%	37%	42%	42%	45%	35%	39%	37%	34%	39%	42%
		*				*	н		*				
Correct choice	38%	13%	26%	36%	34%	21%	31%	29%	15%	27%	37%	36%	31%
		*		B.C.F	B.C.F	*			*	Т	I	I	I
Don't know	25%	45%	38%	27%	24%	38%	24%	36%	46%	36%	29%	25%	27%

YouGov [®] What the world thinks		Ge	ender		Census	s region				Preside	ntial Vot	te 2016		
	Total	Male	Female	North- East	Mid- West	South	West	Hillary Clinton	Donald Trump	Gary Johnson	Jill Stein	Evan McMullin	Other	Did not vote
		N	0	Р	Q	R	S	т	U	v	w	X	Y	z
MistakeCorrectQ6. Looking back, do you think it was a mistake or the correct choice to send U.S. troops to Afghanistan in 2001?														
Unweighted base	1823	528	682	232	288	454	236	438	380	28	14	3	17	330
Base	1823	588	622	229	283	470	228	326	321	18	8	2	13	523
Mistake	37%	40%	38%	39%	36%	40%	43%	57%	28%	61%	68%	-	28%	35%
								U.Z		**	**	**	**	
Correct choice	38%	37%	23%	28%	32%	30%	28%	22%	46%	15%	9%	100%	44%	25%
		0							T.Z	**	**	**	**	
Don't know	25%	22%	39%	33%	31%	30%	29%	21%	27%	25%	23%	-	27%	40%

YouGov What the world thinks			Family's a	annual inc	come				Ideology		
	Total	Under \$40k	\$40k - \$80k	\$80k +	Prefer not to say	Very liberal	Liberal	Moderate	Conservative	Very conservative	Not sure
		AA	AB	AC	AD	AE	AF	AG	AH	AI	AJ
MistakeCorrectQ6. Looking back, do you think it was a mistake or the correct choice to send U.S. troops to Afghanistan in 2001?											
Unweighted base	1823	417	383	258	152	163	201	339	232	133	142
Base	1823	449	368	219	174	138	181	329	243	132	186
Mistake	37%	39%	39%	43%	36%	62%	54%	41%	31%	30%	24%
						AG.AH. AI.AJ	AG.AH.AI .AJ	AH.AJ			
Correct choice	38%	27%	34%	37%	20%	21%	23%	32%	43%	44%	13%
			AD	AA.AD			AJ	AE.AJ	AE.AF.AG.AJ	AE.AF.AG.AJ	
Don't know	25%	34%	27%	20%	44%	18%	24%	28%	26%	25%	64%
		AC			AB.AC			AE			AE.AF.A G.AH.AI

US_nat Sample: 25th - 27th September 2018

YouGov What the world thinks			ly or former of U.S. mili	· .		deploy ombat z		Future U.S.	militarily en world v		round the
	Total	Yes, currently	Yes, formerly	No	Yes	No	Not sure	More engaged	About the same	Less engaged	Don't Know
		AK	AL	AM	AN	AO	AP	AQ	AR	AS	AT

MistakeCorrectQ6. Looking back, do you think it was a mistake or the correct choice to send U.S. troops to Afghanistan in 2001?

					_						_
Unweighted base	1823	32	128	1050	57	95	8	158	376	549	-
Base	1823	43	137	1030	60	106	14	148	388	514	-
Mistake	37%	21%	35%	41%	30%	37%	-	31%	27%	60%	-
		**			*	*	**			AQ.AR	**
Correct choice	38%	50%	44%	27%	56%	38%	57%	44%	42%	21%	-
		**	AM		*	*	**	AS	AS		**
Don't know	25%	29%	21%	32%	14%	25%	43%	25%	31%	19%	-
		**		AL	*	*	**		AS		**

YouGov [°] What the world thinks		View on Ame	erica's mili Afghani	tary involvem stan	ent in		sending U.S. hanistan in 2			ld expand t istan into P	
	Total	Unsuccesful	Neither	Successful	Don't Know	Mistake	Correct choice	Don't know	Yes	No	Don't Know
		AU	AV	AW	AX	AY	AZ	BA	BB	BC	BD
MistakeCorrectQ6. Looking back, do you think it was a mistake or the correct choice to send U.S. troops to Afghanistan in 2001?											
Unweighted base	1823	459	366	256	-	485	377	348	86	774	350
Base	1823	428	366	249	-	476	361	373	91	746	374
Mistake	37%	65%	35%	19%	-	100%	-	-	19%	55%	13%
		AV.AW	AW		**	AZ.BA			*	BB.BD	
Correct choice	38%	19%	30%	61%	-	-	100%	-	70%	26%	29%
			AU	AU.AV	**		AY.BA		BC.BD*		
Don't know	25%	16%	35%	20%	-	•	-	100%	11%	20%	58%
			AU.AW		**			AY.AZ	*		BB.BC

YouGov [°] What the world thinks			egotiate with t e war in Afgha			a clear s e in Afgh	•		thorizes all U.S ved from Afgha	•
	Total	Agree	Disagree	Don't Know	Yes	No	Don't know	Support	Oppose	Don't Know
		BE	BF	BG	BH	BI	BJ	ВК	BL	BM
MistakeCorrectQ6. Looking back, do you think it was a mistake or the correct choice to send U.S. troops to Afghanistan in 2001?										
Unweighted base	1823	401	475	334	169	678	363	698	237	275
Base	1823	409	442	359	177	644	390	685	228	297
Mistake	37%	51%	38%	28%	22%	56%	20%	52%	27%	19%
		BF.BG	BG			BH.BJ		BL.BM		
Correct choice	38%	31%	39%	18%	56%	24%	27%	27%	50%	21%
		BG	BE.BG		BI.BJ				BK.BM	
Don't know	25%	19%	23%	54%	22%	20%	53%	21%	23%	61%

YouGov What the world thinks

US_nat Sample: 25th - 27th September 2018

Total			Pew generation	ons		-	st war in an history			Age		
Total	18-21	Millennials (22-37)	Generation X (38-53)	Boomers (54-72)	Silent (73- 90)	Chose correctly	Chose incorrectly	18-24	25-34	35-44	45-55	55+
	В	С	D	E	F	G	Н	1	J	к	L	М

Unweighted base	1823	66	335	290	447	71	572	638	122	207	215	180	486
Base	1823	80	349	262	433	86	531	679	155	212	182	178	483
Increase troops	10%	2% *	9%	6%	7%	4% *	7%	7%	7% *	9%	5%	9%	7%
Keep the troop level the same	21%	18% *	17%	18%	19%	24% *	15%	21% G	21% *	17%	18%	15%	20%
Decrease troops	24%	37% F*	26% F	27% F	27% F	14% *	27%	26%	26% *	27%	29%	29%	25%
Remove all troops	26%	13% *	18%	27% B.C	28% B.C	38% B.C*	29% H	21%	16% *	16%	24%	27% J	30% I.J
Don't know	19%	29%	30% D.E	22%	19%	21%	21%	25%	30% M*	30%	24%	20%	19%
			D.E						IVI."	М			

YouGov What the world thinks

US_nat Sample: 25th - 27th September 2018

	Ge	ender		Census	s region				Presider	ntial Vot	e 2016		
Total	Male	Female	North- East	Mid- West	South	West	Hillary Clinton	Donald Trump	Gary Johnson	Jill Stein	Evan McMullin	Other	Did not vote
	Ν	0	Ρ	Q	R	S	Т	U	v	w	X	Y	Z

Unweighted base	1823	528	682	232	288	454	236	438	380	28	14	3	17	330
Base	1823	588	622	229	283	470	228	326	321	18	8	2	13	523
Increase troops	10%	8%	6%	5%	9%	8%	4%	4%	12%	-	-	-	6%	6%
					S	S			T.Z	**	**	**	**	
Keep the troop level the same	21%	22%	15%	18%	18%	19%	18%	15%	27%	23%	9%	-	9%	15%
		0							T.Z	**	**	**	**	
Decrease troops	24%	24%	29%	27%	29%	24%	29%	31%	19%	37%	15%	32%	17%	28%
								U		**	**	**	**	U
Remove all troops	26%	25%	23%	24%	20%	27%	25%	35%	21%	30%	53%	68%	30%	19%
								U.Z		**	**	**	**	
Don't know	19%	20%	27%	25%	23%	22%	24%	14%	21%	10%	23%	-	38%	31%
			Ν						т	**	**	**	**	T.U

YouGov What the world thinks

US_nat Sample: 25th - 27th September 2018

	F	amily's a	annual ind	come				Ideology		
Total	Under \$40k	\$40k - \$80k	\$80k +	Prefer not to say	Very liberal	Liberal	Moderate	Conservative	Very conservative	Not sure
	AA	AB	AC	AD	AE	AF	AG	AH	AI	AJ

Unweighted base	1823	417	383	258	152	163	201	339	232	133	142
Base	1823	449	368	219	174	138	181	329	243	132	186
Increase troops	10%	7%	8%	8%	6%	3%	3%	5%	11%	18%	5%
									AE.AF.AG	AE.AF.AG.AJ	
Keep the troop level the same	21%	17%	22%	23%	11%	13%	19%	18%	26%	22%	9%
			AD	AD			AJ	AJ	AE.AJ	AJ	
Decrease troops	24%	28%	23%	33%	21%	34%	33%	31%	23%	15%	22%
				AB.AD		AH.AI.A J	AH.AI.AJ	AI			
Remove all troops	26%	22%	27%	23%	26%	36%	30%	28%	17%	25%	13%
						AH.AJ	AH.AJ	AH.AJ		AJ	
Don't know	19%	26%	21%	13%	36%	15%	14%	18%	24%	20%	51%
		AC	AC		AA.AB.AC				AF		AE.AF.A G.AH.AI

YouGov What the world thinks

US_nat Sample: 25th - 27th September 2018

		ly or former of U.S. mili	-		deploy ombat z		Future U.S.	militarily en world		round the
Total	Yes, currently	Yes, formerly	No	Yes	No	Not sure	More engaged	About the same	Less engaged	Don't Know
	AK	AL	AM	AN	AO	AP	AQ	AR	AS	AT

Unweighted base	1823	32	128	1050	57	95	8	158	376	549	-
Base	1823	43	137	1030	60	106	14	148	388	514	-
Increase troops	10%	21%	9%	6%	21%	7%	11%	30%	7%	3%	-
		**			AO*	*	**	AR.AS	AS		**
Keep the troop level the same	21%	33%	33%	16%	37%	30%	40%	25%	31%	11%	-
		**	AM		*	*	**	AS	AS		**
Decrease troops	24%	31%	16%	28%	14%	23%	15%	15%	26%	35%	-
		**		AL	*	*	**		AQ	AQ.AR	**
Remove all troops	26%	8%	28%	25%	21%	24%	26%	15%	14%	40%	-
		**			*	*	**			AQ.AR	**
Don't know	19%	8%	14%	25%	8%	16%	7%	15%	22%	11%	-
		**			*	*	**		4.0		**
				AL					AS		

YouGov What the world thinks

US_nat Sample: 25th - 27th September 2018

	View on Ame	erica's mili Afghani	itary involveme istan	ent in		sending U.S. hanistan in 2			ld expand t istan into P	
Total	Unsuccesful	Neither	Successful	Don't Know	Mistake	Correct choice	Don't know	Yes	No	Don't Know
	AU	AV	AW	AX	AY	AZ	BA	BB	BC	BD

Unweighted base	1823	459	366	256	-	485	377	348	86	774	350
Base	1823	428	366	249	-	476	361	373	91	746	374
Increase troops	10%	4%	8%	17%	-	4%	16%	3%	41%	4%	4%
			AU	AU.AV	**		AY.BA		BC.BD*		
Keep the troop level the same	21%	14%	22%	29%	-	12%	31%	14%	40%	16%	18%
			AU	AU	**		AY.BA		BC.BD*		
Decrease troops	24%	30%	33%	23%	-	33%	23%	23%	9%	33%	18%
			AW		**	AZ.BA			*	BB.BD	
Remove all troops	26%	43%	16%	14%	-	43%	14%	11%	5%	36%	6%
		AV.AW			**	AZ.BA			*	BB.BD	
Don't know	19%	10%	21%	17%	-	9%	17%	49%	5%	11%	53%
			AU	AU	**		AY	AY.AZ	*		BB.BC

YouGov What the world thinks

US_nat Sample: 25th - 27th September 2018

Total	U.S. should n end th	U.S. has a clear strategic objective in Afghanistan			President authorizes all U.S. troops to be removed from Afghanistan				
	Agree	Disagree	Don't Know	Yes	No	Don't know	Support	Oppose	Don't Know
	BE	BF	BG	BH	BI	BJ	ВК	BL	BM

Unweighted base	1823	401	475	334	169	678	363	698	237	275
Base	1823	409	442	359	177	644	390	685	228	297
Increase troops	10%	8%	9%	4%	22%	5%	4%	6%	14%	4%
		BG	BG		BI.BJ				BK.BM	
Keep the troop level the same	21%	22%	21%	11%	34%	15%	18%	15%	34%	14%
		BG	BG		BI.BJ				BK.BM	
Decrease troops	24%	32%	28%	19%	20%	33%	20%	30%	32%	15%
		BG	BG			BH.BJ		BM	BM	
Remove all troops	26%	27%	29%	16%	11%	36%	12%	39%	6%	6%
		BG	BG			BH.BJ		BL.BM		
Don't know	19%	12%	13%	49%	13%	13%	46%	10%	14%	61%
				BE.BF			BH.BI			BK.BL

YouGov What the world thinks

US_nat Sample: 25th - 27th September 2018

			Pew generation	ons		•	st war in an history			Age		
Total	18-21	Millennials (22-37)	Generation X (38-53)	Boomers (54-72)	Silent (73- 90)	Chose correctly	Chose incorrectly	18-24	25-34	35-44	45-55	55+
	В	С	D	E	F	G	Н	1	J	К	L	М

Unweighted base	1823	66	335	290	447	71	572	638	122	207	215	180	486
Base	1823	80	349	262	433	86	531	679	155	212	182	178	483
Increase troops	7%	3%	8%	5%	3%	1%	4%	5%	5%	9%	5%	4%	3%
		*	E			*			*	М			
Keep the troop level the same	11%	8%	10%	13%	11%	8%	7%	13%	7%	11%	15%	12%	10%
		*				*		G	*				
Decrease troops	22%	31%	27%	23%	23%	16%	24%	24%	34%	24%	25%	19%	22%
		*				*			L.M*				
Remove all troops	42%	29%	28%	39%	47%	54%	50%	31%	26%	29%	34%	45%	49%
		*		С	B.C	B.C.D*	н		*			I.J	I.J.K
Don't know	18%	29%	27%	20%	15%	21%	15%	26%	28%	27%	22%	20%	16%
		E*	E			*		G	M*	М			

YouGov What the world thinks

US_nat Sample: 25th - 27th September 2018

		Ge	ender		Census	s region				Presider	ntial Vot	e 2016		
т	otal	Male	Female	North- East	Mid- West	South	West	Hillary Clinton	Donald Trump	Gary Johnson	Jill Stein	Evan McMullin	Other	Did not vote
		Ν	0	Ρ	Q	R	S	т	U	V	W	X	Y	Z

Unweighted base	1823	528	682	232	288	454	236	438	380	28	14	3	17	330
Base	1823	588	622	229	283	470	228	326	321	18	8	2	13	523
Increase troops	7%	5%	4%	5%	5%	5%	4%	3%	7%	-	-	-	6%	4%
									Т	**	**	**	**	
Keep the troop level the same	11%	13%	8%	9%	9%	12%	12%	8%	12%	6%	-	-	9%	12%
		0								**	**	**	**	
Decrease troops	22%	25%	23%	25%	27%	23%	23%	25%	24%	37%	9%	-	12%	24%
										**	**	**	**	
Remove all troops	42%	39%	40%	39%	38%	40%	41%	52%	36%	47%	78%	100%	40%	33%
								U.Z		**	**	**	**	
Don't know	18%	17%	25%	23%	22%	20%	20%	12%	21%	10%	13%	-	33%	27%
			Ν						т	**	**	**	**	Т

YouGov What the world thinks

US_nat Sample: 25th - 27th September 2018

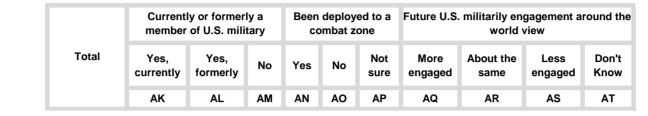
	F	amily's a	annual ind	come				Ideology		
Total	Under \$40k	\$40k - \$80k	\$80k +	Prefer not to say	Very liberal	Liberal	Moderate	Conservative	Very conservative	Not sure
	AA	AB	AC	AD	AE	AF	AG	AH	AI	AJ

Unweighted base	1823	417	383	258	152	163	201	339	232	133	142
Base	1823	449	368	219	174	138	181	329	243	132	186
Increase troops	7%	4%	4%	7%	4%	2%	3%	5%	5%	8%	5%
										AE	
Keep the troop level the same	11%	10%	16%	10%	3%	8%	10%	10%	14%	17%	5%
		AD	AD	AD					AJ	AE.AJ	
Decrease troops	22%	22%	24%	32%	20%	17%	28%	28%	29%	23%	13%
				AA.AB.A D			AE.AJ	AE.AJ	AE.AJ		
Remove all troops	42%	40%	39%	40%	39%	58%	49%	43%	30%	34%	26%
						AG.AH. AI.AJ	AH.AI.AJ	AH.AJ			
Don't know	18%	24%	18%	11%	33%	14%	11%	14%	22%	17%	50%
		AC	AC		AA.AB.AC				AF.AG		AE.AF.A G.AH.AI

YouGov

What the world thinks

US_nat Sample: 25th - 27th September 2018



Unweighted base	1823	32	128	1050	57	95	8	158	376	549	-
Base	1823	43	137	1030	60	106	14	148	388	514	-
Increase troops	7%	23%	5%	4%	17%	5%	11%	22%	3%	2%	-
		**			AO*	*	**	AR.AS			**
Keep the troop level the same	11%	33%	13%	10%	22%	10%	59%	25%	19%	3%	-
		**			*	*	**	AS	AS		**
Decrease troops	22%	18%	26%	24%	21%	27%	15%	20%	29%	27%	-
		**			*	*	**				**
Remove all troops	42%	16%	41%	40%	32%	42%	-	21%	29%	60%	-
		**			*	*	**			AQ.AR	**
Don't know	18%	10%	14%	22%	9%	15%	15%	12%	20%	9%	-
		**			*	*	**		AQ.AS		**

YouGov What the world thinks

US_nat Sample: 25th - 27th September 2018

	View on Ame	erica's mili Afghani	itary involvem istan	ent in		sending U.S. hanistan in 2			ld expand t istan into P	
Total	Unsuccesful	Neither	Successful	Don't Know	Mistake	Correct choice	Don't know	Yes	No	Don't Know
	AU	AV	AW	AX	AY	AZ	BA	BB	BC	BD

Unweighted base	1823	459	366	256	-	485	377	348	86	774	350
Base	1823	428	366	249	-	476	361	373	91	746	374
Increase troops	7%	4%	4%	10%	-	4%	9%	2%	30%	3%	3%
				AU.AV	**		AY.BA		BC.BD*		
Keep the troop level the same	11%	6%	13%	20%	-	4%	22%	8%	31%	8%	11%
			AU	AU.AV	**		AY.BA		BC.BD*		
Decrease troops	22%	22%	29%	30%	-	24%	27%	21%	24%	27%	18%
			AU	AU	**				*	BD	
Remove all troops	42%	60%	35%	26%	-	63%	25%	23%	12%	55%	15%
		AV.AW			**	AZ.BA			*	BB.BD	
Don't know	18%	8%	19%	13%	-	5%	16%	47%	3%	7%	53%
			AU		**		AY	AY.AZ	*		BB.BC

YouGov What the world thinks

US_nat Sample: 25th - 27th September 2018

		egotiate with th e war in Afghan				strategic nanistan		thorizes all U.S ved from Afgha	•
Total	Agree	Disagree	Don't Know	Yes	No	Don't know	Support	Oppose	Don't Know
	BE	BF	BG	вн	BI	BJ	BK	BL	BM

Unweighted base	1823	401	475	334	169	678	363	698	237	275
Base	1823	409	442	359	177	644	390	685	228	297
Increase troops	7%	6%	5%	2%	15%	3%	3%	5%	8%	2%
		BG	BG		BI.BJ			BM	BM	
Keep the troop level the same	11%	13%	11%	8%	24%	8%	9%	7%	22%	11%
		BG			BI.BJ				BK.BM	BK
Decrease troops	22%	28%	26%	16%	25%	25%	21%	23%	35%	17%
		BG	BG						BK.BM	
Remove all troops	42%	44%	45%	28%	24%	54%	22%	58%	19%	13%
		BG	BG			BH.BJ		BL.BM		
Don't know	18%	8%	13%	46%	12%	9%	46%	7%	16%	57%
			BE	BE.BF			BH.BI		ВК	BK.BL

YouGov°				Pew generation	ons			est war in an history			Age		
	Total	18-21	Millennials (22-37)	Generation X (38-53)	Boomers (54-72)	Silent (73- 90)	Chose correctly	Chose incorrectly	18-24	25-34	35-44	45-55	55+
		В	С	D	E	F	G	н	I	J	к	L	м
PakistanQ10. Do you think the U.S should expand the war in Afghanistan into Pakistan?													
Unweighted base	1823	66	335	290	447	71	572	638	122	207	215	180	486
Base	1823	80	349	262	433	86	531	679	155	212	182	178	483
Yes	10%	3%	11%	9%	5%	7%	7%	8%	6%	10%	11%	9%	5%
		*	E			*			*	М	М		
No	64%	66%	56%	64%	63%	64%	68%	57%	61%	56%	60%	64%	64%
		*				*	н		*				
DK	26%	32%	33%	27%	32%	29%	26%	35%	33%	34%	29%	27%	31%
		*				*		G	*				
PakistanQ11. Should the U.S. increase or decrease financial support for Pakistan?													
Unweighted base	1823	66	335	290	447	71	572	638	122	207	215	180	486
Base	1823	80	349	262	433	86	531	679	155	212	182	178	483
Increase financial support	5%	3%	6%	6%	2%	-	3%	5%	9%	4%	4%	6%	2%
		*	E.F	E		*			M*			М	
Keep it the same	16%	21% *	19%	18%	16%	13% *	19%	16%	16% *	24% L.M	19%	13%	16%
Decrease financial support	53%	33%	32%	49%	56%	64%	50%	44%	30%	31%	43%	54%	57%
	0070	*	0270				0070	11,0	*	0170			
				B.C	B.C	B.C.D*					I.J	I.J.K	I.J.K
Don't know	25%	43%	43%	28%	26%	23%	29%	35%	45%	41%	34%	27%	25%
		D.E.F*	D.E.F			*		G	L.M*	L.M	М		

YouGov What the world thinks		G	ender		Census	s region				Preside	ntial Vot	te 2016		
	Total	Male	Female	North- East	Mid- West	South	West	Hillary Clinton	Donald Trump	Gary Johnson	Jill Stein	Evan McMullin	Other	Did not vote
		Ν	ο	Р	Q	R	S	т	U	v	w	x	Y	Z
PakistanQ10. Do you think the U.S should expand the war in Afghanistan into Pakistan?														
Unweighted base	1823	528	682	232	288	454	236	438	380	28	14	3	17	330
Base	1823	588	622	229	283	470	228	326	321	18	8	2	13	523
Yes	10%	11%	5%	6%	8%	8%	7%	4%	11%	18%	-	-	6%	8%
		0							т	**	**	**	**	
No	64%	66%	57%	67%	62%	58%	64%	77%	57%	65%	86%	100%	53%	55%
		0		R				U.Z		**	**	**	**	
DK	26%	23%	38%	26%	30%	34%	30%	19%	33%	17%	14%	-	41%	38%
			Ν						т	**	**	**	**	т
PakistanQ11. Should the U.S. increase or decrease financial support for Pakistan?														

Unweighted base	1823	528	682	232	288	454	236	438	380	28	14	3	17	330
Base	1823	588	622	229	283	470	228	326	321	18	8	2	13	523
Increase financial support	5%	5%	3%	3%	6%	4%	5%	5%	3%	-	-	-	-	5%
										**	**	**	**	
Keep it the same	16%	21%	14%	17%	19%	16%	17%	23%	12%	29%	-	32%	13%	17%
		0						U		**	**	**	**	U
Decrease financial support	53%	51%	42%	44%	47%	48%	46%	43%	67%	53%	61%	68%	46%	35%
		0						z	T.Z	**	**	**	**	
Don't know	25%	23%	41%	36%	28%	32%	33%	29%	18%	18%	39%	-	41%	43%
			Ν					U		**	**	**	**	T.U

YouGov		F	amily's a	annual ine	come				Ideology		
What the world thinks	Total	Under \$40k	\$40k - \$80k	\$80k +	Prefer not to say	Very liberal	Liberal	Moderate	Conservative	Very conservative	Not sure
		AA	AB	AC	AD	AE	AF	AG	АН	AI	AJ
PakistanQ10. Do you think the U.S should expand the war in Afghanistan into Pakistan?											
Unweighted base	1823	417	383	258	152	163	201	339	232	133	142
Base	1823	449	368	219	174	138	181	329	243	132	186
Yes	10%	6%	9%	11%	5%	5%	4%	7%	14%	11%	4%
				AA					AE.AF.AG.AJ	AF.AJ	
No	64%	59%	64%	69%	56%	78%	81%	66%	56%	60%	32%
				AA.AD		AG.AH. AI.AJ	AG.AH.AI .AJ	AH.AJ	AJ	AJ	
DK	26%	36%	28%	20%	39%	17%	15%	28%	30%	29%	65%
		AB.AC	AC		AB.AC			AE.AF	AE.AF	AE.AF	AE.AF.A G.AH.AI
PakistanQ11. Should the U.S. increase or decrease financial support for Pakistan?											
Unweighted base	1823	417	383	258	152	163	201	339	232	133	142
Base	1823	449	368	219	174	138	181	329	243	132	186
Increase financial support	5%	5%	2%	6%	4%	8%	7%	3%	3%	3%	2%
				AB		AJ	AJ				
Keep it the same	16%	17%	20%	21%	10%	23%	24%	20%	18%	9%	7%
			AD	AD		AI.AJ	AI.AJ	AI.AJ	AI.AJ		
Decrease financial support	53%	44%	52%	50%	37%	36%	34%	52%	56%	69%	28%
			AD	AD				AE.AF.AJ	AE.AF.AJ	AE.AF.AG.AH.A J	
Don't know	25%	34%	26%	24%	49%	34%	34%	25%	23%	19%	63%
		AB.AC			AA.AB.AC	AH.AI	AG.AH.AI				AE.AF.A G.AH.AI

US_nat Sample: 25th - 27th September 2018

YouGov [®] What the world thinks			ly or former of U.S. mili	•		deploy ombat z		Future U.S.	militarily en world		round the
	Total	Yes, currently	Yes, formerly	No	Yes	No	Not sure	More engaged	About the same	Less engaged	Don't Know
		AK	AL	AM	AN	AO	AP	AQ	AR	AS	AT

PakistanQ10. Do you think the U.S should expand the war in Afghanistan into

. Pakistan?

Unweighted base	1823	32	128	1050	57	95	8	158	376	549	-
Base	1823	43	137	1030	60	106	14	148	388	514	-
Yes	10%	35%	14%	6%	29%	11%	39%	25%	9%	3%	-
		**	AM		AO*	*	**	AR.AS	AS		**
No	64%	47%	59%	63%	45%	66%	27%	47%	58%	81%	-
		**			*	AN*	**			AQ.AR	**
DK	26%	18%	27%	32%	26%	23%	34%	28%	33%	16%	-
		**			*	*	**	AS	AS		**

PakistanQ11. Should the U.S. increase or

decrease financial support for Pakistan?

Unweighted base	1823	32	128	1050	57	95	8	158	376	549	-
Base	1823	43	137	1030	60	106	14	148	388	514	-
Increase financial support	5%	21%	6%	3%	16%	5%	19%	14%	3%	4%	-
		**			AO*	*	**	AR.AS			**
Keep it the same	16%	42%	17%	16%	13%	28%	28%	16%	24%	16%	-
		**			*	*	**		AS		**
Decrease financial support	53%	22%	59%	46%	65%	45%	27%	47%	45%	57%	-
		**	AM		AO*	*	**			AQ.AR	**
Don't know	25%	15%	18%	35%	6%	22%	26%	23%	29%	23%	-
		**		AL	*	AN*	**				**

US_nat Sample: 25th - 27th September 2018

YouGov What the world thinks		View on Ame	erica's mili Afghani	itary involvem istan	ent in		sending U.S. hanistan in 2			ld expand t istan into P	
	Total	Unsuccesful	Neither	Successful	Don't Know	Mistake	Correct choice	Don't know	Yes	No	Don't Know
		AU	AV	AW	AX	AY	AZ	BA	BB	BC	BD
PakistanQ10. Do you think the U.S should expand the war in Afghanistan into Pakistan?											
Unweighted base	1823	459	366	256	-	485	377	348	86	774	350
Base	1823	428	366	249	-	476	361	373	91	746	374
Yes	10%	5%	6%	19%	-	4%	18%	3%	100%	-	-
				AU.AV	**		AY.BA		BC.BD*		
No	64%	84%	61%	49%	-	86%	53%	39%	-	100%	-
		AV.AW	AW		**	AZ.BA	BA		*	BB.BD	
DK	26%	11%	33%	32%	-	11%	30%	58%	-	-	100%
			AU	AU	**		AY	AY.AZ	*		BB.BC

PakistanQ11. Should the U.S. increase or

decrease financial support for Pakistan?

Unweighted base	1823	459	366	256	-	485	377	348	86	774	350
Base	1823	428	366	249	-	476	361	373	91	746	374
Increase financial support	5%	6%	3%	4%	-	4%	7%	2%	12%	5%	1%
		AV			**		BA		BC.BD*	BD	
Keep it the same	16%	15%	24%	20%	-	16%	23%	13%	32%	21%	7%
			AU		**		AY.BA		BC.BD*	BD	
Decrease financial support	53%	59%	43%	52%	-	56%	51%	29%	49%	54%	30%
		AV		AV	**	BA	BA		BD*	BD	
Don't know	25%	20%	31%	23%	-	23%	19%	56%	7%	20%	62%
			AU		**			AY.AZ	*	BB	BB.BC

YouGov [®] What the world thinks			egotiate with t e war in Afgha			s a clear s ve in Afgh			thorizes all U.S ved from Afgha	
	Total	Agree	Disagree	Don't Know	Yes	No	Don't know	Support	Oppose	Don't Know
		BE	BF	BG	BH	BI	BJ	BK	BL	ВМ
PakistanQ10. Do you think the U.S should expand the war in Afghanistan into Pakistan?										
Unweighted base	1823	401	475	334	169	678	363	698	237	275
Base	1823	409	442	359	177	644	390	685	228	297
Yes	10%	9%	9%	3%	22%	6%	3%	7%	14%	4%
		BG	BG		BI.BJ				BK.BM	
No	64%	76%	65%	40%	50%	78%	40%	77%	57%	29%
		BF.BG	BG			BH.BJ		BL.BM	BM	
DK	26%	14%	26%	56%	28%	16%	57%	16%	29%	67%
			BE	BE.BF	BI		BH.BI		BK	BK.BL
PakistanQ11. Should the U.S. increase or decrease financial support for Pakistan?										
Unweighted base	1823	401	475	334	169	678	363	698	237	275
Base	1823	409	442	359	177	644	390	685	228	297
Increase financial support	5%	7%	4%	1%	9%	4%	2%	5%	5%	1%
		BG	BG		BI.BJ			BM	BM	
Keep it the same	16%	25%	16%	11%	21%	19%	12%	18%	27%	9%
		BF.BG			BJ	BJ		BM	BK.BM	
Decrease financial support	53%	47%	62%	25%	50%	53%	33%	57%	43%	25%
		BG	BE.BG		BJ	BJ		BL.BM	BM	
Don't know	25%	21%	17%	63%	20%	23%	52%	20%	25%	65%
				BE.BF			BH.BI			BK.BL

YouGov What the world thinks

US_nat Sample: 25th - 27th September 2018

			Pew generation	ons		•	st war in an history			Age		
Total	18-21	Millennials (22-37)	Generation X (38-53)	Boomers (54-72)	Silent (73- 90)	Chose correctly	Chose incorrectly	18-24	25-34	35-44	45-55	55+
	В	С	D	E	F	G	н	I	J	к	L	М

DemocracyQ12. Do you think the U.S. military should be responsible for ensuring that Afghanistan has a liberal democratic government, one that protects things like fair and open elections for all citizens, equal rights for women, and equal access to education for all?

Unweighted base	1823	66	335	290	447	71	572	638	122	207	215	180	486
Base	1823	80	349	262	433	86	531	679	155	212	182	178	483
Yes	25%	37%	28%	26%	20%	27%	23%	27%	29%	29%	29%	23%	22%
		E*	E			*			*				
No	50%	30%	33%	42%	56%	46%	54%	36%	32%	32%	39%	44%	55%
		*		С	B.C.D	*	н		*			J	I.J.K.L
Not sure	26%	33%	39%	32%	24%	27%	23%	37%	39%	39%	32%	33%	24%
		*	_	_		*		0	N 4+				
			E	E		*		G	M*	М	М	М	

Unweighted base	1823	66	335	290	447	71	572	638	122	207	215	180	486
Base	1823	80	349	262	433	86	531	679	155	212	182	178	483
Yes, it does pose a threat	39%	25%	27%	37%	40%	36%	36%	33%	20%	29%	32%	43%	39%
		*		С	B.C	*			*			I.J.K	I.J
No, it doesn't pose a threat	30%	27%	32%	22%	28%	20%	31%	25%	34%	29%	26%	22%	28%
		*	D			*	н		L*				
Don't know	31%	48%	41%	41%	32%	44%	33%	42%	46%	42%	42%	36%	34%
		-	_	_		*							
		E*	E	E		*		G	M*		М		

YouGov What the world thinks

US_nat Sample: 25th - 27th September 2018

	G	ender		Census	s region				Presider	ntial Vot	e 2016		
Total	Male	Female	North- East	Mid- West	South	West	Hillary Clinton	Donald Trump	Gary Johnson	Jill Stein	Evan McMullin	Other	Did not vote
	Ν	0	Ρ	Q	R	S	т	U	v	w	X	Y	Z

DemocracyQ12. Do you think the U.S. military should be responsible for ensuring that Afghanistan has a liberal democratic government, one that protects things like fair and open elections for all citizens, equal rights for women, and equal access to education for all?

Unweighted base	1823	528	682	232	288	454	236	438	380	28	14	3	17	330
Base	1823	588	622	229	283	470	228	326	321	18	8	2	13	523
Yes	25%	32%	19%	21%	28%	27%	22%	26%	21%	29%	12%	-	10%	28%
		0								**	**	**	**	
No	50%	44%	44%	45%	45%	40%	50%	48%	55%	46%	61%	100%	59%	33%
							R	Z	Z	**	**	**	**	
Not sure	26%	25%	37%	35%	27%	33%	28%	25%	24%	25%	28%	-	31%	39%
			N							**	**	**	**	T.U

Unweighted base	1823	528	682	232	288	454	236	438	380	28	14	3	17	330
Base	1823	588	622	229	283	470	228	326	321	18	8	2	13	523
Yes, it does pose a threat	39%	39%	30%	32%	37%	35%	31%	33%	48%	25%	15%	-	22%	27%
		0							T.Z	**	**	**	**	
No, it doesn't pose a threat	30%	32%	24%	30%	27%	25%	30%	35%	22%	53%	50%	100%	51%	24%
		0						U.Z		**	**	**	**	
Don't know	31%	29%	47%	39%	35%	39%	39%	32%	30%	22%	34%	-	27%	48%
			N							**	**	**	**	T.U

YouGov What the world thinks

US_nat Sample: 25th - 27th September 2018

	F	Family's a	annual inc	ome				Ideology		
Total	Under \$40k	\$40k - \$80k	\$80k +	Prefer not to say	Very liberal	Liberal	Moderate	Conservative	Very conservative	Not sure
	AA	AB	AC	AD	AE	AF	AG	AH	AI	AJ

DemocracyQ12. Do you think the U.S. military should be responsible for ensuring that Afghanistan has a liberal democratic government, one that protects things like fair and open elections for all citizens, equal rights for women, and equal access to education for all?

Unweighted base	1823	417	383	258	152	163	201	339	232	133	142
Base	1823	449	368	219	174	138	181	329	243	132	186
Yes	25%	27%	26%	26%	19%	33%	27%	28%	23%	28%	15%
						AH.AJ	AJ	AJ		AJ	
No	50%	39%	50%	47%	39%	42%	46%	45%	53%	52%	22%
			AA.AD			AJ	AJ	AJ	AJ	AJ	
Not sure	26%	35%	23%	27%	42%	25%	27%	27%	24%	21%	62%
		AB			AB.AC						AE.AF.A G.AH.AI

Unweighted base	1823	417	383	258	152	163	201	339	232	133	142
Base	1823	449	368	219	174	138	181	329	243	132	186
Yes, it does pose a threat	39%	34%	38%	34%	24%	31%	25%	35%	41%	52%	23%
		AD	AD					AF.AJ	AF.AJ	AE.AF.AG.AJ	
No, it doesn't pose a threat	30%	25%	30%	34%	21%	38%	39%	29%	27%	18%	13%
				AA.AD		AH.AI.A J	AH.AI.AJ	AI.AJ	AJ		
Don't know	31%	41%	32%	32%	54%	31%	37%	36%	31%	30%	64%
		AB.AC			AA.AB.AC						AE.AF.A G.AH.AI

YouGov What the world thinks

US_nat Sample: 25th - 27th September 2018

		ly or former of U.S. mili	· .		deploy mbat z		Future U.S.	militarily en world		round the
Total	Yes, currently	Yes, formerly	No	Yes	No	Not sure	More engaged	About the same	Less engaged	Don't Know
	AK	AL	AM	AN	AO	AP	AQ	AR	AS	AT

DemocracyQ12. Do you think the U.S. military should be responsible for ensuring that Afghanistan has a liberal democratic government, one that protects things like fair and open elections for all citizens, equal rights for women, and equal access to education for all?

Unweighted base	1823	32	128	1050	57	95	8	158	376	549	-
Base	1823	43	137	1030	60	106	14	148	388	514	-
Yes	25%	55%	29%	23%	36%	36%	28%	49%	33%	17%	-
		**			*	*	**	AR.AS	AS		**
No	50%	29%	48%	44%	49%	41%	37%	39%	36%	59%	-
		**			*	*	**			AQ.AR	**
Not sure	26%	16%	23%	33%	15%	23%	35%	12%	31%	24%	-
		**			*	*	**				**
		**					~*		AQ.AS	AQ	**

Unweighted base	1823	32	128	1050	57	95	8	158	376	549	-
Base	1823	43	137	1030	60	106	14	148	388	514	-
Yes, it does pose a threat	39%	40%	46%	32%	60%	41%	11%	60%	41%	28%	-
		**	AM		AO*	*	**	AR.AS	AS		**
No, it doesn't pose a threat	30%	30%	28%	27%	23%	29%	40%	18%	25%	38%	-
		**			*	*	**			AQ.AR	**
Don't know	31%	30%	26%	40%	17%	30%	49%	21%	34%	34%	-
		**		AL	*	*	**		AQ	AQ	**

YouGov What the world thinks

US_nat Sample: 25th - 27th September 2018

	View on Ame	erica's mili Afghani	itary involvem stan	ent in		sending U.S. hanistan in 2			ld expand t istan into P	
Total	Unsuccesful	Neither	Successful	Don't Know	Mistake	Correct choice	Don't know	Yes	No	Don't Know
	AU	AV	AW	AX	AY	AZ	BA	BB	BC	BD

DemocracyQ12. Do you think the U.S. military should be responsible for ensuring that Afghanistan has a liberal democratic government, one that protects things like fair and open elections for all citizens, equal rights for women, and equal access to education for all?

Unweighted base	1823	459	366	256	-	485	377	348	86	774	350
Base	1823	428	366	249	-	476	361	373	91	746	374
Yes	25%	22%	27%	39%	-	23%	36%	19%	61%	24%	20%
				AU.AV	**		AY.BA		BC.BD*		
No	50%	61%	40%	39%	-	57%	44%	27%	22%	56%	25%
		AV.AW			**	AZ.BA	BA		*	BB.BD	
Not sure	26%	17%	33%	22%	-	21%	20%	54%	17%	21%	55%
			AU.AW		**			AY.AZ	*		BB.BC

Unweighted base	1823	459	366	256	-	485	377	348	86	774	350
Base	1823	428	366	249	-	476	361	373	91	746	374
Yes, it does pose a threat	39%	33%	32%	54%	-	27%	55%	23%	66%	32%	30%
				AU.AV	**		AY.BA		BC.BD*		
No, it doesn't pose a threat	30%	41%	24%	22%	-	42%	22%	14%	26%	38%	7%
		AV.AW			**	AZ.BA	BA		BD*	BD	
Don't know	31%	26%	45%	24%	-	31%	23%	63%	9%	30%	63%
			AU.AW		**	AZ		AY.AZ	*	BB	BB.BC

US_nat Sample: 25th - 27th September 2018

YouGov What the world thinks			egotiate with th e war in Afghan		U.S. has objective		strategic nanistan		thorizes all U.S ved from Afgha	
	Total	Agree	Disagree	Don't Know	Yes	No	Don't know	Support	Oppose	Don't Know
		BE	BF	BG	BH	BI	BJ	ВК	BL	BM

DemocracyQ12. Do you think the U.S. military should be responsible for ensuring that Afghanistan has a liberal democratic government, one that protects things like fair and open elections for all citizens, equal rights for women, and equal access to education for all?

Unweighted base	1823	401	475	334	169	678	363	698	237	275
Base	1823	409	442	359	177	644	390	685	228	297
Yes	25%	35%	26%	14%	49%	24%	16%	25%	40%	15%
		BF.BG	BG		BI.BJ	BJ		BM	BK.BM	
No	50%	45%	57%	26%	30%	57%	29%	54%	41%	22%
		BG	BE.BG			BH.BJ		BL.BM	BM	
Not sure	26%	20%	18%	60%	21%	19%	55%	21%	19%	62%
				BE.BF			BH.BI			BK.BL

Unweighted base	1823	401	475	334	169	678	363	698	237	275
Base	1823	409	442	359	177	644	390	685	228	297
Yes, it does pose a threat	39%	35%	44%	20%	67%	32%	23%	32%	54%	23%
		BG	BE.BG		BI.BJ	BJ		BM	BK.BM	
No, it doesn't pose a threat	30%	38%	31%	11%	14%	39%	14%	37%	22%	9%
		BF.BG	BG			BH.BJ		BL.BM	BM	
Don't know	31%	26%	25%	68%	18%	29%	62%	30%	24%	68%
				BE.BF		вн	BH.BI			BK.BL

US_nat Sample: 25th - 27th September 2018

YouGov [®] What the world thinks				Pew generation	ons		•	st war in an history			Age		
what the world thinks	Total	18-21	Millennials (22-37)	Generation X (38-53)	Boomers (54-72)	Silent (73- 90)	Chose correctly	Chose incorrectly	18-24	25-34	35-44	45-55	55+
		В	С	D	E	F	G	Н	I	J	к	L	М

1823	66	335	290	447	71	572	638	122	207	215	180	486
1823	80	349	262	433	86	531	679	155	212	182	178	483
11%	13%	11%	8%	10%	4%	8%	11%	14%	9%	10%	6%	9%
	*				*			*				
25%	26%	23%	20%	25%	38%	30%	20%	26%	19%	21%	20%	29%
	*				C.D.E*	Н		*				J.L
17%	20%	15%	15%	17%	11%	14%	17%	18%	16%	14%	16%	16%
	*				*			*				
25%	13%	14%	27%	24%	19%	23%	18%	9%	15%	23%	28%	23%
	*		B.C	С	*			*		Т	I.J	Т
23%	28%	38%	30%	24%	28%	24%	34%	32%	41%	32%	30%	23%
	*	E			*		G	*	М	М		
36%	39%	33%	28%	35%	41%	38%	30%	41%	28%	32%	26%	38%
	*				D*	н		L*				J.L
41%	33%	29%	42%	41%	31%	37%	36%	27%	31%	37%	44%	39%
	*		С	С	*			*			I.J	I
	1823 11% 25% 17% 25% 23% 36%	1823 80 11% 13% 25% 26% 17% 20% 17% 20% 13% * 25% 13% 25% 13% 25% 13% 25% 13% * * 25% 38% 36% 39% * 33%	1823 80 349 11823 80 349 111% 13% 11% 25% 26% 23% 17% 20% 15% 17% 20% 14% 25% 28% 38% 23% 28% 38% 23% 28% 38% 11% 14% 14% 11% 33% 29%	1823 80 349 262 11% 13% 11% 8% 25% 26% 23% 20% 17% 20% 15% 15% 17% 20% 15% 15% 25% 13% 14% 27% 25% 13% 38% 30% 25% 5% 5% 5% 17% 28% 38% 30% 23% 28% 38% 30% 36% 39% 33% 28% 41% 33% 29% 42%	1823 80 349 262 433 11% 13% 11% 8% 10% 11% 13% 11% 8% 10% 25% 26% 23% 20% 25% 17% 20% 15% 15% 17% 17% 20% 14% 27% 24% 25% 13% 14% 27% 24% 25% 13% 14% 27% 24% 25% 13% 14% 27% 24% 25% 13% 38% 30% 24% 10 23% 28% 38% 30% 24% 10 14 27% 14% 14% 14% 36% 33% 30% 24% 14% 36% 39% 33% 28% 35% 41% 33% 29% 42% 41%	1823 80 349 262 433 86 11% 13% 11% 8% 10% 4% 11% 13% 11% 8% 10% 4% 25% 26% 23% 20% 25% 38% 17% 26% 15% 10% 1% 1% 17% 20% 15% 15% 17% 1% 25% 38% 15% 15% 1% 1% 25% 20% 15% 15% 1% 1% 25% 38% 30% 24% 19% 25% 38% 30% 24% 28% 23% 28% 38% 30% 24% 28% 36% 39% 33% 28% 35% 41% 14% 33% 29% 42% 41% 31%	1823 80 349 262 433 86 531 11% 13% 11% 8% 10% 4% 8% 25% 26% 23% 20% 25% 38% 30% 17% 26% 15% 15% 17% 11% 14% 17% 20% 15% 15% 17% 11% 23% 25% 38% 30% 27% 24% 19% 23% 17% 20% 14% 27% 24% 19% 23% 25% 13% 14% 27% 24% 19% 23% 25% 13% 38% 30% 24% 14% 23% 25% 38% 30% 24% 19% 24% 14% 23% 28% 33% 28% 35% 41% 38% 36% 39% 23% 28% 35% 41% 37% 41% 33%	1823 80 349 262 433 86 531 679 11% 13% 11% 8% 10% 4% 8% 11% 25% 26% 23% 20% 25% 38% 30% 20% 17% 26% 23% 20% 25% 38% 30% 20% 17% 26% 15% 15% 17% 11% 14% 17% 17% 20% 15% 15% 17% 11% 14% 17% 25% 13% 14% 27% 24% 19% 23% 18% 25% 13% 38% 30% 24% 48% 14% 34% 23% 88% 30% 24% 28% 24% 34% G 36% 39% 33% 28% 35% 41% 38% 30% 41% 33% 29% 42% 41% 31% 37% 3	1823 80 349 262 433 86 531 679 155 11% 13% 11% 8% 10% 4% 8% 11% 14% 25% 26% 23% 20% 25% 38% 30% 20% 26% 17% 26% 23% 20% 25% 38% 30% 20% 26% 17% 26% 15% 17% 11% 14% 20% 26% 17% 15% 15% 17% 18% 17% 18% 25% 13% 14% 27% 24% 19% 23% 18% 9% 25% 13% 14% 27% 24% 19% 23% 34% 30% 32% 23% 28% 38% 30% 24% 28% 24% 34% 32% 36% 33% 28% 35% 41% 38% 30% 41%	1823 80 349 262 433 86 531 679 155 212 11% 13% 11% 8% 10% 4% 8% 11% 4% 8% 11% 9% 2% 25% 26% 23% 20% 25% 38% 30% 20% 26% 19% 17% 26% 15% 15% 17% 38% 30% 20% 26% 19% 17% 20% 15% 15% 17% 11% 14% 9% 16% 25% 38% 0.0% 21% 11% 14% 9% 16% 17% 20% 15% 15% 17% 11% 14% 9% 15% 25% 13% 14% 27% 24% 19% 23% 18% 9% 15% 23% 28% 38% 30% 24% 28% 24% 34% 32% 41%	1823 80 349 262 433 86 531 679 155 212 182 11% 13% 11% 8% 10% 4% 8% 11% 14% 9% 10% 25% 26% 23% 20% 25% 38% 30% 20% 26% 19% 21% 17% 26% 15% 20% 25% 38% 30% 20% 26% 19% 21% 17% 26% 15% 17% 11% 14% 20% 26% 16% 14% 25% 13% 15% 17% 24% 19% 23% 18% 16% 14% 25% 13% 14% 27% 24% 19% 23% 18% 16% 14% 16% 1 1 23% 28% 38% 30% 24% 28% 24% 34% 30% M M 23% 38%<	1823803492624338653167915521218217811%13%11%8%10% 4% 8%11% 14% 9%10%6%25%26%23%20%25%38% C.D.E*30% H20%26% S19%21%20%17%20%15%15%17%11% S14%17%14%17%18%16%17%20%15%15%17%11% S14%16%16%16%16%16%25%13%14%27%24%19%23%18%9%15%28%28%25%38%36%26%24%19%23%18%9%15%21%28%25%38%38%30%24%28%24%34%32%41%32%30%23%28%33%28%28%28%38%30%41%38%30%41%28%32%41%36%39%33%28%35%41%31%36%30%41%27%44%44%41%33%29%42%41%31%31%36%27%31%37%44%

YouGov What the world thinks

US_nat Sample: 25th - 27th September 2018

	G	ender		Census	s region				Preside	ntial Vot	te 2016		
Total	Male	Female	North- East	Mid- West	South	West	Hillary Clinton	Donald Trump	Gary Johnson	Jill Stein	Evan McMullin	Other	Did not vote
	N	0	Р	Q	R	S	т	U	v	w	X	Y	Z

Unweighted base	1823	528	682	232	288	454	236	438	380	28	14	3	17	330
Base	1823	588	622	229	283	470	228	326	321	18	8	2	13	523
Strongly agree	11%	11%	8%	10%	11%	8%	10%	10%	9%	16% **	22% **	- **	6% **	10%
Somewhat agree	25%	29% O	20%	26%	21%	24%	27%	31% U.Z	21%	25% **	17% **	32% **	25% **	23%
Somewhat disagree	17%	17%	15%	16%	20% S	16%	11%	17%	15%	20% **	17% **	- **	7% **	16%
Strongly disagree	25%	22%	19%	18%	21%	21%	22%	18%	35% T.Z	13% **	10% **	68% **	27% **	13%
Don't know	23%	21%	38% N	30%	27%	31%	30%	25%	20%	26% **	35% **	- **	35% **	39% T.U
Net: Total agree	36%	40% O	28%	36%	32%	32%	37%	41% U.Z	29%	41% **	39% **	32% **	31% **	32%
Net: Total disagree	41%	40%	34%	34%	41%	37%	33%	35%	51% T.Z	33% **	26% **	68% **	34% **	29%

US_nat Sample: 25th - 27th September 2018

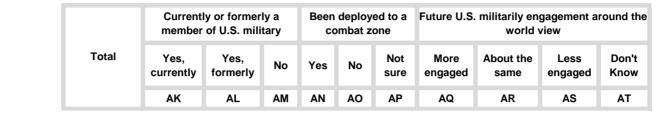
YouGov [®] What the world thinks			Family's a	annual ind	come				Ideology		
	Total	Under \$40k	\$40k - \$80k	\$80k +	Prefer not to say	Very liberal	Liberal	Moderate	Conservative	Very conservative	Not sure
		AA	AB	AC	AD	AE	AF	AG	AH	AI	AJ

Unweighted base	1823	417	383	258	152	163	201	339	232	133	142
Base	1823	449	368	219	174	138	181	329	243	132	186
Strongly agree	11%	12%	8%	8%	9%	11%	11%	9%	8%	11%	9%
Somewhat agree	25%	21%	30% AA	25%	21%	31% AI.AJ	30% AI.AJ	28% Al.AJ	28% AI.AJ	16%	8%
Somewhat disagree	17%	16%	14%	21%	14%	16%	19%	20% AH	13%	12%	12%
Strongly disagree	25%	19%	24% AD	23% AD	14%	18%	14%	19% AJ	27% AF.AJ	38% AE.AF.AG.AH.A J	10%
Don't know	23%	32% AB.AC	24%	24%	42% AB.AC	25%	25%	24%	24%	22%	61% AE.AF.A G.AH.AI
Net: Total agree	36%	32%	38%	33%	31%	42% Al.AJ	41% Al.AJ	36% AJ	36% AJ	27%	18%
Net: Total disagree	41%	35%	38% AD	44% AD	28%	34% AJ	33% AJ	40% AJ	40% AJ	51% AE.AF.AJ	22%

YouGov

What the world thinks

US_nat Sample: 25th - 27th September 2018



Unweighted base	1823	32	128	1050	57	95	8	158	376	549	-
Base	1823	43	137	1030	60	106	14	148	388	514	-
Strongly agree	11%	18%	10%	9%	24%	7%	-	22%	10%	8%	-
		**			AO*	*	**	AR.AS			**
Somewhat agree	25%	29%	31%	23%	33%	29%	28%	23%	23%	30%	-
		**			*	*	**			AR	**
Somewhat disagree	17%	30%	16%	15%	10%	23%	32%	14%	19%	17%	-
		**			*	*	**				**
Strongly disagree	25%	13%	24%	20%	19%	23%	19%	20%	21%	24%	-
		**			*	*	**				**
Don't know	23%	10%	19%	32%	14%	18%	21%	21%	27%	22%	-
		**		AL	*	*	**				**
Net: Total agree	36%	47%	41%	32%	57%	36%	28%	44%	33%	38%	-
		**			AO*	*	**	AR			**
Net: Total disagree	41%	43%	40%	36%	29%	45%	51%	35%	40%	40%	-
		**			*	*	**				**

YouGov What the world thinks

US_nat Sample: 25th - 27th September 2018

Total	View on Ame	erica's mil Afghani	itary involvem istan	ent in		sending U.S. hanistan in 2			ld expand t istan into P	
	Unsuccesful	Neither	Successful	Don't Know	Mistake	Correct choice	Don't know	Yes	No	Don't Know
	AU	AV	AW	AX	AY	AZ	BA	BB	BC	BD

Unweighted base	1823	459	366	256	-	485	377	348	86	774	350
Base	1823	428	366	249	-	476	361	373	91	746	374
Strongly agree	11%	10%	10%	12%	-	13%	10%	4%	19%	11%	5%
					**	BA	BA		BC.BD*	BD	
Somewhat agree	25%	33%	23%	23%	-	30%	25%	16%	23%	31%	11%
		AV.AW			**	BA	BA		BD*	BD	
Somewhat disagree	17%	17%	19%	16%	-	16%	20%	12%	15%	17%	13%
					**		BA		*		
Strongly disagree	25%	22%	18%	28%	-	19%	27%	16%	30%	21%	17%
				AV	**		AY.BA		BD*		
Don't know	23%	18%	31%	22%	-	21%	18%	52%	14%	19%	54%
			AU.AW		**			AY.AZ	*		BB.BC
Net: Total agree	36%	43%	33%	35%	-	43%	35%	20%	42%	42%	16%
		AV			**	AZ.BA	BA		BD*	BD	
Net: Total disagree	41%	39%	37%	44%	-	35%	47%	28%	45%	39%	30%
					**	BA	AY.BA		BD*	BD	

US_nat Sample: 25th - 27th September 2018

YouGov [®] What the world thinks		U.S. should ne end the	egotiate with th war in Afghan		U.S. has objective		•		thorizes all U.S. ved from Afgha	
	Total	Agree	Disagree	Don't Know	Yes	No	Don't know	Support	Oppose	Don't Know
		BE	BF	BG	BH	BI	BJ	ВК	BL	BM

Unweighted base	1823	401	475	334	169	678	363	698	237	275
Base	1823	409	442	359	177	644	390	685	228	297
Strongly agree	11%	28%	-	-	21%	9%	5%	13%	7%	4%
		BF.BG			BI.BJ	BJ		BL.BM		
Somewhat agree	25%	72%	-	-	24%	30%	14%	29%	28%	10%
		BF.BG			BJ	BJ		BM	BM	
Somewhat disagree	17%	-	44%	-	14%	19%	11%	17%	24%	8%
			BE.BG			BJ		BM	BK.BM	
Strongly disagree	25%	-	56%	-	26%	21%	17%	21%	27%	14%
			BE.BG		BJ			BM	BM	
Don't know	23%	-	-	100%	14%	20%	52%	20%	14%	65%
				BE.BF			BH.BI			BK.BL
Net: Total agree	36%	100%	-	-	45%	39%	19%	42%	35%	13%
		BF.BG			BJ	BJ		BM	BM	
Net: Total disagree	41%	-	100%	-	40%	41%	28%	38%	51%	22%
			BE.BG		BJ	BJ		BM	BK.BM	

US_nat Sample: 25th - 27th September 2018

YouGov [®] What the world thinks				Pew generation	ons		•	st war in an history			Age		
What the world thinks	Total	18-21	Millennials (22-37)	Generation X (38-53)	Boomers (54-72)	Silent (73- 90)	Chose correctly	Chose incorrectly	18-24	25-34	35-44	45-55	55+
		В	С	D	E	F	G	Н	I	J	К	L	м

Unweighted base	1823	66	335	290	447	71	572	638	122	207	215	180	486
Base	1823	80	349	262	433	86	531	679	155	212	182	178	483
Yes	18%	12%	16%	16%	13%	16%	12%	17%	17%	15%	14%	16%	13%
		*				*		G	*				
No	55%	53%	45%	55%	59%	54%	64%	45%	44%	47%	54%	51%	59%
		*		С	С	*	н		*				I.J
Don't know	27%	35%	39%	29%	29%	30%	25%	38%	39%	38%	32%	34%	27%
		*	D.E			*		G	M*	М			

US_nat Sample: 25th - 27th September 2018

YouGov What the world thinks		Ge	ender		Census	region				Presider	ntial Vot	e 2016		
what the world thinks	Total	Male	Female	North- East	Mid- West	South	West	Hillary Clinton	Donald Trump	Gary Johnson	Jill Stein	Evan McMullin	Other	Did not vote
		Ν	0	Р	Q	R	S	т	U	V	W	X	Y	Z

Unweighted base	1823	528	682	232	288	454	236	438	380	28	14	3	17	330
Base	1823	588	622	229	283	470	228	326	321	18	8	2	13	523
Yes	18%	17%	12%	14%	15%	15%	14%	6%	24%	3%	10%	-	10%	15%
		0							T.Z	**	**	**	**	т
No	55%	58%	49%	52%	53%	53%	54%	73%	44%	77%	79%	100%	66%	45%
		0						U.Z		**	**	**	**	
Don't know	27%	25%	39%	33%	32%	32%	33%	21%	32%	20%	11%	-	24%	40%
			N						т	**	**	**	**	T.U

YouGov What the world thinks

US_nat Sample: 25th - 27th September 2018

	F	amily's a	annual ind	come				Ideology		
Total	Under \$40k	\$40k - \$80k	\$80k +	Prefer not to say	Very liberal	Liberal	Moderate	Conservative	Very conservative	Not sure
	AA	AB	AC	AD	AE	AF	AG	AH	AI	AJ

Unweighted base	1823	417	383	258	152	163	201	339	232	133	142
Base	1823	449	368	219	174	138	181	329	243	132	186
Yes	18%	15%	16%	14%	11%	10%	8%	13%	26%	22%	7%
									AE.AF.AG.AJ	AE.AF.AG.AJ	
No	55%	48%	56%	64%	47%	76%	72%	61%	44%	38%	28%
			AA	AA.AD		AG.AH. AI.AJ	AG.AH.AI .AJ	AH.AI.AJ	AJ		
Don't know	27%	37%	27%	22%	42%	15%	20%	26%	30%	41%	66%
		AB.AC			AB.AC			AE	AE.AF	AE.AF.AG	AE.AF.A G.AH.AI

US_nat Sample: 25th - 27th September 2018

YouGov [®] What the world thinks			y or former of U.S. mili	•		deploy mbat z	ed to a one	Future U.S.	militarily en world v		round the
What the world thinks	Total	Yes, currently	Yes, formerly	No	Yes	No	Not sure	More engaged	About the same	Less engaged	Don't Know
		AK	AL	АМ	AN	AO	AP	AQ	AR	AS	AT

Unweighted base	1823	32	128	1050	57	95	8	158	376	549	-
Base	1823	43	137	1030	60	106	14	148	388	514	-
Yes	18%	41%	14%	14%	37%	9%	39%	29%	21%	9%	-
		**			AO*	*	**	AS	AS		**
No	55%	45%	59%	53%	40%	67%	37%	44%	45%	70%	-
		**			*	AN*	**			AQ.AR	**
Don't know	27%	13%	27%	34%	23%	24%	24%	27%	34%	21%	-
		**			*	*	**		AS		**

YouGov What the world thinks

US_nat Sample: 25th - 27th September 2018

	View on Ame	erica's mil Afghani	itary involvem istan	ent in		sending U.S. hanistan in 2			ld expand t istan into P	
Total	Unsuccesful	Neither	Successful	Don't Know	Mistake	Correct choice	Don't know	Yes	No	Don't Know
	AU	AV	AW	AX	AY	AZ	BA	BB	BC	BD

Unweighted base	1823	459	366	256	-	485	377	348	86	774	350
Base	1823	428	366	249	-	476	361	373	91	746	374
Yes	18%	9%	10%	37%	-	8%	27%	10%	43%	12%	13%
				AU.AV	**		AY.BA		BC.BD*		
No	55%	79%	55%	27%	-	76%	44%	34%	42%	67%	28%
		AV.AW	AW		**	AZ.BA	BA		BD*	BB.BD	
Don't know	27%	12%	35%	36%	-	16%	29%	56%	15%	21%	59%
			AU	AU	**		AY	AY.AZ	*		BB.BC

US_nat Sample: 25th - 27th September 2018

YouGov What the world thinks		U.S. should ne end the	egotiate with th war in Afghan		U.S. has a clear strategic objective in Afghanistan			President authorizes all U.S. troops to be removed from Afghanistan		
	Total	Agree	Disagree	Don't Know	Yes	No	Don't know	Support	Oppose	Don't Know
		BE	BF	BG	BH	BI	BJ	ВК	BL	ВМ

Unweighted base	1823	401	475	334	169	678	363	698	237	275
Base	1823	409	442	359	177	644	390	685	228	297
Yes	18%	20%	16%	7%	100%	-	-	16%	21%	8%
		BG	BG		BI.BJ			BM	BM	
No	55%	62%	59%	36%	-	100%	-	63%	56%	29%
		BG	BG			BH.BJ		BM	BM	
Don't know	27%	19%	25%	57%	-	-	100%	22%	23%	63%
			BE	BE.BF			BH.BI			BK.BL

US_nat Sample: 25th - 27th September 2018

YouGov [°]				Pew generation	ons		•	st war in an history			Age		
What the world thinks	Total	18-21	Millennials (22-37)	Generation X (38-53)	Boomers (54-72)	Silent (73- 90)	Chose correctly	Chose incorrectly	18-24	25-34	35-44	45-55	55+
		В	С	D	E	F	G	Н	1	J	К	L	М
RemoveallQ16. If the president authorizes all U.S. troops to be removed from Afghanistan, would you support or oppose that decision?													
Unweighted base	1823	66	335	290	447	71	572	638	122	207	215	180	486
Base	1823	80	349	262	433	86	531	679	155	212	182	178	483
Strongly support	32%	21% *	25%	25%	32%	39% B.C.D*	32% H	25%	21% *	26%	28%	21%	34% I.L
Somewhat support	29%	33% *	32%	26%	27%	21% *	27%	29%	36% *	29%	26%	28%	26%
Somewhat oppose	13%	11% *	9%	14%	13%	19% C*	12%	13%	10% *	9%	13%	16%	13%
Strongly oppose	7%	5% *	5%	8%	7%	4% *	7%	5%	3% *	7%	6%	8%	7%
Don't know	20%	30% *	28% E	27%	21%	17% *	22%	27%	30% M*	29% M	26%	27%	20%
Net: Total support	61%	54% *	58%	51%	59%	61% *	59%	55%	57% *	55%	55%	50%	60% L
Net: Total oppose	20%	16% *	15%	22% C	20%	23% *	19%	18%	13% *	16%	19%	24% I	20%

Cell Contents (Column Percentages, Statistical Test Results), Statistics (Column Proportions, (95%): A, B/C/D/E/F, G/H, I/J/K/L/M, N/O, P/Q/R/S, T/U

You What the

US_nat Sample: 25th - 27th September 2018

e world thinks		Ge	ender		Census	region				Preside	Other					
	Total	Male	Female	North- East	Mid- West	South	West	Hillary Clinton	Donald Trump	Gary Johnson	Jill Stein	Evan McMullin	Other	Did not vote		
		Ν	0	Ρ	Q	R	S	т	U	v	W	X	Y	Z		

RemovealIQ16. If the president authorizes all U.S. troops to be removed from Afghanistan, would you support or oppose that decision?

Unweighted base 1823 528 682 232 288 454 236 438 380 28 14 3 17 330 2 Base 1823 588 622 229 283 470 228 326 321 18 8 13 523 32% Strongly support 28% 28% 28% 23% 31% 29% 29% 38% 42% 66% 68% 33% 21% ** ** ** ** Ζ Q T.Z 31% 27% 29% 28% 25% 42% 30% Somewhat support 29% 26% 31% 27% 9% 28% -** ** ** ** 14% 7% 15% Somewhat oppose 13% 11% 16% 12% 11% 16% 3% 12% -32% 13% ** ** ** Ρ Ρ Т ** Strongly oppose 7% 7% 6% 11% 6% 5% 4% 10% 5% -11% -7% 5% ** ** ** ** R.S U.Z Don't know 20% 20% 29% 26% 25% 23% 22% 12% 14% 19% 32% 24% 16% -** ** ** ** Ν U T.U Net: Total support 61% 59% 54% 56% 54% 58% 58% 57% 62% 84% 75% 68% 61% 51% Ζ ** ** ** ** 20% 21% 17% 19% 22% 19% 20% 21% 17% Net: Total oppose 17% 3% 11% 32% 20% ** ** ** **

Cell Contents (C/V/W/X/Y/Z, AA/AB/AC/AD, AE/AF/AG/AH/AI/AJ, AK/AL/AM, AN/AO/AP, AQ/AR/AS/AT, AU/AV/AW/AX, AY/AZ/BA, BB/B(

You What the

US_nat Sample: 25th - 27th September 2018

Gov [°] world thinks		F	⁻ amily's a	annual ind	come	Ideology						
	Total	Under \$40k	\$40k - \$80k	\$80k +	Prefer not to say	Very liberal	Liberal	Moderate	Conservative	Very conservative	Not sure	
		AA	AB	AC	AD	AE	AF	AG	AH	AI	AJ	

RemovealIQ16. If the president authorizes all U.S. troops to be removed from Afghanistan, would you support or oppose that decision?

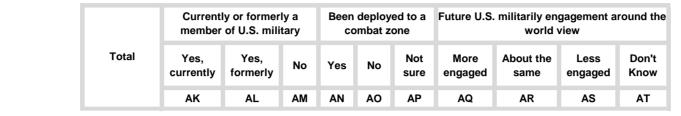
Unweighted base 1823 417 383 258 152 163 201 339 232 133 142 Base 1823 449 368 219 174 138 181 329 243 132 186 48% 32% 23% 36% 28% 28% 22% 18% Strongly support 26% 32% 31% AH.AJ AF.AG.AH.AJ 26% Somewhat support 29% 30% 24% 32% 30% 36% 30% 32% 22% 18% AB AI.AJ AJ AJ Somewhat oppose 13% 13% 16% 12% 6% 11% 12% 13% 21% 8% 5% AD AD AD AJ AE.AF.AG.AI.AJ 7% 7% 2% Strongly oppose 5% 7% 6% 10% 7% 7% 7% 7% AJ AJ Don't know 20% 26% 21% 18% 35% 18% 16% 23% 18% 16% 57% AE.AF.A AC AB.AC G.AH.AI Net: Total support 61% 56% 56% 63% 53% 62% 65% 58% 55% 70% 36% AJ AG.AH.AJ AJ AJ AJ Net: Total oppose 20% 18% 23% 19% 12% 20% 20% 20% 27% 14% 7% AD AJ AJ AI.AJ AJ

Cell Contents (Ct/BD, BE/BF/BG, BH/BI/BJ, BK/BL/BM, BN, Minimum Base: 30 (**), Small Base: 100 (*))

YouGov

What the world thinks

US_nat Sample: 25th - 27th September 2018



RemovealIQ16. If the president authorizes all U.S. troops to be removed from Afghanistan, would you support or oppose that decision?

Unweighted base	1823	32	128	1050	57	95	8	158	376	549	-
Base	1823	43	137	1030	60	106	14	148	388	514	-
Strongly support	32%	17%	28%	29%	35%	24%	-	28%	20%	42%	-
		**			*	*	**			AQ.AR	**
Somewhat support	29%	48%	32%	27%	28%	37%	55%	27%	33%	31%	-
		**			*	*	**				**
Somewhat oppose	13%	27%	17%	11%	15%	20%	30%	17%	17%	9%	-
		**			*	*	**	AS	AS		**
Strongly oppose	7%	-	8%	6%	10%	5%	-	13%	8%	5%	-
		**			*	*	**	AS			**
Don't know	20%	8%	15%	27%	12%	14%	15%	15%	23%	13%	-
		**		AL	*	*	**		AS		**
Net: Total support	61%	65%	60%	56%	63%	61%	55%	55%	53%	73%	-
		**			*	*	**			AQ.AR	**
Net: Total oppose	20%	27%	25%	18%	25%	25%	30%	30%	24%	14%	-
		**			*	*	**	AS	AS		**

Cell Contents (C

US_nat Sample: 25th - 27th September 2018

YouGov What the world thinks		View on Ame	erica's mil Afghani	itary involvem istan	ent in		sending U.S. hanistan in 2			ld expand t istan into P	
	Total	Unsuccesful	Neither	Successful	Don't Know	Mistake	Correct choice	Don't know	Yes	No	Don't Know
		AU	AV	AW	AX	AY	AZ	BA	BB	BC	BD
RemovealIQ16. If the president authorizes all U.S. troops to be removed from Afghanistan, would you support or oppose that decision?											
Unweighted base	1823	459	366	256	-	485	377	348	86	774	350
Base	1823	428	366	249	-	476	361	373	91	746	374
Strongly support	32%	40%	24%	28%	-	44%	25%	12%	26%	38%	10%
		AV.AW			**	AZ.BA	BA		BD*	BD	
Somewhat support	29%	31%	32%	27%	-	32%	26%	26%	26%	33%	19%
					**				*	BD	
Somewhat oppose	13%	9%	16%	15%	-	8%	21%	10%	16%	12%	13%
			AU	AU	**		AY.BA		*		
Strongly oppose	7%	6%	6%	9%	-	5%	10%	4%	20%	6%	5%

20%

AU

56%

24%

AU

Cell Contents (C

20%

61%

20%

13%

71%

AV.AW

16%

22%

AU

56%

22%

AU

Don't know

Net: Total support

Net: Total oppose

**

-

**

-

**

-

**

12%

75%

AZ.BA

13%

AY.BA

17%

51%

ΒA

32%

AY.BA

48%

AY.AZ

38%

14%

BC.BD*

12%

*

52%

BD*

36%

BC.BD*

12%

71%

BB.BD

17%

53%

BB.BC

29%

17%

US_nat Sample: 25th - 27th September 2018

YouGov° What the world thinks		U.S. should ne end the	gotiate with th war in Afghan		U.S. has objective		strategic hanistan	President authorizes all U.S. troops to be removed from Afghanistan			
	Total	Agree	Disagree	Don't Know	Yes	No	Don't know	Support	Oppose	Don't Know	
		BE	BF	BG	BH	BI	BJ	BK	BL	BM	

RemovealIQ16. If the president authorizes all U.S. troops to be removed from Afghanistan, would you support or oppose that decision?

Unweighted base	1823	401	475	334	169	678	363	698	237	275
Base	1823	409	442	359	177	644	390	685	228	297
Strongly support	32%	32%	34%	18%	29%	36%	15%	50%	-	-
		BG	BG		BJ	BJ		BL.BM		
Somewhat support	29%	39%	25%	20%	31%	31%	23%	50%	-	-
		BF.BG				BJ		BL.BM		
Somewhat oppose	13%	14%	17%	6%	16%	13%	10%	-	66%	-
		BG	BG						BK.BM	
Strongly oppose	7%	6%	10%	3%	11%	7%	3%	-	34%	-
			BE.BG		BJ	BJ			BK.BM	
Don't know	20%	10%	15%	54%	13%	13%	48%	-	-	100%
			BE	BE.BF			BH.BI			BK.BL
Net: Total support	61%	71%	59%	38%	60%	67%	38%	100%	-	-
		BF.BG	BG		BJ	BJ		BL.BM		
Net: Total oppose	20%	20%	26%	9%	27%	20%	14%	-	100%	-
		BG	BE.BG		BJ	BJ			BK.BM	

Cell Contents (C