## YouGov / Persuasion Survey Results



Sample Size: 965 adults who voted Labour in 2024, and are now Reform UK curious (5+ on 0-10 consideration scale)

Fieldwork: 13th - 27th March 2025

			West	minster \	/I	Vote in	1 2019	Vote in	2017	Lab19 -	NotLab19 -	Labour won.	Red	Blue	Past vot	e 2016
	Total	Con	Lab	Lib Dem	Ref UK	Con	Lab	Con	Lab	(Labour	Lab24 (Labour Joiner)	Reform	Wall	Wall	Remain	Leave
Weighted Sample	965	68	219	43	382	257	384	200	380	384	377	183	71	59	266	477
<b>Unweighted Sample</b>	965	69	200	49	403	297	399	243	403	399	418	180	74	62	283	526
	%	%	%	%	%	%	%	%	%	%	%	%	%	%	%	%

Through which of these media outlets and platforms, if any, have you seen or heard politics-related content in the last few days? This can be content of any nature. Please tick all that apply.

can be content of any nature. Please tick all that apply.	_					_									_	
BBC (online or television)	50	58	58	55	51	61	47	59	48	47	58	48	48	53	50	54
ITV news (online or television)	35	42	22	37	42	44	32	39	37	32	42	36	45	18	34	40
Facebook	35	45	47	32	35	28	44	23	37	44	26	38	37	42	31	33
Radio	26	43	27	32	24	30	26	32	26	26	30	28	23	23	34	25
Sky News (online or television)	26	26	36	31	28	28	28	26	25	28	25	27	26	41	25	26
YouTube	25	24	43	16	22	18	30	19	23	30	17	26	13	34	24	20
TikTok	16	7	30	8	15	8	22	6	16	22	7	17	11	32	17	12
Podcasts	6	14	6	3	7	6	6	4	5	6	5	6	3	1	10	3
The Daily Mail (print or online)	15	22	21	10	17	17	15	18	12	15	17	11	17	33	13	15
Instagram	15	19	27	5	12	10	18	7	12	18	8	15	9	20	18	7
GB News (online or television)	14	20	8	11	21	19	14	18	14	14	16	10	15	6	14	16
The Sun (print or online)	12	12	11	16	14	16	9	10	14	9	16	12	10	8	10	13
WhatsApp	11	11	19	10	10	8	15	6	12	15	7	13	7	9	13	9
The Guardian (print or online)	10	12	13	14	9	9	11	9	10	11	10	6	6	8	13	8
The Daily Mirror (print or online)	8	8	10	5	9	6	9	5	9	9	8	7	9	8	7	8
The Daily Telegraph (print or online)	7	16	8	8	6	8	7	8	6	7	7	4	5	5	7	8
The Financial Times (print or online)	6	5	12	2	5	4	6	3	6	6	4	3	5	4	5	4
Telegram	4	7	9	2	1	1	5	1	3	5	1	3	2	10	4	2
Signal	1	0	2	0	0	0	1	0	1	1	0	1	2	0	1	0
None of these	5	1	1	7	5	4	4	5	6	4	5	5	6	1	3	5
Not applicable - I never read, see or hear politics related content	9	6	6	7	7	4	8	4	7	8	8	5	3	9	10	8

On a scale of 0 to 10, where 0 means you would never consider voting for them, and 10 means you would definitely consider voting for them, how likely are you to consider voting for the following parties at the next election?

Conservatives

0 - Would never consider voting for them	36	0	26	59	44	18	41	20	44	41	26	40	41	24	32	40
1	8	0	10	7	8	5	9	4	9	9	5	11	11	3	9	6
2	7	0	4	7	10	9	7	8	9	7	8	8	7	8	8	8
3	9	0	13	2	11	9	10	6	9	10	9	12	7	27	6	8
4	6	0	13	5	6	7	6	5	5	6	7	3	4	5	5	6
5	13	11	11	9	8	18	12	18	10	12	16	8	8	17	14	12
6	6	7	10	2	4	8	5	8	6	5	7	7	10	8	7	5
7	6	15	6	5	5	10	4	10	5	4	9	4	4	4	7	6
8	4	26	2	4	2	8	2	10	1	2	6	2	4	1	4	5
9	2	15	1	0	1	2	1	2	1	1	2	2	1	0	4	1
10 - Would definitely consider voting for them	3	27	4	0	1	6	3	8	2	3	5	3	3	3	4	4
TOTAL CURIOUS	34	101	34	20	21	52	27	56	25	27	45	26	30	33	40	33
Prefer not to answer	Λ	Λ	Λ	Λ	Λ	Λ	Λ	Λ	Λ	Λ	Λ	Λ	Λ	Λ	Λ	0

## YouGov / Persuasion Survey Results



Sample Size: 965 adults who voted Labour in 2024, and are now Reform U

Fieldwork: 13th - 27th March 2025

		Pol	litical Attenti	ion	Ge	nder		Ag	e		Social	Grade		Region i	n England			Country		Е	ducatio	n
	Total	Low (0-2)	Medium (3- 7)	High (8- 10)	Male	Female	18-24	25- 49	50- 64	65+	ABC1	C2DE	North	Midlands	London	Rest of South	England	Wales	Scotland	Low	Med	High
Weighted Sample	965	175	584	205	500	465	77	420	257	211	456	509	290	132	110	233	765	42	157	383	366	216
Unweighted Sample	965	72	648	245	478	487	25	352	326	262	479	486	300	148	88	257	793	37	135	399	328	238
•	%	%	%	%	%	%	%	%	%	%	%	%	%	%	%	%	%	%	%	%	%	%

Through which of these media outlets and platforms, if any, have you seen or heard politics-related content in the last few days? This can be content of any nature. Please tick all that apply.

can be content of any nature. Please tick all that apply.																						
BBC (online or television)	50	30	52	62	59	41	41	44	57	57	52	48	50	47	57	51	51	38	50	49	50	53
ITV news (online or television)	35	35	38	25	32	38	9	25	44	52	27	42	40	32	21	38	35	24	35	44	30	26
Facebook	35	29	33	48	37	33	54	39	30	28	38	32	33	28	71	31	37	44	24	31	38	38
Radio	26	23	27	27	31	21	11	23	34	27	27	25	24	22	26	27	25	34	30	28	22	29
Sky News (online or television)	26	15	23	44	34	18	38	25	26	23	28	24	27	17	50	25	28	16	21	22	34	21
YouTube	25	9	21	49	35	14	53	28	20	13	27	22	22	16	57	18	25	35	21	15	32	29
TikTok	16	5	14	31	18	14	40	22	9	4	20	12	14	7	41	16	17	10	13	11	21	16
Podcasts	6	2	5	13	9	4	10	9	5	3	8	5	3	4	14	5	6	13	9	4	7	10
The Daily Mail (print or online)	15	6	13	30	19	11	28	14	14	16	18	14	14	12	30	13	16	12	15	11	20	16
Instagram	15	4	12	34	20	10	47	19	9	4	24	8	11	14	41	13	16	6	14	9	18	23
GB News (online or television)	14	6	14	22	18	10	8	14	15	16	14	15	11	11	9	17	13	12	23	13	16	15
The Sun (print or online)	12	10	11	16	13	11	11	12	11	12	10	14	13	8	9	10	11	15	17	13	10	12
WhatsApp	11	5	10	19	12	10	11	16	7	6	13	9	11	10	22	9	12	6	7	9	10	16
The Guardian (print or online)	10	3	8	22	13	7	18	11	9	7	13	8	10	9	14	10	10	8	11	4	11	19
The Daily Mirror (print or online)	8	4	8	10	8	7	7	8	9	7	8	8	10	7	8	7	8	13	4	8	7	9
The Daily Telegraph (print or online)	7	2	6	12	8	5	0	8	7	6	9	5	5	5	13	6	7	8	6	4	6	13
The Financial Times (print or online)	6	3	4	13	8	4	14	8	5	1	9	3	5	4	17	6	7	4	3	3	5	13
Telegram	4	0	3	9	5	2	6	5	2	1	6	2	2	2	11	5	4	0	2	2	3	6
Signal	1	0	1	1	1	0	0	1	0	0	0	1	1	0	0	1	1	0	0	0	1	1
None of these	5	9	5	1	4	6	0	6	5	4	5	4	4	13	2	2	5	4	4	6	4	2
Not applicable - I never read, see or hear politics related content	9	22	7	4	6	13	16	12	6	6	8	10	7	4	4	14	8	8	14	9	10	9

On a scale of 0 to 10, where 0 means you would never consider voting for them, and 10 means you would definitely consider voting for them, how likely are you to consider voting for the following parties at the next election?

Conservatives

0 - Would never consider voting for them	36	44	37	25	32	39	13	36	42	36	27	43	42	35	17	33	34	58	36	44	30	29
1	8	12	8	4	6	9	12	6	10	6	9	7	9	6	9	9	8	8	4	9	8	6
2	7	7	8	5	7	7	5	8	7	9	8	7	8	10	4	8	8	9	5	8	7	8
3	9	7	8	14	13	5	31	7	8	8	10	9	6	13	15	12	11	3	5	5	15	6
4	6	2	5	15	7	5	18	6	5	4	7	5	7	8	13	5	8	2	1	5	8	5
5	13	13	14	9	11	15	16	14	10	12	16	10	9	12	18	16	13	4	14	10	13	17
6	6	6	5	9	6	6	2	8	4	7	6	7	6	4	7	6	6	5	8	4	6	10
7	6	2	7	5	6	5	3	6	6	6	6	6	5	6	3	5	5	2	12	5	5	8
8	4	2	3	6	5	3	0	3	3	7	4	3	2	3	6	2	3	8	7	5	2	4
9	2	2	2	2	2	1	0	2	2	2	2	1	2	2	5	1	2	0	2	2	1	2
10 - Would definitely consider voting for them	3	3	2	7	4	3	0	4	3	4	5	2	3	3	4	3	3	2	6	2	4	5
TOTAL CURIOUS	34	28	33	38	34	33	21	37	28	38	39	29	27	30	43	33	32	21	49	28	31	46
Prefer not to answer	0	0	0	0	0	0	0	0	0	0	0	0	0	0	0	0	0	0	0	0	0	0

## YouGov / Persuasion Survey Results



Sample Size: 965 adults who voted Labour in 2024, and are now Reform U

Fieldwork: 13th - 27th March 2025

		Eth	nicity		House	Tenure			(	Savings An	nount			Religion		Но	use Ter	nure
	Total	White	Minority Ethnic	Under 20,000	20,000 - 39,999	40,000 - 69,999	70,000+	than	£5,000 - £19,999	£20,000 - £49,999	£50,000 - £99,999	£100,000 and above	None	Christian	Other	Own	Rent	Other
Weighted Sample	965	884	66	203	280	230	104	383	109	71	38	67	509	378	35	534	340	74
<b>Unweighted Sample</b>	965	884	62	220	270	204	111	367	109	78	42	63	473	413	35	560	335	54
•	%	%	%	%	%	%	%	%	%	%	%	%	%	%	%	%	%	%

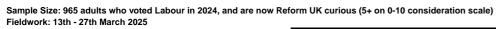
Through which of these media outlets and platforms, if any, have you seen or heard politics-related content in the last few days? This can be content of any nature. Please tick all that apply.

can be content of any nature. Please tick all that apply.																		
BBC (online or television)	50	50	49	48	48	53	62	45	49	71	72	58	46	56	50	54	43	49
ITV news (online or television)	35	36	26	42	40	27	25	34	30	37	51	29	31	41	30	36	34	26
Facebook	35	34	46	32	32	47	38	34	37	29	28	64	32	35	57	36	33	33
Radio	26	26	24	26	23	25	37	26	31	29	40	22	24	31	25	29	23	16
Sky News (online or television)	26	26	34	24	21	36	29	25	16	23	24	58	27	24	41	28	24	17
YouTube	25	22	52	22	19	34	31	22	19	18	38	61	22	25	46	25	21	31
TikTok	16	16	18	14	11	25	25	17	12	11	22	43	17	13	21	15	16	18
Podcasts	6	5	21	7	3	7	15	6	6	13	13	6	5	8	15	6	7	10
The Daily Mail (print or online)	15	15	24	13	13	20	21	14	10	14	14	43	13	18	24	17	11	19
Instagram	15	14	37	11	9	23	33	15	12	25	23	36	15	13	33	15	14	19
GB News (online or television)	14	14	23	19	13	9	15	16	12	13	15	12	12	16	18	15	14	15
The Sun (print or online)	12	11	22	15	13	7	13	15	5	6	13	12	9	16	25	10	14	18
	11	10	28	12	12	10	17	14	4	11	28	13	7	13	33	10	13	6
,	10	8	33	8	9	11	24	13	7	11	6	16	9	11	27	10	9	15
The Daily Mirror (print or online)	8	7	11	7	12	5	6	11	4	3	5	9	5	12	14	8	8	9
The Daily Telegraph (print or online)	7	6	16	6	8	5	10	8	6	3	10	8	4	10	17	7	5	9
The Financial Times (print or online)	6	5	22	3	6	5	14	8	2	3	8	17	4	8	12	6	5	9
Telegram	4	3	12	3	1	5	11	3	1	6	10	12	2	5	8	4	3	2
Signal	1	1	0	1	1	0	2	1	1	0	0	0	0	1	0	1	0	0
None of these	5	4	7	7	6	3	2	4	5	1	5	7	6	4	0	3	8	0
Not applicable - I never read, see or hear politics related content	9	10	2	8	14	4	7	12	10	4	0	0	12	6	3	8	10	17

On a scale of 0 to 10, where 0 means you would never consider voting for them, and 10 means you would definitely consider voting for them, how likely are you to consider voting for the following parties at the next election?

Conse	rvat	ives
-------	------	------

0 - Would never consider voting for them	36	37	21	47	41	21	24	41	32	34	18	16	43	27	29	30	44	42
1	8	8	4	9	7	10	10	9	4	6	14	7	8	8	8	6	9	12
2	7	8	4	5	8	7	8	7	11	4	11	3	7	9	5	8	6	5
3	9	9	14	7	9	12	8	6	16	13	5	24	9	9	13	10	8	10
4	6	6	2	5	6	10	9	6	9	6	5	14	6	6	3	7	5	7
5	13	12	16	8	13	17	7	11	14	10	14	13	11	14	12	14	10	11
6	6	5	17	5	6	5	15	6	2	7	12	11	5	8	5	7	6	4
7	6	6	7	4	4	7	4	6	6	4	10	2	5	8	2	6	7	2
8	4	3	6	6	3	3	5	2	3	10	6	2	2	5	6	5	2	4
9	2	2	5	1	3	2	2	2	2	5	0	4	2	2	5	2	3	1
10 - Would definitely consider voting for them	3	3	5	2	2	5	9	3	2	3	6	4	2	5	13	5	1	1
TOTAL CURIOUS	34	31	56	26	31	39	42	30	29	39	48	36	27	42	43	39	29	23
Prefer not to answer	0	0	0	0	0	0	0	0	0	0	0	0	0	0	0	0	0	0





	/_	 1	 R
Y		G	
	V		V

				Westr	ninster	VI	Vote i	n 2019	Vote in	1 2017	Labis -	NotLab19 -	Lebeur wen	Red	Blue	Past vo	te 2016
		Total	Con	Lab	Lib Dem	Ref UK	Con	Lab	Con	Lab	(Labour	Lab24 (Labour Joiner)	Labour won, Reform	Wall	Wall	Remain	Leave
	Weighted Sample		68	219	43	382	257	384	200	380	384	377	183	71	59	266	477
	Unweighted Sample		69	200	49	403	297	399	243	403	399	418	180	74	62	283	526
Labarra		%	%	%	%	%	%	%	%	%	%	%	%	%	%	%	%
Labour	0 - Would never consider voting for them	24	27	1	34	41	33	20	31	23	20	32	24	21	14	21	30
	1	6	5	0	3	11	5	5	6	6	5	7	9	7	4	6	7
	2		6	0	8	10	9	5	9	6	5	7	5	2	4	4	7
	3	7	10	0	17	8	10	5	8	8	5	10	4	10	5	6	9
	4	5	9	1	8	5	5	5	5	5	5	6	4	4	5	6	5
	5		21	6	16	7	14	14	17	12	14	13	13	25	13	20	10
	6 7		7	4 15	10 1	7 6	7 8	7 9	7 7	8 8	7 9	8 8	9 8	9 9	3 10	8 8	8 9
	8		12	19	1	2	6	9 7	5	o 7	9 7	6	6	6	7	5	7
	9		1	21	0	1	2	8	2	4	8	2	4	2	22	5	4
	10 - Would definitely consider voting for them	10	1	33	2	2	2	15	3	12	15	2	13	5	13	9	6
	TOTAL CURIOUS	52	42	98	30	25	39	60	41	51	60	39	53	56	68	55	44
	Prefer not to answer	0	0	0	0	0	0	0	0	0	0	0	0	0	0	0	0
Liberal Democrats				•	•			4.0	0.5		40		40	4.0		1 40	
	0 - Would never consider voting for them 1	18 6	9 7	8 2	2 0	28 12	24 6	18 5	25 8	21 6	18 5	22 7	19 5	16 5	14 4	13 7	24 7
	2		6	3	0	8	8	5	7	5	5	7	6	5	3	5	7
	3		7	3	0	10	10	6	9	7	6	9	12	12	4	6	10
	4		11	6	0	10	10	9	9	9	9	8	9	8	5	8	8
	5	26	26	35	5	17	21	25	19	24	25	22	21	29	24	28	19
	6		14	15	4	5	7	12	8	10	12	8	8	4	14	11	9
	7		5	18	34	4	7	10	7	8	10	9	8	8	18	11	7
	8 9		9	5 4	11 12	3 1	3 2	5 2	3 2	5 2	5 2	2 2	3 2	7 0	6 4	5 3	4 1
	10 - Would definitely consider voting for them		6	1	32	1	2	3	2	3	3	3	4	5	4	3	3
	TOTAL CURIOUS		61	78	98	31	42	57	41	52	57	46	46	53	70	61	43
	Prefer not to answer		0	0	0	0	0	0	0	0	0	0	0	0	0	0	0
Reform UK																	
	0 - Would never consider voting for them		0	0	0	0	0	0	0	0	0	0	0	0	0	0	0
	1	0	0	0	0	0	0	0	0	0	0	0	0	0	0	0	0
	2 3	0	0	0	0 0	0 0	0	0	0	0	0 0	0 0	0 0	0 0	0 0	0	0
	4		0	0	0	0	0	0	0	0	0	0	0	0	0	0	0
	5	-	43	36	38	3	21	27	25	26	27	25	28	28	32	32	21
	6		15	19	10	6	15	13	15	13	13	14	10	9	23	15	14
	7		24	24	27	12	13	21	13	16	21	13	17	21	15	20	15
	8		12	11	19	21	17	12	16	12	12	16	16	11	10	13	15
	9		2	4	2	13	8	7	6	10	7	9	9	8	6	5	9
	10 - Would definitely consider voting for them TOTAL CURIOUS		100	7 <b>101</b>	<i>4</i>	44 <b>99</b>	25 <b>99</b>	20 <b>100</b>	25 <b>100</b>	23 <b>100</b>	20 <b>100</b>	24 <b>101</b>	20 <b>100</b>	23 <b>100</b>	14 <b>100</b>	15 <b>100</b>	26 <b>100</b>
	Prefer not to answer		0	0	0	0	0	0	0	0	0	0	0	0	0	0	0
	i idici not to answer	U	·	U	U	U	U	U	U	U	U	U	U	U	U	U	U



Fleidwork: 13th - 27th	march 2023		Po	litical Attent	ion	Ge	nder		Α	ge		Social	Grade		Region i	n England			Country		E	ducatio	n
		Total	Low (0-2)	Medium (3-	High (8-	Mala	Female	18-24	25-		65+	ABC1	CODE	North	Midlands	London	Rest of	England	Wales	Scotland	Low	Med	High
			` ,	7)	10)				49								South						
	Weighted Sample		175	584	205	500	465	77		_	_		509	290	132	110	233	765	42	157	383		216
	Unweighted Sample	965	72 %	648 %	245 %	478 %	487 %	25 %	352		_	479 %	486	300 %	148	88 %	257 %	793 %	37 %	135	399	328	238
Labour		%	%	%	%	%	%	%	%	%	%	%	%	%	%	%	%	%	%	%	%	%	%
Laboui	0 - Would never consider voting for them	24	25	26	17	20	28	5	16	27	43	17	30	26	20	11	21	22	24	35	34	20	13
	1	6	4	7	6	8	5	5	6	6	9	6	6	6	8	3	4	5	20	8	8	7	3
	2	6	4	7	5	6	6	7	6	6	5	6	6	6	8	4	5	6	0	6	5	7	5
	3	7	7	7	6	9	5	5	5	9	9	6	8	6	10	1	7	7	8	9	8	6	7
	4	5	3	5	5	5	5	5	4	6	5	4	6	4	6	3	6	5	9	5	5	5	5
	5	13	15	15	5	11	16	5	16			16	11	17	11	10	15	14	8	9	12	13	16
	6	7	6	9	5	7	8	0	9	9	5	9	6	7	10	4	8	7	7	8	7	6	10
	7	9	16	8	6	9	9	16	9	10		8	10	7	7	6	14	9	7	11	9	9	10
	8 9	7	7	6	9	8	6	9	10		3 1	7	7	6	6	11	10	8	12	1	5	7	10
	10 - Would definitely consider voting for them	6 10	2 13	3 6	17 17	10 8	2 11	18 26	8 11	2 7	4	8 13	3 6	2 12	5 9	28 18	3 6	7 11	2 5	2 6	1 7	10 11	7 13
	TOTAL CURIOUS		59	47	59	53	52	74	63			61	43	51	48	77	<b>56</b>	56	41	37	41	56	66
	Prefer not to answer	-	0	0	0	0	0	0	0	0	0	0	0	0	0	0	0	0	0	0	0	0	0
Liberal Democrats																							
	0 - Would never consider voting for them	18	15	20	16	21	15	2	14	24	25	16	20	19	14	11	23	18	7	20	23	16	13
	1	6	2	8	6	8	4	0	7	7	7	6	7	6	7	2	7	6	7	10	7	6	6
	2	6	5	7	4	7	5	4	5	8	6	6	6	9	4	1	6	6	4	7	7	5	5
	3	7	6	9	5	7	8	0	8	6	9	7	7	10	7	5	3	7	19	7	7	7	8
	4	7	9	7	7	7	7	3	6	9	9	7	8	6	12	6	4	7	9	11	9	5	7
	5	26	32	25	25	24	28	59	27			26	26	24	28	31	27	27	31	22	22	28	30
	6	10 9	12 5	9 9	13 13	11 10	10 8	12 15	11		6 7	12 10	9 8	9	12 7	16 21	12 10	11 10	6 10	8 7	9	11 12	11 11
	8	4	4	4	5	2	6	3	11 5	3	4	4	4	5	3	4	5	5	3	1	3	4	5
	9	2	1	2	3	1	3	3	1	2	3	3	1	2	3	2	1	2	2	2	2	2	2
	10 - Would definitely consider voting for them		10	2	4	2	5	0	4	2	5	2	4	4	4	1	3	3	3	5	4	3	2
	TOTAL CURIOUS		64	51	63	50	60	92	59		43	57	52	51	57	75	58	58	55	45	46	60	61
	Prefer not to answer	0	0	0	0	0	0	0	0	0	0	0	0	0	0	0	0	0	0	0	0	0	0
Reform UK																							
	0 - Would never consider voting for them	0	0	0	0	0	0	0	0	0	0	0	0	0	0	0	0	0	0	0	0	0	0
	1	0	0	0	0	0	0	0	0	0	0	0	0	0	0	0	0	0	0	0	0	0	0
	2 3	0	0	0	0	0	0	0	0	0	0	0	0	0	0	0	0	0	0	0	0	0	0
	3	0	0	0	0 0	0	0	0	0	0	0	0	0	0	0	0	0 0	0	0 0	0 0	0	0 0	0 0
	5	28	36	28	20	22	34	37	31			30	26	30	30	30	29	29	27	19	27	23	37
	6	14	12	14	18	17	11	20	13			16	13	9	19	17	12	13	13	21	11	19	12
	7	16	11	17	17	18	14	20	20			18	14	12	13	30	17	16	24	13	12	21	15
	8		9	15	15	16	11	14	12			14	14	16	12	8	14	13	21	14	15	12	13
	9	7	7	6	10	8	7	5	7	7	10	5	9	10	6	4	8	8	7	4	8	6	6
	10 - Would definitely consider voting for them		25	20	21	19	23	5	18			17	24	23	21	12	20	20	8	28	26	18	16
	TOTAL CURIOUS		100	100	101	100	100	101	-				100	100	101	101	100	99	100	99	99	99	99
	Prefer not to answer	0	0	0	0	0	0	0	0	0	0	0	0	0	0	0	0	0	0	0	0	0	0



		Eth	nicity		House	Tenure			,	Savings An	nount			Religion		Но	use Ter	nure
	Total	White	Minority Ethnic	Under 20,000	20,000 - 39,999	40,000 - 69,999	70,000+	than	£5,000 - £19,999	£20,000 - £49,999	£50,000 - £99,999	£100,000 and above	None	Christian	Other	Own	Rent	Othe
	d Sample 965		66	203	280	230	104	383	109	71	38	67	509	378	35	534	340	
Unweighted	d Sample 965		62	220	270	204	111	367	109	78	42	63	473	413	35	560	335	54
	%	%	%	%	%	%	%	%	%	%	%	%	%	%	%	%	%	%
Labour 0 - Would never consider voting		1 04	0.4	I 04	0.5	4.4	44	0.4	40	05	40	4.4	00	0.5	24	I 04	07	40
0 - would never consider voting	g for them 24 1 6	24 7	21 2	31 9	25 5	14 5	11 4	24 3	13 10	25 2	16 9	14 4	22 7	25 6	34 0	24 6	27 6	12 8
	2 6	6	3	3	4	5 5	8	4	7	8	3	2	5	7	6	5	6	5
	3 <b>7</b>	7	2	10	4	8	7	7	, 11	8	12	4	8	7	4	7	7	3
	4 5	5	1	4	5	6	5	6	5	4	6	1	5	6	0	5	4	10
	5 <b>13</b>	14	9	8	16	13	14	15	8	24	16	1	16	10	11	14	11	13
	6 <b>7</b>	7	13	5	10	8	11	8	16	9	7	2	6	9	4	7	8	8
	7 9	9	5	7	14	8	10	10	12	9	2	13	11	8	7	9	9	13
	8 7	7	10	10	4	11	5	8	6	3	9	8	7	6	2	6	8	13
	9 <b>6</b>	6	7	4	3	13	9	4	3	2	9	36	6	4	7	7	3	3
10 - Would definitely consider voting	0	8	28	10	10	11	16	12	9	8	11	14	7	11	24	9	10	12
	CURIOUS 52	51	72	44	57	64	65	<b>57</b>	54	55	54	<b>74</b> 1	53	48	55	<b>52</b>	<b>49</b>	62
Prefer not Liberal Democrats	to answer 0	0	0	0	0	0	0	0	0	0	0	1	0	0	0	U	U	0
0 - Would never consider voting	g for them 18	19	9	23	17	13	14	17	19	18	14	6	20	16	13	16	22	20
o would never consider welling	1 6	6	6	9	4	6	5	6	4	8	10	3	6	6	4	6	8	1
	2 6	6	2	4	8	4	5	5	7	3	9	8	6	6	3	7	4	9
	3 <b>7</b>	7	5	6	8	8	6	7	12	11	6	5	7	9	2	8	6	5
	4 7	7	8	6	6	11	8	8	7	6	16	2	7	9	2	8	7	2
	5 <b>26</b>	26	34	22	26	28	32	25	28	20	20	26	26	26	38	25	25	44
	6 <b>10</b>	10	15	9	12	11	14	10	11	13	16	18	11	10	12	10	10	10
	7 <b>9</b>	9	12	8	7	14	8	10	3	15	6	21	9	10	7	11	7	6
	8 4	4	3	6	5	2	4	4	6	3	0	3	3	4	9	4	4	4
40 144 111 6 7 1 1 1 6	9 2	2	0	3	2	1	2	2	2	0	2	4	2	3	0	2	2	0
10 - Would definitely consider voting	g for them 3 CURIOUS 54	3 <b>54</b>	5 <b>69</b>	4 <b>52</b>	4 <b>56</b>	3 <b>59</b>	1 <b>61</b>	4 <b>55</b>	1 <b>51</b>	4 <b>55</b>	<i>0</i> <b>44</b>	1 <b>73</b>	55	2 <b>55</b>	11 <b>77</b>	2 <b>54</b>	6 <b>54</b>	0
Prefer not		0	0	0	0	0	0	0	0	0	0	1	0	0	0	0	0	<b>64</b>
Reform UK	to answer	1 0	U	U	U	U	U	U	U	U	O	'	U	U	U	U	U	U
0 - Would never consider voting	g for them 0	0	0	0	0	0	0	0	0	0	0	0	0	0	0	0	0	0
· ·	1 0	0	0	0	0	0	0	0	0	0	0	0	0	0	0	0	0	0
	2 <b>0</b>	0	0	0	0	0	0	0	0	0	0	0	0	0	0	0	0	0
	3 <b>0</b>	0	0	0	0	0	0	0	0	0	0	0	0	0	0	0	0	0
	4 0	0	0	0	0	0	0	0	0	0	0	0	0	0	0	0	0	0
	5 <b>28</b>	27	42	27	28	32	25	26	27	31	17	21	28	27	32	26	29	38
	6 14	14	13	11	14	16	19	12	16	10	19	23	14	16	6	16	12	10
	7 16	16	16	14	14	22	19	18	20	21	19	27	17	15	10	18	14	13
	8 <b>14</b> 9 <b>7</b>	14	9	17	12	14	8	14	9	11	16 12	13	14	13	14	13	13 8	22
10 - Would definitely consider voting		7 22	11 10	9 23	8 25	5 11	7 23	7 23	9 19	9 19	17	9 7	6 21	9 20	18 20	7 20	8 24	4 14
	CURIOUS 100		101	101	101	100	101	100	100	101	100	100	100	100	100	100		101
Prefer not		I 0	0	0	0	0	0	0	0	0	0	0	0	0	0	0	0	0





				West	ninster \	<b>/</b> I	Vote i	1 2019	Vote ir	1 2017	Lab13 -	NotLab19 -	Labour won,	Red	Blue	Past vot	e 2016
		Total	Con	Lab	Lib Dem	Ref UK	Con	Lab	Con	Lab	(Labour	Lab24 (Labour Joiner)	Reform	Wall	Wall	Remain	Leave
	Weighted Sample	965	68	219	43	382	257	384	200	380	384	377	183	71	59	266	477
	Unweighted Sample	965	69	200	49	403	297	399	243	403	399	418	180	74	62	283	526
	•	%	%	%	%	%	%	%	%	%	%	%	%	%	%	%	%
Green Party																	
	0 - Would never consider voting for them	27	32	12	25	41	40	22	41	22	22	36	20	17	22	21	33
	1	6	11	5	0	7	8	6	8	7	6	7	5	8	3	8	6
	2	5	5	2	8	6	5	5	6	5	5	5	4	6	4	6	5
	3	7	3	3	7	10	8	8	6	11	8	7	14	14	1	9	7
	4	6	10	3	2	9	6	4	4	7	4	7	4	6	5	6	6
	5	19	14	30	18	8	15	19	15	17	19	13	22	25	22	18	16
	6	11	7	19	12	6	7	11	6	8	11	9	8	5	25	9	8
	7	6	7	12	7	4	2	9	2	8	9	3	9	2	2	7	5
	8	3	1	3	6	2	2	4	1	4	4	3	2	6	3	4	3
	9	1	0	2	7	1	0	2	0	2	2	0	2	3	2	2	1
	10 - Would definitely consider voting for them	4	6	4	3	2	2	5	2	4	5	3	7	2	1	5	3
	TOTAL CURIOUS	44	35	70	53	23	28	50	26	43	50	31	50	43	55	45	36
	Prefer not to answer	5	5	6	6	4	6	5	7	4	5	6	3	6	10	6	5

Now imagine that at the next UK general election the only parties that could realistically win in your constituency were the Conservatives or Labour, although other candidates and parties would still be on the ballot. How do you think you would vote in this situation?

[Shown to a random third of respondents; N=292]

Labour	36	5	95	40	11	16	50	22	42	50	22	45	20	51	49	28
Reform UK	27	0	1	13	61	33	24	21	26	24	32	32	29	16	17	33
Conservative	16	95	2	15	14	31	7	41	11	7	25	9	15	13	20	20
Liberal Democrat	2	0	2	24	0	0	2	0	3	2	0	0	0	0	2	2
Scottish National Party (SNP)	0	0	0	0	0	0	0	0	0	0	0	0	0	0	0	0
Plaid Cymru	0	0	0	0	0	0	0	0	0	0	0	0	0	0	0	0
Green	0	0	0	0	0	0	1	0	1	1	0	0	6	0	0	1
Some other party	1	0	0	0	0	1	0	0	0	0	1	0	0	0	0	1
Would not vote	6	0	0	8	11	9	5	6	4	5	9	2	4	15	2	7
Don't know	11	0	0	0	2	10	11	11	12	11	11	11	26	5	10	8
Refused	1	0	0	0	0	0	1	0	1	1	0	2	0	0	0	0

Now imagine that at the next UK general election the only parties that could realistically win in your area were Reform UK or Labour, although other candidates and parties would still be on the ballot. How do you think you would vote in this situation?

[Shown to a random third of respondents; N=332]

S; N=332]																
Reform UK	56	52	13	49	95	70	55	68	63	55	70	59	55	39	60	65
Labour	23	0	79	9	1	15	30	17	19	30	12	23	26	56	19	16
Conservative	4	48	0	12	0	5	2	5	0	2	5	7	10	2	5	3
Liberal Democrat	1	0	0	30	1	2	0	1	2	0	3	0	0	0	2	1
Scottish National Party (SNP)	0	0	0	0	0	0	0	0	0	0	1	0	0	0	1	0
Plaid Cymru	0	0	0	0	0	0	0	0	0	0	0	0	0	0	0	0
Green	0	0	0	0	0	0	0	0	0	0	1	0	0	0	0	0
Some other party	0	0	0	0	0	0	0	0	0	0	0	0	0	0	0	0
Would not vote	2	0	0	0	0	1	0	1	2	0	1	5	0	0	0	2
Don't know	13	0	6	0	2	7	11	7	12	11	8	5	8	0	11	13
Refused	1	0	2	0	0	0	1	0	1	1	0	1	0	3	2	0



		Po	litical Attent	ion	Ge	nder		Ag	1e		Social	Grade		Region is	n England			Country		E	ducatio	n
	Total	Low (0-2)	Medium (3-7)	High (8- 10)	Male	Female	18-24	25.	50- 64	65+	ABC1	C2DE	North	Midlands		Rest of South	England	Wales	Scotland	Low	Med	High
Weighted Sample	965	175	584	205	500	465	77	420	257	211	456	509	290	132	110	233	765	42	157	383	366	216
Unweighted Sample	965	72	648	245	478	487	25	352	326	262	479	486	300	148	88	257	793	37	135	399	328	238
	%	%	%	%	%	%	%	%	%	%	%	%	%	%	%	%	%	%	%	%	%	%
Green Party																						
0 - Would never consider voting for them	27	18	29	27	33	20	15	20	33	38	24	29	23	19	14	27	22	25	49	30	29	18
1	6	1	8	4	7	5	0	8	5	6	5	7	6	5	4	4	5	4	11	6	5	8
2	5	3	6	4	5	5	0	5	7	5	5	5	7	3	3	5	5	9	3	5	5	5
3	7	13	6	4	6	7	3	7	9	6	7	7	10	7	1	7	7	14	4	8	6	5
4	6	9	5	5	6	6	5	6	6	7	5	6	5	13	7	6	7	2	2	7	5	5
5	19	25	18	18	16	23	23	23	16	14	20	19	19	22	27	18	20	16	14	18	20	20
6	11	12	9	15	10	11	35	10	8	7	13	9	8	11	23	12	12	6	5	8	13	12
7	6	4	6	9	5	7	10	8	5	3	6	6	8	6	8	7	7	4	2	4	7	8
8	3	2	4	3	3	4	0	4	1	4	3	3	3	4	3	3	3	3	3	3	2	4
9	-	0	1	4	1	1	0	2	1	0	2	1	2	1	3	0	1	0	1	1	1	3
10 - Would definitely consider voting for them	4	8	3	5	3	5	5	5	3	4	4	4	5	3	3	5	5	3	2	3	3	6
TOTAL CURIOUS	44	51	41	54	38	51	73	52	34	32	48	42	45	47	67	45	48	32	27	37	46	53
Prefer not to answer	5	6	6	2	5	5	4	4	7	7	6	4	5	6	4	6	5	13	3	6	4	6

Now imagine that at the next UK general election the only parties that could realistically win in your constituency were the Conservatives or Labour, although other candidates and parties would still be on the ballot. How do you think you would vote in this situation?

[Shown to a random third of respondents; N=292]

36	31	31	54	40	31	71	44	29	16	45	28	37	21	58	30	37	36	31	23	47	38
27	21	31	19	27	26	13	22	33	33	20	32	34	32	13	27	27	26	24	35	21	22
16	14	17	16	17	15	0	13	13	32	16	17	10	28	17	13	14	17	24	20	11	19
2	0	3	0	2	1	0	2	3	0	2	1	0	0	0	0	0	16	5	2	1	2
0	0	0	0	0	0	0	0	0	0	0	0	0	0	0	0	0	0	0	0	0	0
0	0	0	0	0	0	0	0	0	0	0	0	0	0	0	0	0	0	0	0	0	0
0	0	1	0	1	0	0	1	0	0	0	1	1	0	0	0	1	0	0	1	0	0
1	0	1	0	0	1	0	1	1	0	0	1	1	0	0	1	1	0	0	0	1	1
6	7	5	9	7	5	16	1	8	9	5	7	3	6	5	12	6	0	6	7	7	3
11	21	12	2	4	20	0	13	13	10	11	11	13	13	6	13	12	5	11	10	10	15
1	6	1	0	2	1	0	3	0	0	0	3	1	0	0	4	2	0	0	1	2	0
	27 16 2 0 0 0 1 6	27 21 16 14 2 0 0 0 0 0 0 0 1 0 6 7 11 21	27 21 31 16 14 17 2 0 3 0 0 0 0 0 0 0 0 1 1 0 1 6 7 5 11 21 12	27         21         31         19           16         14         17         16           2         0         3         0           0         0         0         0           0         0         0         0           0         0         1         0           1         0         1         0           6         7         5         9           11         21         12         2	27         21         31         19         27           16         14         17         16         17           2         0         3         0         2           0         0         0         0         0           0         0         0         0         0           0         0         1         0         1           1         0         1         0         0           6         7         5         9         7           11         21         12         2         4	27         21         31         19         27         26           16         14         17         16         17         15           2         0         3         0         2         1           0         0         0         0         0         0           0         0         0         0         0         0           0         0         1         0         1         0           1         0         1         0         0         1           6         7         5         9         7         5           11         21         12         2         4         20	27         21         31         19         27         26         13           16         14         17         16         17         15         0           2         0         3         0         2         1         0           0         0         0         0         0         0         0           0         0         0         0         0         0         0         0           0         0         1         0         1         0         0         0         0           1         0         1         0         0         1         0	27         21         31         19         27         26         13         22           16         14         17         16         17         15         0         13           2         0         3         0         2         1         0         2           0         0         0         0         0         0         0         0         0           0         0         0         0         0         0         0         0         0           0         0         1         0         1         0         0         1           1         0         1         0         0         1         0         1           6         7         5         9         7         5         16         1           11         21         12         2         4         20         0         13	27         21         31         19         27         26         13         22         33           16         14         17         16         17         15         0         13         13           2         0         3         0         2         1         0         2         3           0         0         0         0         0         0         0         0         0           0         0         0         0         0         0         0         0         0           0         0         1         0         1         0         0         0         0         0           1         0         1         0         1         0         1         0         1         1           6         7         5         9         7         5         16         1         8           11         21         12         2         4         20         0         13         13	27         21         31         19         27         26         13         22         33         33           16         14         17         16         17         15         0         13         13         32           2         0         3         0         2         1         0         2         3         0           0         0         0         0         0         0         0         0         0         0         0         0           0         1         0         1	27         21         31         19         27         26         13         22         33         33         20           16         14         17         16         17         15         0         13         13         32         16           2         0         3         0         2         1         0         2         3         0         2           0         1         0	27         21         31         19         27         26         13         22         33         33         20         32           16         14         17         16         17         15         0         13         13         32         16         17           2         0         3         0         2         1         0         2         3         0         2         1           0         1         1         0 <td>27         21         31         19         27         26         13         22         33         33         20         32         34           16         14         17         16         17         15         0         13         13         32         16         17         10           2         0         3         0         2         1         0         2         3         0         2         1         0           0         1         1<!--</td--><td>27         21         31         19         27         26         13         22         33         33         20         32         34         32           16         14         17         16         17         15         0         13         13         32         16         17         10         28           2         0         3         0         2         1         0         2         3         0         2         1         0         1</td><td>27         21         31         19         27         26         13         22         33         33         20         32         34         32         13           16         14         17         16         17         15         0         13         13         32         16         17         10         28         17           2         0         3         0         2         1         0         2         3         0         2         1         0         <th< td=""><td>27         21         31         19         27         26         13         22         33         33         20         32         34         32         13         27           16         14         17         16         17         15         0         13         13         32         16         17         10         28         17         13           2         0         3         0         2         1         0         2         3         0         2         1         0         &lt;</td><td>27         21         31         19         27         26         13         22         33         33         20         32         34         32         13         27         27           16         14         17         16         17         15         0         13         13         32         16         17         10         28         17         13         14           2         0         3         0         2         1         0         2         3         0         2         1         0</td><td>27         21         31         19         27         26         13         22         33         33         20         32         34         32         13         27         27         26           16         14         17         16         17         15         0         13         13         32         16         17         10         28         17         13         14         17           2         0         3         0         2         1         0         2         3         0         2         1         0</td><td>27         21         31         19         27         26         13         22         33         33         20         32         34         32         13         27         27         26         24           16         14         17         16         17         15         0         13         13         32         16         17         10         28         17         13         14         17         24           2         0         3         0         2         1         0         2         1         0         2         1         0</td><td>27         21         31         19         27         26         13         22         33         33         20         32         34         32         13         27         27         26         24         35           16         14         17         16         17         15         0         13         13         32         16         17         10         28         17         13         14         17         24         20           2         0         3         0         2         1         0         2         3         0         2         1         0</td><td>27         21         31         19         27         26         13         22         33         33         20         32         34         32         13         27         27         26         24         35         21           16         14         17         16         17         15         0         13         13         32         16         17         10         28         17         13         14         17         24         20         11           2         0         3         0         2         1         0         2         3         0         2         1         0</td></th<></td></td>	27         21         31         19         27         26         13         22         33         33         20         32         34           16         14         17         16         17         15         0         13         13         32         16         17         10           2         0         3         0         2         1         0         2         3         0         2         1         0           0         1         1 </td <td>27         21         31         19         27         26         13         22         33         33         20         32         34         32           16         14         17         16         17         15         0         13         13         32         16         17         10         28           2         0         3         0         2         1         0         2         3         0         2         1         0         1</td> <td>27         21         31         19         27         26         13         22         33         33         20         32         34         32         13           16         14         17         16         17         15         0         13         13         32         16         17         10         28         17           2         0         3         0         2         1         0         2         3         0         2         1         0         <th< td=""><td>27         21         31         19         27         26         13         22         33         33         20         32         34         32         13         27           16         14         17         16         17         15         0         13         13         32         16         17         10         28         17         13           2         0         3         0         2         1         0         2         3         0         2         1         0         &lt;</td><td>27         21         31         19         27         26         13         22         33         33         20         32         34         32         13         27         27           16         14         17         16         17         15         0         13         13         32         16         17         10         28         17         13         14           2         0         3         0         2         1         0         2         3         0         2         1         0</td><td>27         21         31         19         27         26         13         22         33         33         20         32         34         32         13         27         27         26           16         14         17         16         17         15         0         13         13         32         16         17         10         28         17         13         14         17           2         0         3         0         2         1         0         2         3         0         2         1         0</td><td>27         21         31         19         27         26         13         22         33         33         20         32         34         32         13         27         27         26         24           16         14         17         16         17         15         0         13         13         32         16         17         10         28         17         13         14         17         24           2         0         3         0         2         1         0         2         1         0         2         1         0</td><td>27         21         31         19         27         26         13         22         33         33         20         32         34         32         13         27         27         26         24         35           16         14         17         16         17         15         0         13         13         32         16         17         10         28         17         13         14         17         24         20           2         0         3         0         2         1         0         2         3         0         2         1         0</td><td>27         21         31         19         27         26         13         22         33         33         20         32         34         32         13         27         27         26         24         35         21           16         14         17         16         17         15         0         13         13         32         16         17         10         28         17         13         14         17         24         20         11           2         0         3         0         2         1         0         2         3         0         2         1         0</td></th<></td>	27         21         31         19         27         26         13         22         33         33         20         32         34         32           16         14         17         16         17         15         0         13         13         32         16         17         10         28           2         0         3         0         2         1         0         2         3         0         2         1         0         1	27         21         31         19         27         26         13         22         33         33         20         32         34         32         13           16         14         17         16         17         15         0         13         13         32         16         17         10         28         17           2         0         3         0         2         1         0         2         3         0         2         1         0 <th< td=""><td>27         21         31         19         27         26         13         22         33         33         20         32         34         32         13         27           16         14         17         16         17         15         0         13         13         32         16         17         10         28         17         13           2         0         3         0         2         1         0         2         3         0         2         1         0         &lt;</td><td>27         21         31         19         27         26         13         22         33         33         20         32         34         32         13         27         27           16         14         17         16         17         15         0         13         13         32         16         17         10         28         17         13         14           2         0         3         0         2         1         0         2         3         0         2         1         0</td><td>27         21         31         19         27         26         13         22         33         33         20         32         34         32         13         27         27         26           16         14         17         16         17         15         0         13         13         32         16         17         10         28         17         13         14         17           2         0         3         0         2         1         0         2         3         0         2         1         0</td><td>27         21         31         19         27         26         13         22         33         33         20         32         34         32         13         27         27         26         24           16         14         17         16         17         15         0         13         13         32         16         17         10         28         17         13         14         17         24           2         0         3         0         2         1         0         2         1         0         2         1         0</td><td>27         21         31         19         27         26         13         22         33         33         20         32         34         32         13         27         27         26         24         35           16         14         17         16         17         15         0         13         13         32         16         17         10         28         17         13         14         17         24         20           2         0         3         0         2         1         0         2         3         0         2         1         0</td><td>27         21         31         19         27         26         13         22         33         33         20         32         34         32         13         27         27         26         24         35         21           16         14         17         16         17         15         0         13         13         32         16         17         10         28         17         13         14         17         24         20         11           2         0         3         0         2         1         0         2         3         0         2         1         0</td></th<>	27         21         31         19         27         26         13         22         33         33         20         32         34         32         13         27           16         14         17         16         17         15         0         13         13         32         16         17         10         28         17         13           2         0         3         0         2         1         0         2         3         0         2         1         0         <	27         21         31         19         27         26         13         22         33         33         20         32         34         32         13         27         27           16         14         17         16         17         15         0         13         13         32         16         17         10         28         17         13         14           2         0         3         0         2         1         0         2         3         0         2         1         0	27         21         31         19         27         26         13         22         33         33         20         32         34         32         13         27         27         26           16         14         17         16         17         15         0         13         13         32         16         17         10         28         17         13         14         17           2         0         3         0         2         1         0         2         3         0         2         1         0	27         21         31         19         27         26         13         22         33         33         20         32         34         32         13         27         27         26         24           16         14         17         16         17         15         0         13         13         32         16         17         10         28         17         13         14         17         24           2         0         3         0         2         1         0         2         1         0         2         1         0	27         21         31         19         27         26         13         22         33         33         20         32         34         32         13         27         27         26         24         35           16         14         17         16         17         15         0         13         13         32         16         17         10         28         17         13         14         17         24         20           2         0         3         0         2         1         0         2         3         0         2         1         0	27         21         31         19         27         26         13         22         33         33         20         32         34         32         13         27         27         26         24         35         21           16         14         17         16         17         15         0         13         13         32         16         17         10         28         17         13         14         17         24         20         11           2         0         3         0         2         1         0         2         3         0         2         1         0

Now imagine that at the next UK general election the only parties that could realistically win in your area were Reform UK or Labour, although other candidates and parties would still be on the ballot. How do you think you would vote in this situation?

[Shown to a random third of respondents; N=332]

o, IV=332]																						
Reform UK	56	50	61	47	61	51	12	51	66	71	48	63	56	57	27	59	54	52	65	67	49	47
Labour	23	18	19	43	26	21	59	28	14	11	33	14	24	17	65	18	25	18	13	15	31	24
Conservative	4	0	5	4	5	3	6	3	5	3	4	3	5	4	5	4	4	0	2	4	1	7
Liberal Democrat	1	0	2	1	1	2	0	1	2	3	1	2	1	6	0	1	2	0	0	2	1	1
Scottish National Party (SNP)	0	0	1	0	1	0	0	0	0	2	1	0	0	0	0	0	0	0	2	0	1	0
Plaid Cymru	0	0	0	0	0	0	0	0	0	0	0	0	0	0	0	0	0	0	0	0	0	0
Green	0	0	0	0	0	0	0	0	0	1	0	0	1	0	0	0	0	0	0	0	1	0
Some other party	0	0	0	0	0	0	0	0	0	0	0	0	0	0	0	0	0	0	0	0	0	0
Would not vote	2	3	2	0	2	3	0	3	2	1	1	3	1	5	0	3	3	0	0	4	1	0
Don't know	13	29	9	2	5	20	23	13	11	9	11	14	12	10	0	14	11	30	18	7	16	17
Refused	1	0	0	2	0	1	0	2	0	0	1	0	1	0	3	1	1	0	0	0	0	3



. 101411-01111 - 10111 - 10111-011-011-011-011																		
		Eth	nicity		House	Tenure			5	Savings Am	ount			Religion		Ho	use Ter	iure
	Total	White	Minority Ethnic	Under 20,000	20,000 - 39,999	40,000 - 69,999	70,000+	than	£5,000 - £19,999	£20,000 - £49,999	£50,000 - £99,999	£100,000 and above	None	Christian	Other	Own	Rent	Other
Weighted Sample	965	884	66	203	280	230	104	383	109	71	38	67	509	378	35	534	340	74
Unweighted Sample	965	884	62	220	270	204	111	367	109	78	42	63	473	413	35	560	335	54
	%	%	%	%	%	%	%	%	%	%	%	%	%	%	%	%	%	%
Green Party																		
0 - Would never consider voting for them	27	28	11	24	27	20	33	25	22	40	32	11	30	25	20	27	28	27
1	6	6	6	4	6	8	5	5	7	6	9	7	5	7	3	6	5	9
2	5	5	4	3	5	4	7	6	6	3	9	3	4	6	0	6	4	4
3	7	7	4	6	9	5	3	7	11	0	4	9	7	7	0	7	7	3
4	6	5	12	7	5	6	6	8	6	10	4	1	4	7	18	5	8	1
5	19	18	31	22	18	22	21	19	17	16	13	24	19	19	22	19	18	27
6	11	11	7	8	12	16	5	9	11	8	13	20	10	12	2	11	10	15
7	6	6	8	10	4	8	5	8	5	0	4	9	7	5	6	7	5	4
8	3	3	2	5	3	3	0	3	4	4	4	4	3	3	2	2	4	0
9	1	1	3	2	1	0	5	1	1	2	2	1	1	1	2	1	1	1
10 - Would definitely consider voting for them	4	4	8	5	4	3	7	5	6	2	0	2	3	5	15	4	5	3
TOTAL CURIOUS	44	43	59	52	42	52	43	45	44	32	36	60	43	45	49	44	43	50
Prefer not to answer	5	5	4	6	5	5	3	3	4	10	7	8	7	3	10	5	5	5

Now imagine that at the next UK general election the only parties that could realistically win in your constituency were the Conservatives or Labour, although other candidates and parties would still be on the ballot. How do you think you would vote in this situation?

[Shown to a random third of respondents; N=292]

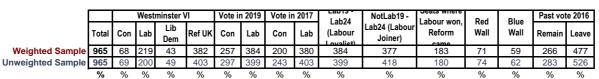
Labour	36	36	36	38	28	53	48	40	44	22	49	64	41	28	34	45	24	20
Reform UK	27	28	5	29	31	18	22	31	29	21	0	11	23	34	9	24	27	36
Conservative	16	16	16	11	16	19	17	11	8	35	46	11	16	18	12	18	17	7
Liberal Democrat	2	2	0	3	2	2	0	1	6	0	0	0	2	2	0	0	4	0
Scottish National Party (SNP)	0	0	0	0	0	0	0	0	0	0	0	0	0	0	0	0	0	0
Plaid Cymru	0	0	0	0	0	0	0	0	0	0	0	0	0	0	0	0	0	0
Green	0	0	0	2	0	0	0	1	0	0	0	0	1	0	0	0	1	0
Some other party	1	1	0	0	1	0	0	0	3	0	0	0	1	1	0	1	1	0
Would not vote	6	4	25	8	6	4	3	7	6	10	0	3	4	5	31	4	10	4
Don't know	11	11	18	9	15	4	10	9	5	13	5	11	12	11	14	8	16	20
Refused	1	1	0	0	1	0	0	0	0	0	0	0	2	1	0	0	1	13

Now imagine that at the next UK general election the only parties that could realistically win in your area were Reform UK or Labour, although other candidates and parties would still be on the ballot. How do you think you would vote in this situation?

[Shown to a random third of respondents; N=332]

Reform UK	56	56	33	61	46	51	57	56	55	56	51	36	58	54	58	59	54	42
Labour	23	22	52	13	20	40	31	23	18	15	30	55	19	23	35	20	22	50
Conservative	4	3	13	2	5	3	4	2	9	8	4	3	1	7	7	5	1	0
Liberal Democrat	1	2	0	2	3	1	0	2	0	0	0	0	1	2	0	1	2	0
Scottish National Party (SNP)	0	0	0	2	0	0	0	0	3	0	0	0	0	1	0	0	1	0
Plaid Cymru	0	0	0	0	0	0	0	0	0	0	0	0	0	0	0	0	0	0
Green	0	0	0	0	0	0	0	0	0	0	0	0	0	0	0	0	0	0
Some other party	0	0	0	0	0	0	0	0	0	0	0	0	0	0	0	0	0	0
Would not vote	2	2	2	7	2	0	0	0	0	1	5	0	4	0	0	1	5	0
Don't know	13	13	0	14	23	2	8	17	14	20	4	5	16	11	0	12	15	6
Refused	1	1	0	0	0	2	1	0	0	0	4	2	0	1	0	0	0	3

Fieldwork: 13th - 27th March 2025





Now imagine that at the next UK general election the only parties that could realistically win in your area were the Green Party or Labour, although other candidates and parties would still be on the ballot. How do you think you would vote in this situation?

[Shown to a random third of respondents; N=341]

Labour	36	7	97	19	20	30	41	22	39	41	29	38	49	56	36	31
Reform UK	21	0	0	3	51	19	19	25	19	19	21	22	17	15	19	20
Green	18	34	1	35	19	24	17	18	19	17	23	23	15	14	15	22
Conservative	4	40	0	0	1	8	2	10	2	2	6	0	0	0	8	3
Liberal Democrat	2	0	0	23	1	0	2	3	2	2	0	2	3	0	5	2
Scottish National Party (SNP)	1	0	0	0	0	0	0	1	0	0	1	0	0	0	0	1
Plaid Cymru	0	0	0	0	0	0	0	0	0	0	0	0	0	0	0	0
Some other party	0	0	0	0	0	0	0	0	0	0	0	0	0	0	0	0
Would not vote	6	2	0	15	7	9	4	10	8	4	6	5	12	9	5	8
Don't know	11	17	1	4	1	9	13	10	10	13	11	10	3	6	13	12
Refused	1	0	1	0	1	1	2	1	1	2	1	1	0	0	0	1

Do you have a positive or negative opinion of the following people and politicians?

and politicians?																	
Keir Starmer																	
	Very negative	30	34	6	34	51	35	27	33	29	27	36	31	24	16	29	33
	Fairly negative	26	39	8	40	28	28	23	25	30	23	26	29	40	18	25	30
	TOTAL NEGATIVE	56	73	14	74	79	63	50	58	59	50	62	60	64	34	54	63
	Neither positive nor negative	21	14	22	18	14	19	25	22	23	25	20	20	19	14	27	19
	Fairly positive	13	13	27	7	7	16	10	17	10	10	14	13	15	17	11	13
	Very positive	9	0	37	1	1	2	15	2	7	15	2	6	3	35	8	5
	TOTAL POSITIVE	22	13	64	8	8	18	25	19	17	25	16	19	18	52	19	18
	I don't know this person	1	0	0	0	0	0	0	0	0	0	1	0	0	0	0	1
Volodymyr Zelenskyy			=				="									='	
	Very negative	7	5	4	8	8	5	7	5	7	7	7	5	2	6	7	6
	Fairly negative	8	5	7	5	10	9	7	7	7	7	8	11	9	15	6	8
	TOTAL NEGATIVE	15	10	11	13	18	14	14	12	14	14	15	16	11	21	13	14
	Neither positive nor negative	27	25	34	23	24	26	25	29	23	25	26	22	30	30	28	26
	Fairly positive	31	24	30	37	33	29	34	29	32	34	28	23	32	24	33	30
	Very positive	22	33	17	27	22	28	22	28	25	22	27	27	22	21	19	27
	TOTAL POSITIVE	53	57	47	64	55	57	56	57	57	56	55	50	54	45	52	57
	I don't know this person	6	7	6	0	3	3	5	2	6	5	5	11	5	3	7	4
Vladimir Putin			=				="									='	
	Very negative	70	67	45	93	79	79	68	77	75	68	78	76	73	53	71	78
	Fairly negative	13	13	13	6	13	12	13	11	13	13	13	10	19	14	15	12
	TOTAL NEGATIVE	83	80	58	99	92	91	81	88	88	81	91	86	92	67	86	90
	Neither positive nor negative	11	8	29	1	6	6	14	10	9	14	6	10	8	14	9	8
	Fairly positive	4	6	12	0	2	2	5	1	2	5	2	2	1	15	3	1
	Very positive	1	0	2	0	0	1	1	1	0	1	1	1	0	4	1	1
	TOTAL POSITIVE	5	6	14	0	2	3	6	2	2	6	3	3	1	19	4	2
	I don't know this person		7	0	0		0	0	0					0	0		0





		Pol	litical Attenti	on	Ge	nder		Αç	je		Social	Grade		Region in	n England			Country		E	ducatio	n
	Total	Low (0-2)	Medium (3- 7)	High (8- 10)	Male	Female	18-24	25- 49	50- 64	65+	ABC1	C2DE	North	Midlands	London	Rest of South	England	Wales	Scotland	Low	Med	High
Weighted Sample	965	175	584	205	500	465	77	420	257	211	456	509	290	132	110	233	765	42	157	383	366	216
Unweighted Sample	965	72	648	245	478	487	25	352	326	262	479	486	300	148	88	257	793	37	135	399	328	238
•	%	%	%	%	%	%	%	%	%	%	%	%	%	%	%	%	%	%	%	%	%	%

Now imagine that at the next UK general election the only parties that could realistically win in your area were the Green Party or Labour, although other candidates and parties would still be on the ballot. How do you think you would vote in this situation?

[Shown to a random third of respondents; N=341]

,																						
Labour	36	26	32	53	41	31	55	43	30	23	41	31	34	42	64	31	39	29	24	23	40	52
Reform UK	21	5	23	26	28	13	26	19	20	24	18	23	15	24	10	18	17	47	30	29	18	11
Green	18	21	19	13	14	22	7	14	29	18	17	19	27	14	15	15	19	19	12	20	15	21
Conservative	4	0	6	3	6	2	11	4	4	3	5	3	0	8	3	5	3	0	11	3	4	7
Liberal Democrat	2	3	3	1	2	2	0	1	4	4	3	2	1	2	0	5	2	0	4	3	3	0
Scottish National Party (SNP)	1	0	1	0	1	0	0	0	1	1	1	0	0	0	3	0	0	0	1	1	1	0
Plaid Cymru	0	0	0	0	0	0	0	0	0	0	0	0	0	0	0	0	0	0	0	0	0	0
Some other party	0	0	0	1	0	0	0	0	1	0	0	0	0	0	0	0	0	0	1	0	0	0
Would not vote	6	13	7	0	4	8	0	3	6	14	6	6	12	3	2	5	7	0	6	5	9	3
Don't know	11	31	9	3	2	19	0	15	6	11	7	14	8	6	2	22	11	6	11	16	8	6
Refused	1	0	1	1	0	1	0	2	0	1	1	1	2	2	0	0	1	0	0	1	2	0

Do you have a positive or negative opinion of the following people and politicians?

and politicians?																							
Keir Starmer																							
	Very negative	30	27	33	26	30	31	22	24	31	45	23	37	33	26	13	25	26	38	48	39	27	21
	Fairly negative	26	39	26	14	22	30	15	24	30	28	24	27	27	30	14	28	26	27	25	28	22	29
	TOTAL NEGATIVE	56	66	59	40	52	61	37	48	61	73	47	64	60	56	27	53	52	65	73	67	49	50
	Neither positive nor negative	21	23	23	13	21	21	10	24	24	16	23	19	25	23	12	24	22	16	15	21	21	19
	Fairly positive	13	7	13	18	13	13	16	15	12	9	14	12	11	13	16	17	14	19	6	10	13	18
	Very positive	9	2	5	28	14	4	36	12	3	2	15	4	5	7	44	6	11	0	2	2	16	11
	TOTAL POSITIVE	22	9	18	46	27	17	52	27	15	11	29	16	16	20	60	23	25	19	8	12	29	29
	I don't know this person	1	2	0	0	0	1	0	1	0	0	1	0	0	1	0	0	0	0	3	0	1	0
Volodymyr Zelenskyy		-				-		-			-			-				=			=		
	Very negative	7	10	6	6	6	7	0	9	5	6	7	7	5	5	9	8	6	8	9	8	5	7
	Fairly negative	8	3	9	9	9	7	7	9	9	4	7	8	9	9	5	6	8	20	5	6	8	10
	TOTAL NEGATIVE	15	13	15	15	15	14	7	18	14	10	14	15	14	14	14	14	14	28	14	14	13	17
	Neither positive nor negative	27	21	27	32	31	24	35	28	24	28	29	26	24	16	37	31	27	21	31	29	27	26
	Fairly positive	31	24	32	32	32	29	40	29	29	32	29	32	27	40	27	31	31	25	32	30	31	31
	Very positive	22	23	23	20	20	24	9	17	30	27	22	22	27	25	13	22	23	20	18	22	23	21
	TOTAL POSITIVE	53	47	55	52	52	53	49	46	59	59	51	54	54	65	40	53	54	45	50	52	54	52
	I don't know this person	6	18	4	1	2	9	8	8	3	3	6	5	8	5	8	2	6	6	5	6	7	5
Vladimir Putin		_				_		_						_				_			_		
	Very negative	70	83	73	52	63	78	38	60	82	88	64	76	77	79	31	72	69	67	76	81	66	61
	Fairly negative	13	9	14	15	15	11	19	17	10	6	14	12	11	8	9	15	12	24	17	9	15	17
	TOTAL NEGATIVE	83	92	87	67	78	89	57	77	92	94	78	88	88	87	40	87	81	91	93	90	81	78
	Neither positive nor negative	11	5	9	22	13	8	32	14	6	3	14	8	8	11	36	8	12	6	4	7	13	13
	Fairly positive	4	1	3	9	6	2	11	6	1	2	5	3	3	1	18	3	4	3	2	1	5	7
	Very positive	1	0	1	1	1	1	0	2	0	0	1	0	1	0	3	1	1	0	1	0	1	1
	TOTAL POSITIVE	5	1	4	10	7	3	11	8	1	2	6	3	4	1	21	4	5	3	3	_ 1	6	8
	I don't know this person	1	2	1	0	1	0	0	2	1	0	1	1	0	1	4	0	1	0	1	1	0	1





		Eth	nicity		House	Tenure			,	Savings An	nount			Religion		Но	use Ter	ıure
	Total	White	Minority Ethnic	Under 20,000	20,000 - 39,999	40,000 - 69,999	70,000+	than	£5,000 - £19,999	£20,000 - £49,999	£50,000 - £99,999	£100,000 and above	None	Christian	Other	Own	Rent	Other
Weighted Sample	965	884	66	203	280	230	104	383	109	71	38	67	509	378	35	534	340	74
<b>Unweighted Sample</b>	965	884	62	220	270	204	111	367	109	78	42	63	473	413	35	560	335	54
	%	%	%	%	%	%	%	%	%	%	%	%	%	%	0/2	%	%	0/2

Now imagine that at the next UK general election the only parties that could realistically win in your area were the Green Party or Labour, although other candidates and parties would still be on the ballot. How do you think you would vote in this situation?

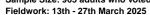
[Shown to a random third of respondents; N=341]

Labour	36	32	76	25	32	50	55	32	48	38	48	68	39	31	49	39	31	33
Reform UK	21	22	6	19	24	17	18	22	24	16	8	7	21	22	11	13	29	31
Green	18	19	15	22	12	18	18	18	21	16	7	10	15	23	29	21	12	35
Conservative	4	5	0	1	2	8	3	4	0	2	26	0	5	4	0	6	2	0
Liberal Democrat	2	3	0	4	3	2	0	1	1	6	0	0	3	2	0	3	2	0
Scottish National Party (SNP)	1	0	4	0	2	0	0	1	0	3	0	0	0	1	0	1	0	0
Plaid Cymru	0	0	0	0	0	0	0	0	0	0	0	0	0	0	0	0	0	0
Some other party	0	0	0	0	0	0	0	0	0	0	0	0	0	0	0	0	0	0
Would not vote	6	7	0	10	9	1	2	7	0	6	11	12	7	6	0	6	8	0
Don't know	11	12	0	17	14	5	3	13	4	13	0	4	9	11	11	11	14	0
Refused	1	1	0	2	2	0	0	1	2	0	0	0	1	1	0	0	2	0

Do you have a positive or negative opinion of the following people

and politicians?																			
Keir Starmer		_												_					
	Very negative	30	31	18	35	30	23	17	31	19	22	31	12	30	32	33	28	33	39
	Fairly negative	26	27	16	31	26	23	24	28	30	32	24	17	28	25	18	26	29	10
	TOTAL NEGATIVE	56	58	34	66	56	46	41	59	49	54	55	29	58	57	51	54	62	49
	Neither positive nor negative	21	21	19	20	24	20	19	20	23	26	26	9	21	21	11	21	20	25
	Fairly positive	13	12	20	11	12	12	27	15	18	15	3	11	13	14	9	13	12	21
	Very positive	9	8	27	2	6	21	13	6	10	4	16	51	8	7	29	11	5	5
	TOTAL POSITIVE	22	20	47	13	18	33	40	21	28	19	19	62	21	21	38	24	17	26
	I don't know this person	1	1	0	0	1	0	0	0	0	0	0	0	0	1	0	1	0	0
Volodymyr Zelenskyy		-			-				='					-			=		
	Very negative	7	7	9	6	7	6	8	8	3	9	5	1	6	7	10	5	9	9
	Fairly negative	8	8	10	9	8	5	10	8	9	14	11	4	7	8	10	8	6	13
	TOTAL NEGATIVE	15	15	19	15	15	11	18	16	12	23	16	5	13	15	20	13	15	22
	Neither positive nor negative	27	27	30	25	24	35	19	25	26	18	24	46	27	28	29	28	26	24
	Fairly positive	31	30	33	32	30	31	35	34	31	28	39	33	33	29	9	33	29	26
	Very positive	22	22	13	21	24	16	27	20	28	23	21	16	21	23	42	25	20	18
	TOTAL POSITIVE	53	52	46	53	54	47	62	54	59	51	60	49	54	52	51	58	49	44
	I don't know this person	6	6	5	7	6	7	2	6	2	7	0	0	6	6	0	3	10	10
Vladimir Putin		-			-				='					-			=		
	Very negative	70	74	25	74	75	59	64	69	80	73	67	39	74	71	49	73	67	76
	Fairly negative	13	13	20	13	17	9	18	17	11	14	16	10	12	13	18	12	14	12
	TOTAL NEGATIVE	83	87	45	87	92	68	82	86	91	87	83	49	86	84	67	85	81	88
	Neither positive nor negative	11	9	27	9	5	20	12	10	5	3	8	33	11	9	24	11	12	6
	Fairly positive	4	3	20	3	2	8	6	3	4	4	9	16	2	6	0	4	4	3
	Very positive	1	0	5	1	0	1	1	1	0	2	0	1	0	0	9	1	1	3
	TOTAL POSITIVE	5	3	25	4	2	9	7	4	4	6	9	17	2	6	9	5	5	6
	I don't know this person	1	1	2	0	1	2	0	1	0	5	0	1	1	1	0	0	2	0

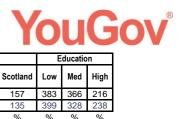




13



			Westn	ninster	VI	Vote in	n 2019	Vote in	2017	Labia-	NotLab19 -	Seats Wilele	D. d	- Di	Past vo	te 2016
	Total	Con	Lab	Lib Dem	Ref UK	Con	Lab	Con	Lab	Lab24 (Labour	Lab24 (Labour Joiner)	Labour won, Reform	Red Wall	Blue Wall	Remain	Leav
Weighted Sample		68	219	43	382	257	384	200	380	384	377	183	71	59	266	477
Unweighted Sample	965	69	200	49	403	297	399	243	403	399	418	180	74	62	283	526
	%	%	%	%	%	%	%	%	%	%	%	%	%	%	%	%
Elon Musk						i										
Very negative		43	24	76	48	50	42	44	47	42	51	48	48	32	42	49
Fairly negative		22	21	18	17	23	18	24	20	18	21	24	30	13	21	21
TOTAL NEGATIVE		65	45	94	65	73	60	68	67	60	72	72	78	45	63	70
Neither positive nor negative Fairly positive	15 14	13 20	13 27	3 2	16 14	15 9	16 17	16 11	18 12	16 17	14 8	11 13	15 5	18 20	20 13	13 12
Very positive	5	20	12	0	4	4	5	4	2	5	3	3	3	17	3	3
TOTAL POSITIVE		22	39	2	18	13	22	15	14	22	11	16	8	37	16	15
I don't know this person	2	0	2	1	1	0	2	0	2	2	2	0	0	0	I 1	2
Donald Trump	-	U	_	,	' '	0	2	O	_	_	2	O	U	O		
Very negative	46	37	31	88	43	47	43	44	49	43	48	55	51	40	48	47
Fairly negative	17	16	13	0	21	19	15	18	17	15	22	14	20	12	14	20
TOTAL NEGATIVE		53	44	88	64	66	58	62	66	58	70	69	71	52	62	67
Neither positive nor negative		24	14	4	13	15	16	19	15	16	13	13	21	3	16	14
Fairly positive	13	18	17	8	14	13	14	13	13	14	12	15	7	13	14	12
Very positive	10	5	25	0	9	6	12	6	6	12	6	3	1	32	7	7
TOTAL POSITIVE	23	23	42	8	23	19	26	19	19	26	18	18	8	45	21	19
I don't know this person	0	0	0	0	0	0	0	0	0	0	0	0	0	0	0	0
ligel Farage		_				_									_	
Very negative	7	9	8	8	2	3	8	3	8	8	4	10	11	4	10	5
Fairly negative	13	19	16	22	7	11	14	14	14	14	12	10	7	12	19	10
TOTAL NEGATIVE		28	24	30	9	14	22	17	22	22	16	20	18	16	29	15
Neither positive nor negative		44	46	44	24	31	37	37	31	37	34	35	32	52	39	33
Fairly positive		18	25	26	44	37	30	35	32	30	34	30	35	25	24	36
Very positive	11	5	3	0	24	18	9	13	11	9	15	11	7	7	5	15
TOTAL POSITIVE		23	28	26	68	55	39	48	43	39	49	41	42	32	29	51
I don't know this person	2	5	2	0	0	0	2	0	4	2	2	4	8	0	2	1
Which of these do you think are the most important issues facing																
the UK at this time? Please tick up to three.				40	1	l									1	
Immigration & Asylum	59	59	35	49	77	73	55	71	59	55	70	59	64	52	59	69
The economy	48	58	45	41	47	47	43	45	45	43	50	43	57	45	45	47
Health	34	31	37	40	31	35	40	37	39	40	34	38	31	28	38	35
Crime	24	20	26	13	24	23	25 23	26	23	25	22	22	27	25	22	24
Welfare benefits	22 22	10	17	42 24	25	22	23 19	20	23 20	23	23 30	32 17	29 11	13	20	25
Defence and security		29 9	19 24		23 17	32	19	35		19		17 21		22	21	25 16
Housing Tax	19 13	24	20	23 12	10	13 7	14	10 9	18 11	18 14	14 9	13	16 15	13 27	17 13	9
Pensions	11	11	5	20	14	16	12	13	15	12	13	10	15	9	15	12
The environment & climate change	9	11	5 11	7	6	7	8	6	7	8	9	6	2	9 10	7	10
Education	8	2	18	9	3	3	9	3	6	9	3	8	8	21	8	4
Education	U					3	8	3 4	6	8	3 5	8 5	1	12	11	4
	7	12	a	- 2												
Britain leaving the EU	7 6	13	9 10	3	5 3											
Britain leaving the EU Family life & childcare	6	7	10	3	3	3	9	3	6	9	3	12	4	3	8	4
Britain leaving the EU Family life & childcare Transport	6 2	7 2	10 2	3 5	3 1	3 2	9 2	3 2	6 1	9 2	3 2	12 1	4 1	3 9	8 1	4 2
Britain leaving the EU Family life & childcare	6	7	10	3	3	3	9	3	6	9	3	12	4	3	8	4



Fleidwork: 13th - 27th March 2025		Po	litical Attention	on	Gei	nder		Ag	е	I	Social	Grade		Region in	n England			Country		E	ducatio	n
	Total	Low (0-2)	Medium (3-	High (8-		Female	18-24	25-	50-	65+			North	Midlands	London	Rest of	England	Wales	Scotland	Low	Med	High
Walnested Commis		175	7) 584	<b>10)</b> 205		465		<b>49</b> 420	64					132	110	South	, ,	42		383		
Weighted Sample Unweighted Sample		72	648	245	500 478	487	77 25	352	_	211 262	456 479	509 486	290 300	148	88	233 257	765 793	37	157 135	399		216 238
onweighted dample	%	%	%	%	%	%	%	%	%	%	%	%	%	%	%	%	%	%	%	%	%	%
Elon Musk	70	70	70	70	70	70	70	70	70	70	70	70	70	70	70	70	70	70	70	70	70	70
Very negative	44	48	45	36	36	51	26	32	55	60	39	48	49	46	20	44	43	60	42	51	40	37
Fairly negative		26	22	10	21	20	16	22		18	21	20	21	22	8	24	20	17	22	20	19	23
TOTAL NEGATIVE		74	67	46	57	71	42	54		78	60	68	70	68	28	68	63	77	64	71	59	60
Neither positive nor negative		15	17	10	14	16	9	18		13	14	16	15	18	11	18	16	10	12	18	10	17
Fairly positive		6	12	29	21	7	35	18	7	7	18	11	9	7	45	10	14	12	17	7	22	14
Very positive		1	3	15	8	2	13	7	2	2	8	3	3	6	15	3	5	1	5	2	7	7
TOTAL POSITIVE		7	15	44	29	9	48	25	9	9	26	14	12	13	60	13	19	13	22	9	29	21
I don't know this person		5	1	1	0	3	0	3	0	0	2	1	3	1	1	0	I 1	0	3	2	2	1
Donald Trump			· ·	•		-		-	-	٠,	_	- 1		•	•		•		_	. –	_	-
Very negative	46	57	47	34	36	57	41	40	51	55	39	52	53	49	15	48	46	56	47	49	45	43
Fairly negative		18	18	11	17	17	13	15		20	19	15	18	14	12	19	17	11	20	18	14	20
TOTAL NEGATIVE		75	65	45	53	74	54	55		75	58	67	71	63	27	67	63	67	67	67	59	63
Neither positive nor negative		14	15	12	15	13	3	15		16	13	15	13	20	7	13	14	18	15	17	12	13
Fairly positive		8	13	16	16	10	14	18	11	5	14	12	11	10	21	14	14	12	10	12	13	15
Very positive		2	6	27	15	4	29	12	5	4	14	6	4	6	43	6	11	3	8	4	17	8
TOTAL POSITIVE		10	19	43	31	14	43	30	16	9	28	18	15	16	64	20	25	15	18	16	30	23
I don't know this person		0	0	0	0	0	0	0	0	0	0	0	0	1	0	0	0	0	0	0	0	0
Nigel Farage	٠	U	O	O		O	v	U	U	٠,	O	U			O	O		U	O	U	U	U
Very negative	7	13	6	4	5	9	8	8	6	6	7	7	<b>l</b> 11	6	2	8	8	5	5	8	6	6
Fairly negative		13	13	14	11	15	13	15		11	, 15	11	12	13	8	13	12	17	19	9	14	20
TOTAL NEGATIVE		26	19	18	16	24	21	23		17	22	18	23	19	10	21	20	22	24	17	20	26
Neither positive nor negative		41	36	39	40	34	59	38		31	37	37	33	38	53	39	39	34	30	35	40	37
Fairly positive		18	33	30	30	29	13	27		37	31	28	31	32	21	26	28	34	34	31	28	30
Very positive		8	33 11	13	13	8	7	8	14			14	9	11	14	13	11	10	8	16	9	5
TOTAL POSITIVE		26	44	43	43	37	20	35		51	38	42	40	43	35	39	39	44	42	47	37	<b>35</b>
I don't know this person		8	1	0	0	4	0	4	1	1		2	40	1	2	0	2	0	42	2	3	2
I don't know this person	2	٥	I	U	U	4	U	4	'	' I	2	2	4	'	2	U		U	4	2	3	2
Which of these do you think are the most important issues facing the UK at this time? Please tick up to three.																						
Immigration & Asylum	59	54	64	52	64	54	26	53	73	68	54	64	63	65	36	60	58	47	68	69	54	51
The economy	48	51	47	46	51	44	47	52	49	38	49	46	47	53	42	48	48	62	44	45	43	59
Health	34	35	36	30	30	39	30	29	37	44	36	33	32	27	34	30	31	58	45	36	35	31
Crime	24	16	27	20	23	24	24	23	22	27	21	26	25	32	31	21	26	15	17	23	24	24
Welfare benefits	22	19	23	19	20	24	8	19	28	24	18	25	24	20	12	19	20	34	25	25	21	17
Defence and security	22	19	21	29	25	19	22	15	31	26	22	22	21	19	23	23	21	16	27	23	25	15
Housing		25	16	21	16	22	40	21		12	17	20	22	11	21	20	19	26	14	16	18	25
Tax		5	12	22	17	9	17	18	9	7	16	11	13	13	28	9	14	4	11	10	15	14
Pensions		13	12	7	11	12	4	6	9	26	10	12	11	12	10	13	11	7	11	16	10	5
The environment & climate change	9	16	8	6	7	10	16	8	11	6	11	7	7	8	12	12	9	6	7	8	7	13
Education	8	10	5	12	7	8	30	10	1	3	11	5	7	4	15	9	8	9	6	2	12	9
Britain leaving the EU	7	6	6	9	7	6	14	7	4	7	7	7	5	4	14	6	6	3	9	6	9	6
Family life & childcare	6	9	5	6	4	8	14	9	2	2	9	3	9	7	6	5	7	3	2	3	6	9
Transport	2	0	1	4	2	1	0	2	1	2	2	1	1	2	4	2	2	0	1	1	2	2
None of these	0	0	0	0	0	0	0	0	0	0	0	0	0	0	0	1	0	0	0	0	0	0
Don't know	-	4	1	1	1	1	0	3	0	0	1	2	0	0	1	3	I 1	0	2	1	2	0
Don t know	'	I 4	1	1	ı '	'	U	3	U	U	1	2	ı	U	1	3	I '	U	2	' '	2	U



		Eth	nicity		House	Tenure			,	Savings An	nount			Religion		Но	ouse Te	nure
	Total	White	Minority Ethnic	Under 20,000	20,000 - 39,999	40,000 - 69,999	70,000+	than	£5,000 - £19,999	£20,000 - £49,999	£50,000 - £99,999	£100,000 and above	None	Christian	Other	Own	Rent	Othe
•	965	884	66	203	280	230	104	383	109	71	38	67	509	378	35	534		74
Unweighted Sample	965	884	62	220	270	204	111	367	109	78	42	63	473	413	35	560		
Elon Musk	%	%	%	%	%	%	%	%	%	%	%	%	%	%	%	%	%	%
Very negative	44	46	21	45	46	35	36	42	42	38	31	32	48	42	41	46	43	41
Fairly negative	21	21	11	22	19	21	23	19	29	27	26	8	22	19	13	21	18	35
TOTAL NEGATIVE	65	67	32	67	65	56	59	61	71	65	57	40	70	61	54	67	61	76
, ,	15	15	15	12	18	12	17	17	13	10	26	6	14	15	19	14	17	6
· · · · · · · · · · · · · · · · · · ·	14	13	31	15	11	23	13	15	12	21	9	41	13	15	20	13	17	11
Very positive	5	4	20	3	3	8	11	6	4	3	8	13	3	5	8	5	4	7
TOTAL POSITIVE	19	17	51	18	14	31	24	21	16	24	17	54	16	20	28	18	21	18
I don't know this person	2	2	2	3	3	1	0	2	0	1	0	0	0	3	0	2	1	0
Donald Trump		_,		-				-					-					
Very negative	46	49	17	47	48	38	43	46	49	51	31	22	52	42	39	45	46	65
, , ,	17	17	14	16	21	13	18	16	21	14	23	14	17	19	7	18	17	12
TOTAL NEGATIVE	63	66	31	63	69	51	61	62	70	65	54	36	69	61	46	63	63	77
Neither positive nor negative	14	14	10	15	16	12	12	14	9	13	23	7	13	14	15	16	12	10
Fairly positive	13	11	34	16	9	16	17	16	13	16	9	6	9	17	29	10	19	3
Very positive	10	9	25	7	5	21	10	7	8	6	14	52	8	8	10	11	7	11
TOTAL POSITIVE	23	20	59	23	14	37	27	23	21	22	23	58	17	25	39	21	26	14
I don't know this person	0	0	0	0	0	0	0	0	0	0	0	0	0	0	0	0	0	0
Nigel Farage																		
Very negative	7	7	4	6	6	11	4	8	7	4	6	3	9	4	14	6	7	17
Fairly negative	13	14	10	9	16	11	17	14	12	16	14	6	15	12	11	15	9	24
TOTAL NEGATIVE	20	21	14	15	22	22	21	22	19	20	20	9	24	16	25	21	16	41
Neither positive nor negative	37	37	41	37	29	47	34	32	40	32	28	65	39	35	21	38	35	36
Fairly positive	30	30	28	27	35	21	36	30	33	31	44	20	24	36	34	31	29	18
Very positive	11	11	14	18	9	8	8	12	9	15	8	6	10	10	20	8	17	6
TOTAL POSITIVE	41	41	42	45	44	29	44	42	42	46	52	26	34	46	54	39	46	24
I don't know this person	2	2	4	3	4	2	0	3	0	2	0	0	2	3	0	2	2	0
Which of these do you think are the most important issues facing the UK at this time? Please tick up to three.																		
Immigration & Asylum	59	61	46	62	63	47	60	56	60	70	58	49	61	57	62	62	59	44
The economy	48	47	63	43	52	44	58	47	51	56	58	38	49	47	49	49	45	51
Health	34	36	22	32	34	38	31	30	37	31	32	39	32	39	33	36	32	30
Crime	24	24	15	21	24	24	18	26	23	11	27	23	21	28	18	24	22	29
Welfare benefits	22	22	22	29	23	18	12	22	20	19	19	14	21	22	27	17	31	17
Defence and security	22	23	9	25	18	22	23	21	24	21	17	29	19	26	6	25	17	26
Housing	19	18	34	24	22	17	11	23	13	16	17	9	22	14	26	10	28	38
Tax		12	22	8	8	23	22	12	16	19	13	27	13	11	15	15	10	10
Pensions	11	12	1	12	10	8	6	8	15	10	14	11	8	16	8	13	10	4
The environment & climate change	9	9	12	11	12	7	6	10	6	8	5	10	8	10	6	10	8	3
Education	8	8	5	6	5	14	10	8	7	8	4	19	9	6	6	9	3	18
Britain leaving the EU	7	7	2	3	4	11	10	5	9	7	4	19	8	6	10	8	5	1
Family life & childcare	6	5	13	5	6	7	10	8	2	2	10	4	6	5	12	6	5	9
Transport	2	1	2	1	1	2	2	1	1	2	2	5	1	2	4	2	1	0
None of these	0	0	0	Ö	0	0	0	Ö	0	0	0	0	Ö	0	0	0	1	0
Don't know	1	1	2	0	1	1	1	1	0	1	3	0	2	1	0	0	2	4
DOLLKIOW	'	'	2		'	1	'	ı '	U	'	3	U	I <sup>2</sup>	1	U	U	2	4

Fieldwork: 13th - 27th March 2025



			West	minster \	/I	Vote in	n 2019	Vote in	2017	Lab19 -	NotLab19 -	Labour won.	Red	Blue	Past vot	e 2016
	Total	Con	Lab	Lib Dem	Ref UK	Con	Lab	Con	Lab	(Labour	Lab24 (Labour Joiner)	Reform	Wall	Wall	Remain	Leave
Weighted Sample	965	68	219	43	382	257	384	200	380	384	377	183	71	59	266	477
<b>Unweighted Sample</b>	965	69	200	49	403	297	399	243	403	399	418	180	74	62	283	526
	%	%	%	%	%	%	%	%	%	%	%	%	%	%	%	%
ca ara tha mact																

When it comes to the economy, which of these are the most important issues facing the UK? Please tick up to two.

[Shown to those who chose 'the economy' as one of their top three issues; N=444]

Cost of living	71	64	66	70	72	61	66	57	70	66	68	74	79	50	67	69
Energy costs	35	31	32	53	35	38	34	34	41	34	36	29	37	13	27	46
Inflation	24	49	27	17	20	27	23	23	20	23	22	30	15	37	25	22
Economic growth	22	32	19	9	24	33	21	34	19	21	30	17	21	35	25	22
Inequality/poverty	10	3	10	25	13	7	10	8	10	10	7	9	13	5	10	8
Wages	8	1	12	3	7	5	10	10	9	10	8	6	10	7	11	9
Unemployment	6	3	9	15	6	4	8	6	5	8	4	6	5	9	6	3
Run-down local high streets	6	8	4	6	6	10	4	8	6	4	9	4	2	4	5	7
Interest rates	5	2	6	0	6	4	8	4	9	8	5	11	2	19	6	4
Local job availability/security	3	2	4	0	2	2	4	3	3	4	2	1	4	0	3	2
Opportunities for young people	3	0	8	0	2	3	4	3	4	4	2	3	0	11	3	3
Other [See Tab 1]	1	0	1	0	2	2	1	1	1	1	1	2	0	4	0	2
Don't know	1	0	0	0	0	0	2	3	0	2	0	0	0	0	2	0

When it comes to health, which of these are the most important issues facing the UK? Please tick up to two.

[Shown to those who chose 'health' as one of their top three issues; N=340]

Hospital waiting lists	42	74	29	35	38	41	40	43	39	40	41	42	46	50	43	41
GP waiting times	33	28	33	25	36	37	28	45	30	28	37	35	33	41	43	28
A&E waiting times	28	20	33	24	28	26	31	25	29	31	28	22	30	8	27	28
Shortages of healthcare professionals	27	27	32	36	15	29	29	24	25	29	27	31	45	5	27	27
Access to dentistry	18	5	17	14	24	14	20	14	23	20	12	17	18	35	16	20
Quality of care	13	27	15	24	10	11	12	7	11	12	12	18	7	17	11	11
Ambulance waiting times	12	15	12	15	15	10	9	14	10	9	13	13	14	3	13	12
Hospital closures / lack of local hospital	8	0	9	0	8	9	7	11	7	7	11	5	0	17	3	13
Social care costs	7	0	9	26	8	10	7	10	7	7	10	5	2	3	8	9
Free prescriptions	3	0	5	0	2	0	6	0	5	6	0	1	0	0	5	2
Other [See Tab 2]	1	0	0	0	4	0	3	0	3	3	0	1	0	0	1	1
Don't know	1	0	Ω	Ω	3	4	1	1	1	1	3	4	0	6	Ο	1

When it comes to immigration, which of these are the most important issues facing the UK? Please tick up to two.

[Shown to those who chose 'immigration' as one of their top three issues; N=604]

People arriving illegally in the UK on 'small boats'	77	77	66	75	80	76	77	79	79	77	77	77	74	64	78	78
Asylum seekers in hotels	44	58	28	46	49	46	43	44	43	43	46	49	44	30	45	46
The overall amount of legal migration being too high	42	40	45	56	42	49	36	42	44	36	51	45	50	40	41	43
Lack of integration among existing migrants	18	6	31	9	18	16	20	19	16	20	13	9	15	44	20	13
The overall amount of legal migration being too low	1	0	3	0	0	0	2	0	1	2	0	0	0	3	1	1
Barriers to asylum seekers and refugees being too strict	1	0	6	0	1	1	2	0	0	2	1	1	2	9	0	1
Other [See Tab 3]	3	2	0	14	2	2	2	3	2	2	2	1	0	6	2	4
Don't know	2	0	2	0	0	1	3	3	2	3	1	2	2	0	2	1



		Pol	litical Attenti	on	Ge	nder		Αg	je		Social	Grade		Region is	n England			Country		Е	ducatio	n
	Total	Low (0-2)	Medium (3- 7)	High (8- 10)	Male	Female	18-24	25- 49	50- 64	65+	ABC1	C2DE	North	Midlands	London	Rest of South	England	Wales	Scotland	Low	Med	High
Weighted Sample	965	175	584	205	500	465	77	420	257	211	456	509	290	132	110	233	765	42	157	383	366	216
<b>Unweighted Sample</b>	965	72	648	245	478	487	25	352	326	262	479	486	300	148	88	257	793	37	135	399	328	238
'	%	%	%	%	%	%	%	%	%	%	%	%	0/2	%	%	%	%	%	%	%	%	0/2

When it comes to the economy, which of these are the most important issues facing the UK? Please tick up to two.

[Shown to those who chose 'the economy' as one of their top three issues; N=444]

Cost of living	71	73	74	58	69	73	75	73	66	70	71	70	70	71	60	66	68	73	86	69	67	76
Energy costs	35	45	34	28	29	43	6	31	38	56	29	41	37	40	19	31	33	24	50	45	32	25
Inflation	24	30	22	25	25	24	38	27	21	16	26	23	27	20	51	25	28	11	9	25	17	32
Economic growth	22	10	23	29	28	13	22	17	29	22	23	20	21	22	23	28	24	3	18	19	27	19
Inequality/poverty	10	9	10	12	10	11	24	9	8	12	9	11	7	4	12	15	10	33	6	10	15	5
Wages	8	3	11	4	8	9	7	12	6	1	10	7	7	11	7	8	8	14	5	6	7	12
Unemployment	6	5	5	11	7	5	6	6	7	4	4	8	7	5	8	3	6	13	6	5	7	7
Run-down local high streets	6	3	5	8	6	5	10	4	8	5	5	6	7	7	0	6	6	5	5	6	6	5
Interest rates	5	6	5	6	6	5	0	8	5	3	8	3	8	5	6	4	6	4	3	3	6	7
Local job availability/security	3	0	3	6	3	2	0	4	2	2	2	3	2	4	8	1	3	0	4	3	3	3
Opportunities for young people	3	5	2	5	3	3	6	3	4	3	3	3	3	6	5	2	3	0	4	2	5	4
Other [See Tab 1]	1	2	1	1	1	1	0	0	0	4	1	1	0	1	0	1	1	6	0	1	1	1
Don't know	1	3	0	0	1	0	0	1	0	0	1	0	0	0	0	3	1	0	0	0	2	0

When it comes to health, which of these are the most important issues facing the UK? Please tick up to two.

[Shown to those who chose 'health' as one of their top three issues; N=340]

Hospital waiting lists	42	34	48	31	41	43	32	40	45	44	41	44	41	29	24	52	40	50	49	43	44	38
GP waiting times	33	31	33	32	35	30	45	26	32	39	28	37	34	35	17	39	33	30	33	32	30	38
A&E waiting times	28	28	25	39	32	25	43	30	26	24	34	23	29	41	35	16	28	26	30	26	28	32
Shortages of healthcare professionals		33	24	28	26	28	25	33	24	23	34	20	26	28	31	27	27	26	26	20	28	37
Access to dentistry	18	13	21	17	16	20	31	16	19	17	16	20	25	12	12	24	21	28	7	21	20	10
Quality of care	13	8	13	17	14	12	25	13	11	11	13	12	17	7	18	10	14	0	14	10	17	11
Ambulance waiting times	12	9	14	6	11	12	0	12	15	12	14	10	10	25	2	8	10	21	14	15	10	8
Hospital closures / lack of local hospital	8	12	6	11	8	8	0	11	6	8	9	7	6	6	11	6	7	11	12	7	10	6
Social care costs	7	0	9	9	5	9	0	7	8	8	8	6	5	2	8	13	8	9	5	7	6	10
Free prescriptions	3	8	2	2	2	3	0	4	1	3	1	5	2	0	12	3	4	0	1	5	2	1
Other [See Tab 2]	1	4	1	1	1	2	0	1	1	3	1	2	0	0	3	1	1	0	4	2	1	1
Don't know	1	4	1	2	3	Λ	Ω	1	4	Λ	Λ	3	1	3	7	0	2	0	Ω	3	1	Ω

When it comes to immigration, which of these are the most important issues facing the UK? Please tick up to two.

[Shown to those who chose 'immigration' as one of their top three issues; N=604]

People arriving illegally in the UK on 'small boats	' <b>77</b>	72	80	70	77	76	71	74	78	80	77	76	76	79	64	77	76	87	78	81	73	73
Asylum seekers in hotel	s <b>44</b>	46	47	34	39	51	10	40	45	53	43	45	49	49	47	35	45	67	38	47	42	42
The overall amount of legal migration being too hig	n <b>42</b>	52	41	39	44	40	32	38	50	40	36	47	43	46	34	44	43	36	39	48	35	40
Lack of integration among existing migrant	s <b>18</b>	2	16	36	24	10	62	20	15	11	25	12	15	11	22	23	17	6	21	7	26	27
The overall amount of legal migration being too lovers.	v 1	0	1	1	1	0	0	1	0	1	1	0	0	1	2	1	1	0	1	0	1	1
Barriers to asylum seekers and refugees being too strice	t 1	0	1	4	2	0	14	2	0	0	2	1	1	0	7	1	2	0	0	0	3	1
Other [See Tab 3	] 3	8	3	1	3	4	0	4	2	5	3	4	2	0	4	3	2	0	9	2	6	2
Don't know	v 2	4	1	0	2	2	0	2	1	2	2	1	2	1	3	3	2	0	0	1	3	0



		Eth	nicity		House	Tenure			,	Savings Am	nount			Religion		Но	use Ter	nure
	Total	White	Minority Ethnic	Under 20,000	20,000 - 39,999	40,000 - 69,999	70,000+	than	£5,000 - £19,999	£20,000 - £49,999	£50,000 - £99,999	£100,000 and above	None	Christian	Other	Own	Rent	Other
Weighted Sample	965	884	66	203	280	230	104	383	109	71	38	67	509	378	35	534	340	74
<b>Unweighted Sample</b>	965	884	62	220	270	204	111	367	109	78	42	63	473	413	35	560	335	54
'	0/_	0/_	0/_	0/_	0/_	0/_	0/_	0/_	0/_	0/_	0/_	0/_	0/_	0/_	0/2	0/_	0/_	0/-

When it comes to the economy, which of these are the most important issues facing the UK? Please tick up to two.

[Shown to those who chose 'the economy' as one of their top three

issues; N=444]

Cost of living	71	70	78	69	71	77	70	70	72	70	58	62	73	70	67	71	70	78
Energy costs		37	18	57	39	26	13	39	17	27	36	24	35	35	29	39	34	11
Inflation	24	23	38	16	25	35	23	25	32	37	36	38	20	33	10	21	31	18
Economic growth	22	21	28	26	17	15	38	21	21	22	36	32	19	21	41	23	23	15
Inequality/poverty	10	10	11	9	8	6	10	12	8	5	0	0	12	9	0	7	9	39
Wages	8	8	11	5	9	11	9	8	12	4	4	2	9	6	11	7	10	7
Unemployment	6	6	3	0	8	3	10	7	4	1	9	11	4	8	11	4	8	8
Run-down local high streets	6	6	2	3	7	5	5	5	4	1	11	2	6	5	11	6	4	10
Interest rates	5	5	8	5	4	8	11	3	18	9	0	1	5	6	6	9	0	0
Local job availability/security		3	2	2	2	3	2	2	2	2	8	10	4	1	5	3	2	3
Opportunities for young people	3	4	0	3	3	4	6	2	5	10	0	10	5	2	5	3	4	3
Other [See Tab 1]	1	1	0	3	1	1	0	1	0	5	3	2	1	1	0	0	1	3
Don't know	1	1	0	0	0	0	0	0	0	0	0	0	1	0	0	1	0	0

When it comes to health, which of these are the most important issues facing the UK? Please tick up to two.

[Shown to those who chose 'health' as one of their top three issues; N=340]

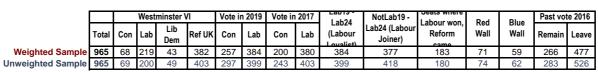
Hospital waiting lists	42	42	52	31	52	41	49	49	54	37	41	25	45	39	58	47	37	42
GP waiting times	33	33	29	35	26	30	43	29	44	44	41	24	30	36	25	30	34	55
A&E waiting times	28	29	15	26	24	33	33	26	19	45	34	53	30	25	19	30	26	23
Shortages of healthcare professionals	27	26	41	25	26	35	13	21	32	25	47	24	25	30	12	33	21	8
Access to dentistry	18	19	7	25	19	14	19	22	8	13	4	26	23	14	13	14	23	24
Quality of care	13	12	22	8	12	18	11	14	12	7	0	28	11	13	29	12	11	16
Ambulance waiting times	12	12	6	15	16	9	8	15	11	15	12	14	12	11	26	12	12	10
Hospital closures / lack of local hospital	8	8	10	10	10	5	8	8	8	3	7	0	8	9	0	7	10	0
Social care costs	7	7	17	7	6	3	18	7	1	9	14	3	7	8	7	8	7	8
Free prescriptions	3	3	0	1	1	5	0	0	4	0	0	4	2	4	0	2	5	0
Other [See Tab 2]	1	1	0	1	2	0	0	1	0	0	0	0	0	2	6	2	1	4
Don't know	1	1	Ω	6	1	Λ	Ω	1	0	0	Ω	0	3	Λ	0	Λ	1	Ω

When it comes to immigration, which of these are the most important issues facing the UK? Please tick up to two.

[Shown to those who chose 'immigration' as one of their top three issues; N=604]

People arriving illegally in the UK on 'small boats'	77	77	64	78	78	76	76	75	79	83	63	68	77	80	67	77	78	63
Asylum seekers in hotels	44	45	32	43	47	46	28	42	39	44	54	34	42	48	59	43	46	45
The overall amount of legal migration being too high	42	41	65	47	40	42	42	38	56	39	38	39	42	41	56	42	44	34
Lack of integration among existing migrants	18	18	8	10	15	22	28	17	20	11	26	32	20	12	11	19	13	35
The overall amount of legal migration being too low	1	1	0	1	0	1	2	1	0	0	4	3	1	0	0	1	0	0
Barriers to asylum seekers and refugees being too strict	1	1	6	0	1	4	2	2	0	0	4	9	0	1	0	2	1	0
Other [See Tab 3]	3	4	0	1	7	2	1	6	0	4	0	8	4	3	0	4	2	6
Don't know	2	1	6	2	2	0	1	1	1	2	0	0	1	2	0	1	2	0

Fieldwork: 13th - 27th March 2025



When it comes to housing, which of these are the most important issues facing the UK? Please tick up to two.

[Shown to those who chose 'housing' as one of their top three issues; N=156]

The availability of social housing/council housing	59	36	39	82	72	80	60	82	69	60	77	44	89	55	66	75
The affordability of home ownership	41	54	37	34	42	41	35	31	32	35	38	42	20	56	47	31
Homelessness	39	25	38	34	30	26	36	36	43	36	28	45	36	6	36	43
High private sector rents	31	18	37	20	34	25	35	24	33	35	26	29	28	<i>4</i> 5	21	33
The quality of housing	17	34	29	25	11	14	15	8	11	15	14	35	26	19	17	9
Over-development / too much housebuilding	2	0	7	0	0	0	5	0	0	5	0	0	0	0	0	0
Other [See Tab 4]	1	0	0	0	2	0	0	0	0	0	0	0	0	12	0	0
Don't know	1	12	Λ	Ω	Λ	1	0	6	Λ	Λ	2	Ω	Λ	Λ	1	- 1

Below are some reasons that other people have put forward in favour of voting for Labour at the next general election. Which do you personally find most convincing? Please choose up to five.

you personally find most convincing: I lease choose up to five.						_										
Labour deserve a longer period of time to fix the mess created by the last government	22	11	37	20	16	22	24	23	24	24	20	28	27	17	21	22
Labour are the party of investing in the NHS	19	11	33	9	14	16	20	17	19	20	17	21	19	22	23	17
Labour winning would stop the Conservatives winning and Kemi Badenoch becoming Prime Minister	17	12	23	18	14	14	17	15	16	17	14	20	22	12	18	15
Keir Starmer has done a good job on the issue of Ukraine	16	24	20	16	12	23	14	25	15	14	17	12	19	20	17	17
Labour are the party of ordinary workers and working people	13	10	23	3	6	8	13	9	10	13	10	12	12	11	13	10
I have always voted Labour	12	8	21	20	7	3	18	2	16	18	4	15	13	15	14	10
I think Keir Starmer is doing a good job as a Prime Minister and want to see him continue in that role	9	3	24	4	2	10	11	9	9	11	8	7	4	12	10	9
I trust Labour to competently manage the economy	7	8	24	0	1	4	10	3	8	10	3	6	2	18	9	5
Labour will invest in new schools	6	2	15	2	5	3	5	2	4	5	3	5	2	19	6	4
Labour will invest in new public transport	6	5	9	4	6	4	7	5	5	7	4	8	8	12	5	5
Labour winning would stop Reform winning and Nigel Farage becoming Prime Minister	6	4	14	13	3	4	7	5	6	7	4	12	7	7	8	5
Labour are making progress on the issue of illegal immigration	5	8	13	3	2	4	7	5	4	7	3	4	2	9	5	5
Labour are the party of action on climate change/clean energy	5	3	12	3	1	2	5	1	4	5	2	3	1	17	3	3
I am happy with their work so far to bring down immigration	3	4	9	0	2	3	5	2	2	5	3	1	3	6	3	2
None of these	14	13	5	10	16	18	12	14	14	12	16	14	19	10	12	14
Not applicable – there is no good reason to consider voting Labour	30	42	1	38	45	39	23	40	28	23	40	27	23	19	27	35





		Pol	litical Attenti	on	Ge	nder		Αg	e		Social	Grade		Region in	n England			Country		Е	ducatio	n
	Total	Low (0-2)	Medium (3- 7)	High (8- 10)	Male	Female	18-24	25- 49	50- 64	65+	ABC1	C2DE	North	Midlands	London	Rest of South	England	Wales	Scotland	Low	Med	High
Weighted Sample	965	175	584	205	500	465	77	420	257	211	456	509	290	132	110	233	765	42	157	383	366	216
Unweighted Sample	965	72	648	245	478	487	25	352	326	262	479	486	300	148	88	257	793	37	135	399	328	238
•	%	%	%	%	%	%	%	%	%	%	%	%	%	%	%	%	%	%	%	%	%	%

When it comes to housing, which of these are the most important issues facing the UK? Please tick up to two.

[Shown to those who chose 'housing' as one of their top three issues; N=156]

The availability of social housing/council housing	59	60	67	39	57	60	12	55	84	96	40	73	59	62	45	55	56	50	82	82	52	41
The affordability of home ownership	41	16	49	48	53	31	58	51	19	13	57	28	26	51	38	56	40	60	37	13	40	72
Homelessness	39	73	27	29	25	50	53	32	32	54	36	41	49	5	36	41	40	21	39	51	38	25
High private sector rents	31	18	36	35	37	27	22	36	37	20	33	31	20	28	42	39	30	70	21	24	36	34
The quality of housing	17	24	11	22	16	18	33	14	13	12	25	11	27	50	8	2	18	0	18	15	16	20
Over-development / too much housebuilding	2	0	0	9	5	0	9	1	0	0	5	0	0	0	17	0	3	0	0	0	6	0
Other [See Tab 4]	1	0	1	0	1	0	0	1	0	0	0	1	0	0	0	2	1	0	0	0	0	2
Don't know	1	Ω	1	Ω	0	4	Λ	Λ	1	Ω	1	4	Λ	Ω	3	1	4	Λ	Ω	^	2	Ω

Below are some reasons that other people have put forward in favour of voting for Labour at the next general election. Which do you personally find most convincing? Please choose up to five.

you personally find most convincing? Please choose up to live.	_						_			_		_				_				_		
Labour deserve a longer period of time to fix the mess created by the last government	22	16	23	25	22	22	25	22	19	23	25	19	25	23	21	23	23	18	15	16	26	26
Labour are the party of investing in the NHS	19	17	19	18	24	13	23	21	19	12	24	14	19	17	21	21	20	11	16	16	19	23
Labour winning would stop the Conservatives winning and Kemi Badenoch becoming Prime Minister	17	9	19	17	18	15	27	19	13	12	18	15	17	16	10	21	17	13	15	15	17	19
Keir Starmer has done a good job on the issue of Ukraine	16	6	16	22	18	13	17	14	18	17	17	15	12	18	23	19	17	15	12	14	17	17
Labour are the party of ordinary workers and working people	13	13	11	17	15	10	22	17	7	7	17	9	9	13	24	14	14	6	10	9	13	19
I have always voted Labour	12	15	11	13	11	13	28	13	11	7	14	11	13	15	15	10	13	17	7	11	12	15
I think Keir Starmer is doing a good job as a Prime Minister and want to see him continue in that role	9	7	9	8	9	8	4	12	7	6	11	6	9	8	18	9	10	4	3	4	11	12
I trust Labour to competently manage the economy	7	5	6	13	8	6	11	11	4	2	9	6	5	4	30	4	8	5	2	5	8	10
Labour will invest in new schools	6	5	4	13	7	5	24	6	3	3	10	3	7	3	13	5	7	0	4	1	9	10
Labour will invest in new public transport	6	2	6	9	9	3	18	6	6	3	8	4	7	6	8	6	7	1	5	3	7	9
Labour winning would stop Reform winning and Nigel Farage becoming Prime Minister	6	5	6	8	6	6	11	8	5	4	7	5	9	4	8	7	7	2	3	4	8	8
Labour are making progress on the issue of illegal immigration	5	4	4	11	6	5	7	7	4	4	8	3	3	5	11	7	5	7	5	4	6	8
Labour are the party of action on climate change/clean energy	5	2	3	11	6	3	19	6	2	1	7	3	3	4	12	6	5	2	4	2	7	7
I am happy with their work so far to bring down immigration	3	1	2	8	4	3	13	4	1	2	6	1	1	5	9	4	4	2	1	2	6	3
None of these	14	17	14	11	11	17	8	15	16	13	12	16	16	15	9	13	14	17	15	15	12	17
Not applicable - there is no good reason to consider voting Labour	30	35	31	22	28	31	5	19	36	52	24	35	27	28	14	28	25	45	47	41	28	14



		Eth	nicity		House	Tenure			(	Savings Am	nount			Religion		Но	use Ter	nure
	Total	White	Minority Ethnic	Under 20,000	20,000 - 39,999	40,000 - 69,999	70,000+	than	£5,000 - £19,999	£20,000 - £49,999	£50,000 - £99,999	£100,000 and above	None	Christian	Other	Own	Rent	Other
Weighted Sample	965	884	66	203	280	230	104	383	109	71	38	67	509	378	35	534	340	74
<b>Unweighted Sample</b>	965	884	62	220	270	204	111	367	109	78	42	63	473	413	35	560	335	54
	%	%	%	%	%	%	%	%	%	%	%	%	%	%	%	%	%	%

When it comes to housing, which of these are the most important issues facing the UK? Please tick up to two.

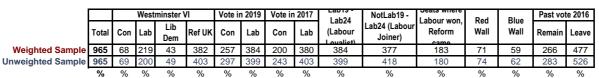
[Shown to those who chose 'housing' as one of their top three issues; N=156]

The availability of social housing/council housing	59	59	55	76	57	43	43	61	44	50	63	26	56	60	80	56	68	37
The affordability of home ownership	41	39	49	9	52	42	84	42	66	56	83	10	41	41	23	35	39	51
Homelessness	39	42	20	53	42	36	5	42	34	29	0	74	42	33	49	49	38	30
High private sector rents	31	32	32	26	27	37	23	36	18	3	44	0	32	29	39	21	38	30
The quality of housing	17	15	36	20	11	21	45	9	27	47	10	26	14	25	0	14	12	33
Over-development / too much housebuilding	2	2	0	0	0	10	0	0	0	0	0	65	3	0	0	5	0	0
Other [See Tab 4]	1	1	0	0	2	0	0	0	0	9	0	0	1	0	0	0	0	3
Don't know	1	1	Ω	2	4	Ω	Ω	Λ	Λ	Λ	Λ	Λ	4	4	Ω	2	Ω	Λ

Below are some reasons that other people have put forward in favour of voting for Labour at the next general election. Which do you personally find most convincing? Please choose up to five.

you percentaily into most comments. I house encode up to me.																		
Labour deserve a longer period of time to fix the mess created by the last government	22	21	29	18	25	24	30	24	22	12	32	18	23	21	29	23	19	31
Labour are the party of investing in the NHS	19	19	20	11	22	21	25	15	33	22	31	22	19	18	23	19	15	29
Labour winning would stop the Conservatives winning and Kemi Badenoch becoming Prime Minister	17	17	14	17	16	20	23	19	24	13	25	13	21	12	5	15	18	25
Keir Starmer has done a good job on the issue of Ukraine	16	16	13	13	15	19	21	14	22	17	25	16	17	16	10	18	12	22
Labour are the party of ordinary workers and working people	13	12	20	9	14	14	21	13	18	11	20	18	12	14	5	13	12	11
I have always voted Labour	12	12	17	11	13	16	11	13	9	13	22	13	12	11	7	9	16	15
I think Keir Starmer is doing a good job as a Prime Minister and want to see him continue in that role	9	8	19	7	9	8	14	9	6	6	11	18	7	9	21	11	6	3
I trust Labour to competently manage the economy	7	6	20	7	4	12	12	6	9	10	6	13	6	8	12	7	7	3
Labour will invest in new schools	6	6	12	2	5	11	9	4	7	5	8	24	6	5	3	6	3	17
Labour will invest in new public transport	6	5	18	3	6	6	12	8	7	3	7	10	5	7	13	4	7	10
Labour winning would stop Reform winning and Nigel Farage becoming Prime Minister	6	6	8	5	4	10	8	7	5	6	5	5	7	6	0	6	6	16
Labour are making progress on the issue of illegal immigration	5	5	14	5	5	7	9	5	7	4	11	12	4	5	13	6	6	1
Labour are the party of action on climate change/clean energy	5	4	16	5	2	6	11	6	1	5	7	15	5	4	8	5	4	8
I am happy with their work so far to bring down immigration	3	3	8	4	2	5	5	4	3	0	2	16	3	4	6	5	2	3
None of these	14	14	14	14	13	13	9	15	9	16	8	9	15	12	24	12	18	12
Not applicable – there is no good reason to consider voting Labour	30	31	14	37	30	18	21	26	19	36	30	12	26	36	27	31	30	20

Fieldwork: 13th - 27th March 2025



Below are some reasons that other people have put forward in favour of voting against Labour at the next general election. Which do you personally find most convincing? Please choose up to five.

Labour have failed to control immigration	46	54	20	65	64	58	49	57	47	49	53	45	42	36	46	53
Labour removed the winter fuel allowance from most pensioners	41	41	19	65	51	49	39	50	43	39	51	36	43	27	38	50
Labour have not done enough to reduce the cost of living	38	25	23	51	48	39	36	40	40	36	42	45	57	21	38	42
Labour have not improved public services (e.g. the NHS)	26	22	20	37	29	26	27	20	30	27	28	33	19	26	27	26
Labour have put up too many taxes	26	35	15	31	34	35	23	34	27	23	30	22	33	32	26	27
Labour have just generally been incompetent/chaotic	23	29	8	28	34	25	20	26	23	20	27	18	20	29	26	25
Labour have not sufficiently addressed income/wealth inequality	22	15	17	24	25	18	22	19	25	22	23	21	23	11	23	25
Labour have spent too much money wastefully	14	15	4	19	20	18	11	16	11	11	20	10	10	9	13	16
Too many Labour ministers/MPs have behaved in dishonest ways	13	20	9	23	17	16	14	17	14	14	16	14	15	3	18	14
I just do not like Keir Starmer as a person	12	13	12	5	13	10	12	8	14	12	9	18	19	9	9	12
Labour are bad for businesses	12	19	5	23	16	17	11	18	10	11	16	8	14	20	15	12
Labour have not improved the state of my local area	11	26	9	14	11	13	12	14	9	12	13	11	11	17	12	11
Labour are too close to the Trade Unions	8	13	9	8	9	12	6	13	5	6	10	7	8	17	8	8
Labour's climate change/environment policies have gone too far	8	7	7	9	12	11	8	14	5	8	9	8	9	7	9	9
Labour have not stood up to Israel sufficiently	5	5	5	7	4	3	4	4	4	4	4	5	4	7	6	4
Labour's climate change/environment policies have not gone far enough	4	9	11	3	2	3	5	2	4	5	3	7	3	7	7	3
I just have a very positive view of a different party	4	5	3	8	5	6	3	2	4	3	5	3	2	4	3	4
None of these	7	2	9	2	1	4	7	3	5	7	4	9	10	1	6	5
Not applicable – there is no good reason against voting Labour	8	7	19	2	4	5	9	9	7	9	4	6	1	21	5	8

Below are some reasons that other people have put forward in favour of voting for Reform UK at the next general election. Which do you personally find most convincing? Please choose up to five.

do you personally line most convincing: I lease choose up to live.																
Reform UK stand for allowing fewer immigrants into the country	45	43	24	42	65	57	42	55	44	42	55	47	52	35	45	52
Reform UK would oppose 'wokeness' in all its forms	25	33	14	28	35	30	25	35	22	25	29	24	22	27	26	29
Reform UK will stand up for working people	24	19	14	18	35	26	22	26	22	22	29	18	27	33	19	28
Reform UK will stand up for the UK on the national stage	21	17	13	18	32	27	23	27	23	23	25	20	22	24	25	24
Reform UK would fight to reinstate the winter fuel allowance	21	20	11	35	25	22	22	22	21	22	22	22	19	13	19	24
We might as well roll the dice and try something new, and that might as well be Reform UK	19	23	11	19	25	18	19	21	20	19	21	18	24	24	23	20
Reform UK would cut wasteful government spending	19	10	13	18	27	25	18	21	18	18	22	14	12	14	15	22
Reform UK would cut taxes for people like me	16	25	14	7	19	14	16	13	15	16	14	14	10	19	16	16
Reform UK would stand up for biological women against the demands of the trans lobby	16	20	13	18	21	22	15	22	14	15	20	11	17	18	16	19
Voting Reform UK would be the best way to get Labour out	14	10	9	23	22	14	14	11	15	14	15	14	7	12	10	17
Nigel Farage has a good relationship with President Trump and that could be good for the country	12	11	9	8	17	12	13	14	11	13	13	13	12	11	15	12
Reform UK would stand up for the interests of white people over non- white people	12	5	11	19	17	15	9	13	11	9	13	15	13	7	8	15
I think Reform UK would serve well and competently	11	8	7	6	17	12	9	11	11	9	11	8	6	23	8	12
Reform UK stand for scrapping Net Zero and rolling back environmental policies	10	13	5	7	16	14	8	15	8	8	12	10	10	5	9	11
Reform UK's economic policies would create more good jobs	7	16	5	11	9	7	8	7	6	8	7	5	7	6	9	7
I just really like Nigel Farage as leader of the Reform UK party	6	3	7	3	8	8	7	6	5	7	6	7	4	10	4	7
None of these	11	4	13	9	1	7	11	9	12	11	8	13	17	4	10	9
Not applicable – there is no good reason to consider voting for Reform UK	11	12	22	17	1	7	11	8	10	11	7	11	6	15	14	6





		Pol	itical Attenti	on	Ge	nder		Αg	je		Social	Grade		Region in	England			Country		E	ducatio	'n
	Total	Low (0-2)	Medium (3- 7)	High (8- 10)	Male	Female	18-24	25- 49	50- 64	65+	ABC1	C2DE	North	Midlands	London	Rest of South	England	Wales	Scotland	Low	Med	High
Weighted Sample	965	175	584	205	500	465	77	420	257	211	456	509	290	132	110	233	765	42	157	383	366	216
<b>Unweighted Sample</b>	965	72	648	245	478	487	25	352	326	262	479	486	300	148	88	257	793	37	135	399	328	238
•	%	%	%	%	%	%	%	%	%	%	%	%	%	%	%	%	%	%	%	%	%	%

Below are some reasons that other people have put forward in favour of voting against Labour at the next general election. Which do you personally find most convincing? Please choose up to five.

Labour have failed to control immigration	46	37	51	40	48	43	20	35	59	60	44	47	46	49	31	45	44	48	53	53	44	38
Labour removed the winter fuel allowance from most pensioners	41	40	46	31	36	47	14	29	48	69	32	50	40	42	21	41	38	49	56	51	40	27
Labour have not done enough to reduce the cost of living	38	40	43	24	33	44	18	37	45	41	36	41	46	40	21	33	37	48	40	40	37	37
Labour have not improved public services (e.g. the NHS)	26	33	27	17	21	32	27	25	27	28	27	26	27	21	21	22	24	43	33	27	25	28
Labour have put up too many taxes	26	16	30	25	28	24	23	25	29	27	28	25	27	24	21	31	27	19	25	24	26	29
Labour have just generally been incompetent/chaotic	23	16	26	23	25	22	17	16	28	34	21	25	22	11	14	22	19	39	42	26	24	18
Labour have not sufficiently addressed income/wealth inequality	22	23	23	21	20	25	15	23	25	21	23	22	19	29	16	26	22	29	21	21	23	24
Labour have spent too much money wastefully	14	13	15	10	16	12	8	10	14	24	10	17	10	16	15	15	13	8	19	19	9	14
Too many Labour ministers/MPs have behaved in dishonest ways	13	12	14	10	11	15	0	12	14	20	12	14	14	15	9	10	12	12	17	15	13	9
I just do not like Keir Starmer as a person	12	9	13	9	12	11	14	10	14	11	11	12	17	14	10	7	12	7	10	15	9	11
Labour are bad for businesses	12	6	14	13	14	10	7	12	14	14	13	12	13	9	11	14	12	4	15	11	12	15
Labour have not improved the state of my local area	11	6	13	7	11	10	6	11	12	10	11	11	10	15	11	9	11	18	9	13	8	11
Labour are too close to the Trade Unions	8	0	8	13	10	5	13	7	5	10	10	5	7	5	11	9	8	0	10	6	9	8
Labour's climate change/environment policies have gone too far	8	1	8	15	11	5	9	5	8	15	10	7	8	9	9	7	8	8	11	6	10	9
Labour have not stood up to Israel sufficiently	5	1	6	5	7	3	9	5	4	5	5	5	4	4	7	4	5	12	4	4	5	5
Labour's climate change/environment policies have not gone far enough	4	7	3	6	5	4	12	4	4	4	7	2	5	4	10	4	5	0	3	4	5	4
I just have a very positive view of a different party	4	5	3	6	5	3	8	4	4	2	5	3	2	5	3	5	4	2	7	4	5	3
None of these	7	18	5	5	5	10	9	12	5	1	7	7	7	7	4	10	8	13	4	5	7	10
Not applicable – there is no good reason against voting Labour	8	8	6	15	10	7	20	9	6	5	10	7	7	8	25	7	10	1	4	6	10	9

Below are some reasons that other people have put forward in favour of voting for Reform UK at the next general election. Which do you personally find most convincing? Please choose up to five.

Reform UK stand for allowing fewer immigrants into the country	45	32	50	42	46	45	22	38	51	60	43	47	46	42	28	48	43	41	55	50	42	42
Reform UK would oppose 'wokeness' in all its forms	25	12	29	27	31	20	16	23	30	28	28	23	23	19	21	26	23	30	36	23	29	24
Reform UK will stand up for working people	24	24	25	22	24	25	19	24	28	23	23	25	24	21	24	23	23	18	32	26	25	20
Reform UK will stand up for the UK on the national stage	21	9	24	25	21	22	16	18	27	23	21	21	23	21	15	22	21	8	24	22	21	20
Reform UK would fight to reinstate the winter fuel allowance	21	23	22	14	16	26	4	16	21	35	17	24	21	15	19	20	19	28	25	24	21	13
We might as well roll the dice and try something new, and that might as well be Reform UK	19	18	21	16	20	18	9	18	20	24	17	21	21	17	11	15	17	34	26	19	21	17
Reform UK would cut wasteful government spending	19	16	19	21	20	17	11	16	20	25	18	19	16	13	21	19	17	14	26	20	19	14
Reform UK would cut taxes for people like me	16	15	15	21	19	13	24	22	11	9	17	16	14	11	30	17	17	5	16	13	18	19
Reform UK would stand up for biological women against the demands of the trans lobby	16	6	18	21	16	16	13	16	20	13	16	17	14	8	16	17	14	21	25	9	22	20
Voting Reform UK would be the best way to get Labour out	14	13	14	16	13	14	13	10	16	21	11	17	16	11	16	13	14	25	11	17	12	11
Nigel Farage has a good relationship with President Trump and that could be good for the country		3	13	17	15	8	16	11	12	12	12	12	11	15	17	9	12	12	14	12	13	10
Reform UK would stand up for the interests of white people over non- white people	12	11	13	10	13	11	10	12	12	13	13	12	14	11	9	14	13	11	8	12	12	11
I think Reform UK would serve well and competently	11	9	11	11	12	10	16	8	10	14	11	11	9	11	18	12	11	6	8	13	11	7
Reform UK stand for scrapping Net Zero and rolling back environmental policies	10	3	11	14	12	7	4	7	12	15	11	9	9	6	11	9	9	6	17	9	11	9
Reform UK's economic policies would create more good jobs	7	6	7	7	9	5	3	8	7	6	8	6	6	4	9	9	7	0	9	7	6	9
I just really like Nigel Farage as leader of the Reform UK party	6	1	7	9	7	5	5	6	8	5	5	7	6	4	11	6	6	10	5	9	5	4
None of these	11	25	9	5	8	14	3	16	8	7	9	12	12	13	5	11	11	15	8	11	9	13
Not applicable – there is no good reason to consider voting for Reform UK	11	16	10	8	10	11	25	9	10	9	12	10	11	12	9	14	12	8	6	11	9	13



		Eth	nicity		House	Tenure			,	Savings An	nount			Religion		Но	use Ter	ıure
	Total	White	Minority Ethnic	Under 20,000	20,000 - 39,999	40,000 - 69,999	70,000+	than	£5,000 - £19,999	£20,000 - £49,999	£50,000 - £99,999	£100,000 and above	None	Christian	Other	Own	Rent	Other
Weighted Sample	965	884	66	203	280	230	104	383	109	71	38	67	509	378	35	534	340	74
<b>Unweighted Sample</b>	965	884	62	220	270	204	111	367	109	78	42	63	473	413	35	560	335	54
	%	%	%	%	%	%	%	%	%	%	%	%	%	%	0/2	%	%	0/2


Below are some reasons that other people have put forward in favour of voting against Labour at the next general election. Which do you personally find most convincing? Please choose up to five.

. , . ,																		
Labour have failed to control immigration	46	47	31	50	47	38	44	45	53	44	48	38	43	50	39	49	43	33
Labour removed the winter fuel allowance from most pensioners	41	43	15	53	46	26	24	42	34	43	33	22	39	47	27	42	45	25
Labour have not done enough to reduce the cost of living	38	39	27	42	42	34	30	39	42	43	28	15	38	41	24	38	39	40
Labour have not improved public services (e.g. the NHS)	26	27	22	26	30	19	27	26	25	33	26	10	24	32	21	23	29	37
Labour have put up too many taxes	26	26	33	25	25	24	27	23	33	30	38	22	27	25	31	26	26	27
Labour have just generally been incompetent/chaotic	23	25	5	25	24	18	25	23	21	26	33	22	24	25	16	25	21	24
Labour have not sufficiently addressed income/wealth inequality	22	23	18	26	23	18	16	26	21	27	15	5	23	23	11	21	25	22
Labour have spent too much money wastefully	14	13	18	19	11	7	15	14	11	10	12	13	12	14	20	13	14	15
Too many Labour ministers/MPs have behaved in dishonest ways	13	13	15	19	11	9	15	13	11	16	19	15	9	18	19	14	14	4
I just do not like Keir Starmer as a person	12	12	3	10	12	13	9	12	11	19	3	5	14	10	2	10	14	17
Labour are bad for businesses	12	12	17	10	11	12	19	11	8	14	12	20	11	13	6	13	11	12
Labour have not improved the state of my local area	11	11	3	12	9	11	11	10	11	13	10	10	10	12	4	12	10	7
Labour are too close to the Trade Unions	8	7	10	5	9	9	6	4	6	7	11	23	7	8	4	8	6	4
Labour's climate change/environment policies have gone too far	8	8	5	6	10	8	8	7	9	9	10	15	7	9	9	10	6	9
Labour have not stood up to Israel sufficiently	5	5	3	4	4	6	2	5	4	3	8	2	4	5	4	4	5	11
Labour's climate change/environment policies have not gone far enough	4	4	6	5	2	9	5	4	4	9	11	6	5	4	3	4	4	9
I just have a very positive view of a different party	4	4	7	3	3	5	8	3	6	1	7	5	3	5	3	5	3	2
None of these	7	7	7	8	9	7	7	8	2	9	8	9	9	5	3	5	10	7
Not applicable – there is no good reason against voting Labour	8	7	24	5	7	14	11	9	6	3	2	17	8	7	30	8	9	6

Below are some reasons that other people have put forward in favour of voting for Reform UK at the next general election. Which do you personally find most convincing? Please choose up to five.

ac you percentally find most continioning. I loade encode up to live.																		
Reform UK stand for allowing fewer immigrants into the country	45	46	31	47	47	33	52	45	51	42	48	36	44	49	32	49	42	38
Reform UK would oppose 'wokeness' in all its forms	25	26	17	18	25	27	31	25	27	36	28	27	25	26	21	28	21	24
Reform UK will stand up for working people	24	25	16	20	27	19	31	24	31	25	20	24	25	22	22	24	26	15
Reform UK will stand up for the UK on the national stage	21	22	8	22	22	22	21	20	26	20	23	20	23	21	4	23	18	21
Reform UK would fight to reinstate the winter fuel allowance	21	21	12	26	22	15	12	22	17	17	9	16	16	26	25	20	24	11
We might as well roll the dice and try something new, and that might as well be Reform UK	19	20	9	19	17	19	25	19	18	23	24	13	19	21	6	23	14	16
Reform UK would cut wasteful government spending	19	19	16	19	23	18	13	19	19	19	24	22	17	21	21	20	17	12
Reform UK would cut taxes for people like me	16	16	22	16	14	22	16	14	27	20	9	25	17	13	21	17	15	12
Reform UK would stand up for biological women against the demands of the trans lobby	16	17	14	12	17	18	15	16	13	23	21	24	17	17	9	18	14	19
Voting Reform UK would be the best way to get Labour out	14	15	6	19	10	11	16	14	11	10	16	18	14	15	5	15	13	12
Nigel Farage has a good relationship with President Trump and that could be good for the country	12	12	11	14	10	15	11	14	6	10	13	18	12	12	14	12	12	7
Reform UK would stand up for the interests of white people over non- white people	12	12	13	13	11	10	10	14	6	4	19	12	11	13	7	11	13	12
I think Reform UK would serve well and competently	11	11	13	12	12	12	7	10	11	15	15	21	10	11	10	9	11	15
Reform UK stand for scrapping Net Zero and rolling back environmental policies	10	10	7	9	10	9	14	9	9	10	14	21	9	11	9	12	6	9
Reform UK's economic policies would create more good jobs	7	7	8	5	9	6	11	7	8	7	13	9	7	7	8	7	7	6
I just really like Nigel Farage as leader of the Reform UK party	6	6	6	7	6	7	8	7	5	9	12	3	6	6	6	6	7	5
None of these	11	11	15	16	8	9	9	10	7	10	9	2	11	10	11	8	15	10
Not applicable – there is no good reason to consider voting for Reform	11	10	20	9	13	11	11	11	11	9	7	3	12	9	19	9	12	18

Fieldwork: 13th - 27th March 2025



Below are some reasons that other people have put forward in favour of voting against Reform UK at the next general election. Which do you personally find most convincing? Please choose up to five.

20	29	23	30	14	17	23	16	21	23	17	22	21	18	25	18
17	23	20	22	13	15	20	16	20	20	15	19	14	23	21	16
15	13	11	21	13	15	16	13	16	16	15	16	14	11	19	14
14	17	12	20	14	17	13	19	13	13	19	9	17	19	21	13
12	15	22	23	6	8	17	10	14	17	8	14	12	11	18	9
12	8	9	8	18	16	12	11	10	12	14	11	11	10	12	12
11	11	17	18	7	10	11	10	10	11	12	7	9	11	13	8
10	11	14	5	6	9	11	12	10	11	10	11	9	18	10	10
9	9	13	17	8	9	11	12	9	11	9	8	11	5	15	9
9	15	8	5	7	6	9	6	10	9	6	6	9	13	12	7
9	9	9	14	8	5	11	6	9	11	4	6	9	14	11	7
7	8	13	8	4	5	7	5	7	7	4	10	11	19	5	6
7	11	11	5	5	5	7	5	7	7	6	9	7	15	9	6
7	10	8	17	4	6	9	5	9	9	6	8	5	4	11	6
7	13	11	5	4	3	6	4	5	6	5	9	2	6	7	7
5	3	8	6	3	3	8	3	5	8	4	6	6	6	5	5
15	9	8	13	15	18	14	18	15	14	16	18	22	5	12	16
24	17	16	18	35	28	17	28	22	17	28	21	17	17	19	27
	17 15 14 12 12 11 10 9 9 7 7 7 7 5 15	17   23   13   14   17   12   15   12   8   11   11   10   11   9   9   15   9   9   7   8   7   11   7   10   7   13   5   3   15   9	17         23         20           15         13         11           14         17         12           12         15         22           12         8         9           11         11         17           10         11         14           9         9         13           9         9         9           7         8         13           7         11         11           7         10         8           7         13         11           5         3         8           15         9         8	17         23         20         22           15         13         11         21           14         17         12         20           12         15         22         23           12         8         9         8           11         11         17         18           10         11         14         5           9         9         13         17           9         15         8         5           9         9         9         14           7         8         13         8           7         10         8         17           7         13         11         5           5         3         8         6           15         9         8         13	17         23         20         22         13           15         13         11         21         13           14         17         12         20         14           12         15         22         23         6           12         8         9         8         18           11         11         17         18         7           10         11         14         5         6           9         9         13         17         8           9         15         8         5         7           9         9         9         14         8           7         13         8         4         4           7         11         11         5         5           7         10         8         17         4           7         13         11         5         4           5         3         8         6         3           15         9         8         13         15	17         23         20         22         13         15           15         13         11         21         13         15           14         17         12         20         14         17           12         15         22         23         6         8           12         8         9         8         18         16           11         11         17         18         7         10           10         11         14         5         6         9           9         9         13         17         8         9           9         15         8         5         7         6           9         9         9         14         8         5           7         8         13         8         4         5           7         10         8         17         4         6           7         13         11         5         4         3           5         3         8         6         3         3           15         9         8         13         15         18 <td>17         23         20         22         13         15         20           15         13         11         21         13         15         16           14         17         12         20         14         17         13           12         15         22         23         6         8         17           12         8         9         8         18         16         12           11         11         17         18         7         10         11           10         11         14         5         6         9         11           9         9         13         17         8         9         11           9         15         8         5         7         6         9           9         9         9         14         8         5         11           7         8         13         8         4         5         7           7         10         8         17         4         6         9           7         13         11         5         4         3         6</td> <td>17         23         20         22         13         15         20         16           15         13         11         21         13         15         16         13           14         17         12         20         14         17         13         19           12         15         22         23         6         8         17         10           12         8         9         8         18         16         12         11           11         11         17         18         7         10         11         10           10         11         14         5         6         9         11         12           9         9         13         17         8         9         11         12           9         15         8         5         7         6         9         6           9         9         9         14         8         5         11         6           7         11         11         5         5         7         5           7         11         11         5         5         7</td> <td>17         23         20         22         13         15         20         16         20           15         13         11         21         13         15         16         13         16           14         17         12         20         14         17         13         19         13           12         15         22         23         6         8         17         10         14           12         8         9         8         18         16         12         11         10           11         11         17         18         7         10         11         10         10           10         11         14         5         6         9         11         12         10           9         9         13         17         8         9         11         12         9           9         15         8         5         7         6         9         6         10           9         9         14         8         5         11         6         9           7         11         11         5         5&lt;</td> <td>17         23         20         22         13         15         20         16         20         20           15         13         11         21         13         15         16         13         16         16           14         17         12         20         14         17         13         19         13         13           12         15         22         23         6         8         17         10         14         17           12         8         9         8         18         16         12         11         10         12           11         11         17         18         7         10         11         10         10         11           10         11         14         5         6         9         11         12         10         11           9         9         13         17         8         9         11         12         9         11           9         9         14         8         5         11         6         9         11           7         15         8         5         7</td> <td>17       23       20       22       13       15       20       16       20       20       15         15       13       11       21       13       15       16       13       16       16       15         14       17       12       20       14       17       13       19       13       13       19         12       15       22       23       6       8       17       10       14       17       8         12       8       9       8       18       16       12       11       10       12       14         11       17       18       7       10       11       10       10       11       12         10       11       14       5       6       9       11       12       10       11       10         9       9       13       17       8       9       11       12       9       11       9         9       15       8       5       7       6       9       6       10       9       6         9       9       9       14       8       5       11</td> <td>17       23       20       22       13       15       20       16       20       20       15       19         15       13       11       21       13       15       16       13       16       16       15       16         14       17       12       20       14       17       13       19       13       13       19       9         12       15       22       23       6       8       17       10       14       17       8       14         12       8       9       8       18       16       12       11       10       12       14       11         11       17       18       7       10       11       10       10       11       12       7         10       11       14       5       6       9       11       12       10       11       10       11         9       9       13       17       8       9       11       12       9       11       9       8         9       15       8       5       7       6       9       6       10       9</td> <td>17       23       20       22       13       15       20       16       20       20       15       19       14         15       13       11       21       13       15       16       13       16       16       15       16       14         14       17       12       20       14       17       13       19       13       13       19       9       17         12       15       22       23       6       8       17       10       14       17       8       14       12         12       8       9       8       18       16       12       11       10       12       14       11       11       11       11       11       11       11       11       11       11       11       11       10       12       14       11       11       11       11       11       11       11       11       10       11       10       11       12       7       9         10       11       14       5       6       9       11       12       9       11       9       8       11         9</td> <td>17         23         20         22         13         15         20         16         20         20         15         19         14         23           15         13         11         21         13         15         16         13         16         16         15         16         14         11           14         17         12         20         14         17         13         19         13         13         19         9         17         19           12         15         22         23         6         8         17         10         14         17         8         14         12         11           12         8         9         8         18         16         12         11         10         12         14         11         11         10           11         17         18         7         10         11         10         11         12         7         9         11           10         11         14         5         6         9         11         12         10         11         10         11         9         8         11<!--</td--><td>17         23         20         22         13         15         20         16         20         20         15         19         14         23         21           15         13         11         21         13         15         16         13         16         16         15         16         14         11         19           14         17         12         20         14         17         13         19         13         13         19         9         17         19         21           12         15         22         23         6         8         17         10         14         17         8         14         12         11         18           12         8         9         8         18         16         12         11         10         12         14         11         11         10         12           11         11         17         18         7         10         11         10         11         12         7         9         11         13           10         11         14         5         6         9         11         12</td></td>	17         23         20         22         13         15         20           15         13         11         21         13         15         16           14         17         12         20         14         17         13           12         15         22         23         6         8         17           12         8         9         8         18         16         12           11         11         17         18         7         10         11           10         11         14         5         6         9         11           9         9         13         17         8         9         11           9         15         8         5         7         6         9           9         9         9         14         8         5         11           7         8         13         8         4         5         7           7         10         8         17         4         6         9           7         13         11         5         4         3         6	17         23         20         22         13         15         20         16           15         13         11         21         13         15         16         13           14         17         12         20         14         17         13         19           12         15         22         23         6         8         17         10           12         8         9         8         18         16         12         11           11         11         17         18         7         10         11         10           10         11         14         5         6         9         11         12           9         9         13         17         8         9         11         12           9         15         8         5         7         6         9         6           9         9         9         14         8         5         11         6           7         11         11         5         5         7         5           7         11         11         5         5         7	17         23         20         22         13         15         20         16         20           15         13         11         21         13         15         16         13         16           14         17         12         20         14         17         13         19         13           12         15         22         23         6         8         17         10         14           12         8         9         8         18         16         12         11         10           11         11         17         18         7         10         11         10         10           10         11         14         5         6         9         11         12         10           9         9         13         17         8         9         11         12         9           9         15         8         5         7         6         9         6         10           9         9         14         8         5         11         6         9           7         11         11         5         5<	17         23         20         22         13         15         20         16         20         20           15         13         11         21         13         15         16         13         16         16           14         17         12         20         14         17         13         19         13         13           12         15         22         23         6         8         17         10         14         17           12         8         9         8         18         16         12         11         10         12           11         11         17         18         7         10         11         10         10         11           10         11         14         5         6         9         11         12         10         11           9         9         13         17         8         9         11         12         9         11           9         9         14         8         5         11         6         9         11           7         15         8         5         7	17       23       20       22       13       15       20       16       20       20       15         15       13       11       21       13       15       16       13       16       16       15         14       17       12       20       14       17       13       19       13       13       19         12       15       22       23       6       8       17       10       14       17       8         12       8       9       8       18       16       12       11       10       12       14         11       17       18       7       10       11       10       10       11       12         10       11       14       5       6       9       11       12       10       11       10         9       9       13       17       8       9       11       12       9       11       9         9       15       8       5       7       6       9       6       10       9       6         9       9       9       14       8       5       11	17       23       20       22       13       15       20       16       20       20       15       19         15       13       11       21       13       15       16       13       16       16       15       16         14       17       12       20       14       17       13       19       13       13       19       9         12       15       22       23       6       8       17       10       14       17       8       14         12       8       9       8       18       16       12       11       10       12       14       11         11       17       18       7       10       11       10       10       11       12       7         10       11       14       5       6       9       11       12       10       11       10       11         9       9       13       17       8       9       11       12       9       11       9       8         9       15       8       5       7       6       9       6       10       9	17       23       20       22       13       15       20       16       20       20       15       19       14         15       13       11       21       13       15       16       13       16       16       15       16       14         14       17       12       20       14       17       13       19       13       13       19       9       17         12       15       22       23       6       8       17       10       14       17       8       14       12         12       8       9       8       18       16       12       11       10       12       14       11       11       11       11       11       11       11       11       11       11       11       11       10       12       14       11       11       11       11       11       11       11       11       10       11       10       11       12       7       9         10       11       14       5       6       9       11       12       9       11       9       8       11         9	17         23         20         22         13         15         20         16         20         20         15         19         14         23           15         13         11         21         13         15         16         13         16         16         15         16         14         11           14         17         12         20         14         17         13         19         13         13         19         9         17         19           12         15         22         23         6         8         17         10         14         17         8         14         12         11           12         8         9         8         18         16         12         11         10         12         14         11         11         10           11         17         18         7         10         11         10         11         12         7         9         11           10         11         14         5         6         9         11         12         10         11         10         11         9         8         11 </td <td>17         23         20         22         13         15         20         16         20         20         15         19         14         23         21           15         13         11         21         13         15         16         13         16         16         15         16         14         11         19           14         17         12         20         14         17         13         19         13         13         19         9         17         19         21           12         15         22         23         6         8         17         10         14         17         8         14         12         11         18           12         8         9         8         18         16         12         11         10         12         14         11         11         10         12           11         11         17         18         7         10         11         10         11         12         7         9         11         13           10         11         14         5         6         9         11         12</td>	17         23         20         22         13         15         20         16         20         20         15         19         14         23         21           15         13         11         21         13         15         16         13         16         16         15         16         14         11         19           14         17         12         20         14         17         13         19         13         13         19         9         17         19         21           12         15         22         23         6         8         17         10         14         17         8         14         12         11         18           12         8         9         8         18         16         12         11         10         12         14         11         11         10         12           11         11         17         18         7         10         11         10         11         12         7         9         11         13           10         11         14         5         6         9         11         12

Sometimes people talk about governments being tough on groups within society. If you had to prioritise, which of the below groups would you most like to see the Labour government be tough on? Please select up to three.

52	56	30	56	64	60	50	62	53	50	61	56	55	43	52	58
33	38	21	35	35	45	28	41	31	28	42	33	38	31	36	36
30	24	20	31	40	33	31	34	33	31	30	35	39	25	32	30
29	15	22	38	29	28	30	24	36	30	28	37	42	18	28	32
26	24	29	37	23	28	26	27	27	26	28	25	22	40	23	27
19	13	21	15	22	19	19	21	15	19	20	19	13	17	16	20
16	17	22	21	15	18	16	19	15	16	17	13	24	15	14	18
13	21	17	6	9	5	12	5	11	12	8	13	18	20	10	11
12	3	19	8	11	10	15	7	12	15	8	16	7	14	12	10
10	11	15	18	5	4	12	4	11	12	5	12	3	13	13	6
8	4	12	10	8	8	7	9	7	7	9	3	7	19	7	9
5	14	10	2	3	3	6	2	5	6	3	5	4	3	6	5
4	7	3	6	4	6	4	7	3	4	5	1	4	5	3	5
3	2	7	2	1	1	3	4	2	3	1	3	0	12	3	1
4	10	2	2	3	5	3	6	3	3	5	4	5	0	5	3
4	2	6	3	2	3	5	3	5	5	3	1	0	1	6	3
	33 30 29 26 19 16 13 12	33 38 30 24 29 15 26 24 19 13 16 17 13 21 12 3 10 11 8 4 5 14 4 7 3 2	33 38 21 30 24 20 29 15 22 26 24 29 19 13 21 16 17 22 13 21 17 12 3 19 10 11 15 8 4 12 5 14 10 4 7 3 3 2 7 4 10 2	33         38         21         35           30         24         20         31           29         15         22         38           26         24         29         37           19         13         21         15           16         17         22         21           13         21         17         6           12         3         19         8           10         11         15         18           8         4         12         10           5         14         10         2           4         7         3         6           3         2         7         2           4         10         2         2	33     38     21     35     35       30     24     20     31     40       29     15     22     38     29       26     24     29     37     23       19     13     21     15     22       16     17     22     21     15       13     21     17     6     9       12     3     19     8     11       10     11     15     18     5       8     4     12     10     8       5     14     10     2     3       4     7     3     6     4       3     2     7     2     1       4     10     2     2     3	33     38     21     35     35     45       30     24     20     31     40     33       29     15     22     38     29     28       26     24     29     37     23     28       19     13     21     15     22     19       16     17     22     21     15     18       13     21     17     6     9     5       12     3     19     8     11     10       10     11     15     18     5     4       8     4     12     10     8     8       5     14     10     2     3     3       4     7     3     6     4     6       3     2     7     2     1     1       4     10     2     2     3     5	33     38     21     35     35     45     28       30     24     20     31     40     33     31       29     15     22     38     29     28     30       26     24     29     37     23     28     26       19     13     21     15     22     19     19     19       16     17     22     21     15     18     16       13     21     17     6     9     5     12       12     3     19     8     11     10     15       10     11     15     18     5     4     12       8     4     12     10     8     8     7       5     14     10     2     3     3     6       4     7     3     6     4     6     4       3     2     7     2     1     1     3       4     10     2     2     3     5     3	33     38     21     35     35     45     28     41       30     24     20     31     40     33     31     34       29     15     22     38     29     28     30     24       26     24     29     37     23     28     26     27       19     13     21     15     22     19     19     21       16     17     22     21     15     18     16     19       13     21     17     6     9     5     12     5       12     3     19     8     11     10     15     7       10     11     15     18     5     4     12     4       8     4     12     10     8     8     7     9       5     14     10     2     3     3     6     2       4     7     3     6     4     6     4     7       3     2     7     2     1     1     3     4       4     10     2     2     3     5     3     6	33         38         21         35         35         45         28         41         31           30         24         20         31         40         33         31         34         33           29         15         22         38         29         28         30         24         36           26         24         29         37         23         28         26         27         27           19         13         21         15         22         19         19         21         15           16         17         22         21         15         18         16         19         15           13         21         17         6         9         5         12         5         11           12         3         19         8         11         10         15         7         12           10         11         15         18         5         4         12         4         11           8         4         12         10         8         8         7         9         7           5         14         10	33         38         21         35         35         45         28         41         31         28           30         24         20         31         40         33         31         34         33         31           29         15         22         38         29         28         30         24         36         30           26         24         29         37         23         28         26         27         27         26           19         13         21         15         22         19         19         21         15         19           16         17         22         21         15         18         16         19         15         16           13         21         17         6         9         5         12         5         11         12           12         3         19         8         11         10         15         7         12         15           10         11         15         18         5         4         12         4         11         12           8         4         12         4 <td>33       38       21       35       35       45       28       41       31       28       42         30       24       20       31       40       33       31       34       33       31       30         29       15       22       38       29       28       30       24       36       30       28         26       24       29       37       23       28       26       27       27       26       28         19       13       21       15       22       19       19       21       15       19       20         16       17       22       21       15       18       16       19       15       16       17         13       21       17       6       9       5       12       5       11       12       8         12       3       19       8       11       10       15       7       12       15       8         10       11       15       18       5       4       12       4       11       12       5         8       4       12       10       8<td>33       38       21       35       35       45       28       41       31       28       42       33         30       24       20       31       40       33       31       34       33       31       30       35         29       15       22       38       29       28       30       24       36       30       28       37         26       24       29       37       23       28       26       27       27       26       28       25         19       13       21       15       22       19       19       21       15       19       20       19         16       17       22       21       15       18       16       19       15       16       17       13         13       21       17       6       9       5       12       5       11       12       8       13         12       3       19       8       11       10       15       7       12       15       8       16         10       11       15       18       5       4       12       4       11&lt;</td><td>33         38         21         35         35         45         28         41         31         28         42         33         38           30         24         20         31         40         33         31         34         33         31         30         35         39            29         15         22         38         29         28         30         24         36         30         28         37         42           26         24         29         37         23         28         26         27         27         26         28         25         22           19         13         21         15         22         19         19         21         15         19         20         19         13           16         17         22         21         15         18         16         19         15         16         17         13         24           13         21         17         6         9         5         12         5         11         12         8         13         18           12         3         19         8</td><td>33         38         21         35         35         45         28         41         31         28         42         33         38         31           30         24         20         31         40         33         31         34         33         31         30         35         39         25           29         15         22         38         29         28         30         24         36         30         28         37         42         18           26         24         29         37         23         28         26         27         27         26         28         25         22         40           19         13         21         15         22         19         19         21         15         19         20         19         13         17           16         17         22         21         15         18         16         19         15         16         17         13         24         15           13         21         17         6         9         5         12         5         11         12         8         13</td><td>33       38       21       35       35       45       28       41       31       28       42       33       38       31       36         30       24       20       31       40       33       31       34       33       31       30       35       39       25       32         29       15       22       38       29       28       30       24       36       30       28       37       42       18       28         26       24       29       37       23       28       26       27       27       26       28       25       22       40       23         19       13       21       15       22       19       19       21       15       19       20       19       13       17       16         16       17       22       21       15       18       16       19       15       16       17       13       24       15       14         13       21       17       6       9       5       12       5       11       12       8       13       18       20       10         &lt;</td></td>	33       38       21       35       35       45       28       41       31       28       42         30       24       20       31       40       33       31       34       33       31       30         29       15       22       38       29       28       30       24       36       30       28         26       24       29       37       23       28       26       27       27       26       28         19       13       21       15       22       19       19       21       15       19       20         16       17       22       21       15       18       16       19       15       16       17         13       21       17       6       9       5       12       5       11       12       8         12       3       19       8       11       10       15       7       12       15       8         10       11       15       18       5       4       12       4       11       12       5         8       4       12       10       8 <td>33       38       21       35       35       45       28       41       31       28       42       33         30       24       20       31       40       33       31       34       33       31       30       35         29       15       22       38       29       28       30       24       36       30       28       37         26       24       29       37       23       28       26       27       27       26       28       25         19       13       21       15       22       19       19       21       15       19       20       19         16       17       22       21       15       18       16       19       15       16       17       13         13       21       17       6       9       5       12       5       11       12       8       13         12       3       19       8       11       10       15       7       12       15       8       16         10       11       15       18       5       4       12       4       11&lt;</td> <td>33         38         21         35         35         45         28         41         31         28         42         33         38           30         24         20         31         40         33         31         34         33         31         30         35         39            29         15         22         38         29         28         30         24         36         30         28         37         42           26         24         29         37         23         28         26         27         27         26         28         25         22           19         13         21         15         22         19         19         21         15         19         20         19         13           16         17         22         21         15         18         16         19         15         16         17         13         24           13         21         17         6         9         5         12         5         11         12         8         13         18           12         3         19         8</td> <td>33         38         21         35         35         45         28         41         31         28         42         33         38         31           30         24         20         31         40         33         31         34         33         31         30         35         39         25           29         15         22         38         29         28         30         24         36         30         28         37         42         18           26         24         29         37         23         28         26         27         27         26         28         25         22         40           19         13         21         15         22         19         19         21         15         19         20         19         13         17           16         17         22         21         15         18         16         19         15         16         17         13         24         15           13         21         17         6         9         5         12         5         11         12         8         13</td> <td>33       38       21       35       35       45       28       41       31       28       42       33       38       31       36         30       24       20       31       40       33       31       34       33       31       30       35       39       25       32         29       15       22       38       29       28       30       24       36       30       28       37       42       18       28         26       24       29       37       23       28       26       27       27       26       28       25       22       40       23         19       13       21       15       22       19       19       21       15       19       20       19       13       17       16         16       17       22       21       15       18       16       19       15       16       17       13       24       15       14         13       21       17       6       9       5       12       5       11       12       8       13       18       20       10         &lt;</td>	33       38       21       35       35       45       28       41       31       28       42       33         30       24       20       31       40       33       31       34       33       31       30       35         29       15       22       38       29       28       30       24       36       30       28       37         26       24       29       37       23       28       26       27       27       26       28       25         19       13       21       15       22       19       19       21       15       19       20       19         16       17       22       21       15       18       16       19       15       16       17       13         13       21       17       6       9       5       12       5       11       12       8       13         12       3       19       8       11       10       15       7       12       15       8       16         10       11       15       18       5       4       12       4       11<	33         38         21         35         35         45         28         41         31         28         42         33         38           30         24         20         31         40         33         31         34         33         31         30         35         39            29         15         22         38         29         28         30         24         36         30         28         37         42           26         24         29         37         23         28         26         27         27         26         28         25         22           19         13         21         15         22         19         19         21         15         19         20         19         13           16         17         22         21         15         18         16         19         15         16         17         13         24           13         21         17         6         9         5         12         5         11         12         8         13         18           12         3         19         8	33         38         21         35         35         45         28         41         31         28         42         33         38         31           30         24         20         31         40         33         31         34         33         31         30         35         39         25           29         15         22         38         29         28         30         24         36         30         28         37         42         18           26         24         29         37         23         28         26         27         27         26         28         25         22         40           19         13         21         15         22         19         19         21         15         19         20         19         13         17           16         17         22         21         15         18         16         19         15         16         17         13         24         15           13         21         17         6         9         5         12         5         11         12         8         13	33       38       21       35       35       45       28       41       31       28       42       33       38       31       36         30       24       20       31       40       33       31       34       33       31       30       35       39       25       32         29       15       22       38       29       28       30       24       36       30       28       37       42       18       28         26       24       29       37       23       28       26       27       27       26       28       25       22       40       23         19       13       21       15       22       19       19       21       15       19       20       19       13       17       16         16       17       22       21       15       18       16       19       15       16       17       13       24       15       14         13       21       17       6       9       5       12       5       11       12       8       13       18       20       10         <





		Pol	litical Attenti	on	Ge	nder		Αg	je		Social	Grade		Region i	n England			Country		Е	ducatio	n
	Total	Low (0-2)	Medium (3- 7)	High (8- 10)	Male	Female	18-24	25- 49	50- 64	65+	ABC1	C2DE	North	Midlands	London	Rest of South	England	Wales	Scotland	Low	Med	High
Weighted Sample	965	175	584	205	500	465	77	420	257	211	456	509	290	132	110	233	765	42	157	383	366	216
Unweighted Sample	965	72	648	245	478	487	25	352	326	262	479	486	300	148	88	257	793	37	135	399	328	238
•	%	%	%	%	%	%	%	%	%	%	%	%	%	%	%	%	%	%	%	%	%	%

Below are some reasons that other people have put forward in favour of voting against Reform UK at the next general election. Which do you personally find most convincing? Please choose up to five.

to five.																						
Nigel Farage is too sympathetic to Donald Trump	20	18	21	19	18	22	25	20	17	20	23	17	22	14	24	18	20	25	20	17	20	24
I worry that Reform are racist/extreme	17	12	19	16	15	19	23	19	15	13	19	15	18	20	14	15	17	19	16	13	19	19
Nigel Farage is too sympathetic to Vladimir Putin	15	12	16	13	15	14	7	17	13	15	16	13	12	14	14	16	14	17	17	12	16	17
Reform UK might just be the same as the other major parties and politicians we have	14	16	14	12	14	15	5	16	12	17	17	12	10	19	12	18	14	5	16	12	14	17
I would not trust Reform UK to competently serve in government	12	10	12	15	14	11	20	14	10	8	16	9	14	14	16	9	13	20	9	10	15	13
I worry that Reform UK are a new party and so might not win, wasting my vote	12	6	13	15	13	10	13	12	11	13	13	11	13	11	8	11	11	8	15	9	15	13
Reform UK are divisive and polarising generally	11	5	10	18	13	9	22	12	7	9	14	8	10	10	13	10	10	17	11	5	14	15
Reform UK's denial of climate change - and opposition to reducing greenhouse gasses - is dangerous	10	8	10	10	10	10	10	12	9	7	14	6	9	9	14	10	10	7	9	6	10	15
Reform UK and their candidates are just too unprofessional	9	3	10	12	10	8	3	11	10	6	12	7	8	11	6	10	9	9	11	6	9	15
I don't like Reform UK's leader, Nigel Farage	9	5	8	12	8	9	10	12	8	3	10	7	6	7	9	9	8	19	11	7	9	11
Reform UK would threaten support for free bus travel, free prescriptions and free school meals	9	10	7	12	9	9	14	10	8	6	11	7	9	10	9	5	8	15	11	6	11	9
Reform UK and Nigel Farage have undermined Ukraine	7	4	6	12	9	5	18	6	6	6	9	5	7	5	12	10	8	3	3	4	10	7
I worry that Reform UK might use any power they get to harm people	7	8	5	10	7	7	10	8	5	5	8	5	6	5	12	7	7	3	6	7	5	10
Reform UK would damage the NHS and public services generally	7	9	8	6	8	7	3	8	9	5	8	7	7	7	8	6	7	14	8	6	8	9
Reform UK's economic policies would only favour the richest in society	7	14	7	5	7	8	15	10	4	4	11	4	7	4	12	7	7	5	10	4	10	9
Reform UK would cut public services that people rely on	5	2	5	8	6	4	9	5	5	5	7	4	6	3	9	4	5	0	7	4	5	7
None of these	15	23	15	9	12	18	3	17	19	12	12	18	16	19	9	19	16	18	11	18	13	14
Not applicable – there is no good reason against voting Reform UK	24	33	21	22	24	23	26	16	24	38	17	29	23	16	20	26	23	25	28	33	19	15

Sometimes people talk about governments being tough on groups within society. If you had to prioritise, which of the below groups would you most like to see the Labour government be tough on? Please select up to three.

Please select up to three.																						
Asylum seekers crossing the channel illegally on small boats	52	43	56	48	52	52	31	44	60	66	51	54	57	59	32	44	50	53	65	58	52	42
People who claim benefits when they don't need to	33	37	33	29	32	34	14	31	37	38	38	28	32	31	23	37	32	28	38	32	36	30
Migrants who do not integrate into British society	30	18	33	32	32	28	23	28	32	34	33	28	30	32	24	28	29	32	36	28	32	31
Oil and gas companies making large profits	29	41	28	22	23	36	25	28	29	33	25	32	33	27	22	31	30	42	23	30	28	29
Water companies who pollute rivers	26	25	26	27	24	28	47	18	29	29	28	24	29	25	19	33	28	20	16	22	25	34
Publicly funded bodies who spend money wastefully	19	19	18	21	20	18	23	18	19	18	19	19	17	19	19	19	18	12	27	16	21	21
People committing anti-social behaviour	16	6	19	17	18	14	8	17	17	18	15	18	18	20	19	13	17	13	16	18	14	18
Businesses who don't pay the minimum wage	13	17	12	12	12	13	21	15	11	7	13	12	11	14	17	11	12	23	11	13	12	13
Businesses who rip off consumers through hidden charges/making it hard to cancel services	12	14	11	14	13	11	25	12	11	9	13	11	14	13	21	8	13	20	5	10	14	11
Businesses who treat their employees badly	10	13	9	8	12	7	11	12	9	6	9	10	8	6	23	9	10	8	9	9	10	9
Campaign groups who organise disruptive protests	8	3	9	12	12	4	15	8	8	6	10	7	4	8	18	9	8	7	10	5	12	8
Pensioners who receive benefits when they don't need them	5	5	4	7	7	3	11	6	4	3	6	4	4	4	12	6	6	4	2	6	5	4
Trade Unions seeking to organise strike action	4	2	4	5	5	3	3	4	4	4	5	3	3	3	2	4	3	0	8	4	3	5
Residents and organisations who consistently oppose development ('NIMBYs')	3	1	2	7	4	2	10	4	1	2	5	1	1	2	12	4	4	3	0	1	5	3
None of these	4	7	4	3	4	5	0	5	3	4	2	6	4	3	2	5	4	0	7	5	3	4
Don't know	4	8	3	3	2	5	2	5	3	3	4	4	3	6	2	5	4	7	3	4	3	5



		Eth	nicity		House	Tenure			(	Savings Am	nount			Religion		Но	use Ter	nure
	Total	White	Minority Ethnic	Under 20,000	20,000 - 39,999	40,000 - 69,999	70,000+	than	£5,000 - £19,999	£20,000 - £49,999	£50,000 - £99,999	£100,000 and above	None	Christian	Other	Own	Rent	Other
Weighted Sample	965	884	66	203	280	230	104	383	109	71	38	67	509	378	35	534	340	74
<b>Unweighted Sample</b>	965	884	62	220	270	204	111	367	109	78	42	63	473	413	35	560	335	54
·	%	%	%	%	%	%	%	%	%	%	%	%	%	%	%	%	%	%

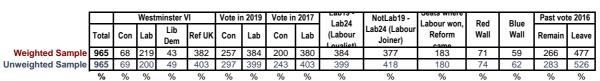
Below are some reasons that other people have put forward in favour of voting against Reform UK at the next general election. Which do you personally find most convincing? Please choose up to five.

20	20	11	23	14	21	25	20	26	24	23	14	20	21	12	22	15	34
17	16	26	15	16	21	21	14	26	22	20	15	19	15	5	18	14	28
15	15	5	17	17	14	10	15	18	15	16	12	15	14	6	16	12	19
14	13	28	16	12	16	8	14	12	20	11	13	13	15	26	14	15	8
12	12	20	8	11	18	20	11	20	10	9	12	15	10	7	13	9	25
12	11	21	13	13	12	12	12	12	14	18	10	10	13	15	11	11	17
11	10	18	10	9	13	16	12	8	8	14	14	10	11	22	13	7	15
10	10	10	7	11	10	14	9	8	9	15	11	10	10	9	12	6	14
9	9	11	8	9	14	9	10	6	17	9	17	13	6	4	11	8	3
9	9	9	6	9	10	11	9	11	12	11	6	12	5	0	8	7	21
9	8	18	9	9	8	9	11	5	9	4	12	11	7	9	10	8	6
7	7	10	7	6	9	12	7	11	6	5	13	7	6	7	6	7	15
7	7	7	6	6	8	9	6	8	18	5	9	6	8	11	7	7	9
7	7	13	8	8	4	11	8	8	9	7	6	9	7	0	8	6	6
7	7	10	4	11	7	8	7	8	13	3	8	7	7	11	7	7	16
5	5	9	6	5	3	11	6	5	6	3	7	5	7	6	6	5	5
15	16	10	16	14	11	18	13	9	16	14	9	15	17	12	14	18	11
24	24	21	29	26	20	15	26	12	16	32	23	22	26	31	23	30	10
	14 12 12 11	17	17     16     26       15     15     5       14     13     28       12     12     20       12     11     21       11     10     18       10     10     10       9     9     11       9     9     9       9     8     18       7     7     7       7     7     7       7     7     10       5     5     9       15     16     10	17     16     26     15       15     15     5     17       14     13     28     16       12     12     20     8       12     11     21     13       11     10     18     10       10     10     7     7       9     9     11     8       9     9     9     6       9     8     18     9       7     7     7     7       7     7     7     3     8       7     7     10     4       5     9     6       15     16     10     16	17     16     26     15     16       15     15     5     17     17       14     13     28     16     12       12     12     20     8     11       12     11     21     13     13       11     10     18     10     9       10     10     10     7     11       9     9     11     8     9       9     9     9     6     9       9     8     18     9     9       7     7     7     6     6       7     7     13     8     8       7     7     10     4     11       5     9     6     5       15     16     10     16     14	17         16         26         15         16         21           15         15         5         17         17         14           14         13         28         16         12         16           12         12         20         8         11         18           12         11         21         13         13         12           11         10         18         10         9         13           10         10         10         7         11         10           9         9         11         8         9         14           9         9         6         9         10           9         8         18         9         9         8           7         7         10         7         6         9           7         7         10         7         6         8         8           7         7         10         4         11         7           5         9         6         5         3           15         16         10         16         14         11	17         16         26         15         16         21         21           15         15         5         17         17         14         10           14         13         28         16         12         16         8           12         12         20         8         11         18         20           12         11         21         13         13         12         12           11         10         18         10         9         13         16           10         10         10         7         11         10         14           9         9         11         8         9         14         9           9         9         6         9         10         11           9         8         18         9         9         8         9           7         7         10         7         6         8         9           7         7         13         8         8         4         11           7         7         10         4         11         7         8           5	17         16         26         15         16         21         21         14           15         15         5         17         17         14         10         15           14         13         28         16         12         16         8         14           12         12         20         8         11         18         20         11           12         11         21         13         13         12         12         12           11         10         18         10         9         13         16         12           10         10         7         11         10         14         9           9         9         11         8         9         14         9         10           9         9         9         6         9         10         11         9           9         8         18         9         9         8         9         11           7         7         10         7         6         8         9         11           7         7         13         8         8         4	17         16         26         15         16         21         21         14         26           15         15         5         17         17         14         10         15         18           14         13         28         16         12         16         8         14         12           12         12         20         8         11         18         20         11         20           12         11         21         13         13         12         12         12         12           10         10         18         10         9         13         16         12         8           10         10         10         7         11         10         14         9         8           9         9         11         8         9         14         9         10         6           9         9         9         6         9         10         11         9         11           9         8         18         9         9         8         9         11         5           7         7         10         7<	17         16         26         15         16         21         21         14         26         22           15         15         5         17         17         14         10         15         18         15           14         13         28         16         12         16         8         14         12         20           12         12         20         8         11         18         20         11         20         10           12         11         21         13         13         12         12         12         12         14           11         10         18         10         9         13         16         12         8         8           10         10         7         11         10         14         9         8         9           9         9         11         8         9         14         9         10         6         17           9         9         9         6         9         10         11         9         11         12           9         8         18         9         9 <t< td=""><td>17       16       26       15       16       21       21       14       26       22       20         15       15       5       17       17       14       10       15       18       15       16         14       13       28       16       12       16       8       14       12       20       11         12       12       20       8       11       18       20       11       20       10       9         12       11       21       13       13       12       12       12       12       14       18         11       10       18       10       9       13       16       12       8       8       14         10       10       7       11       10       14       9       8       9       15         9       9       11       8       9       14       9       10       6       17       9         9       9       9       9       10       11       9       11       12       11         9       9       9       8       9       11       5       9</td><td>17       16       26       15       16       21       21       14       26       22       20       15         15       15       5       17       17       14       10       15       18       15       16       12         14       13       28       16       12       16       8       14       12       20       11       13         12       12       20       8       11       18       20       11       20       10       9       12         12       11       21       13       13       12       12       12       12       14       18       10         11       10       18       10       9       13       16       12       8       8       14       14         10       10       7       11       10       14       9       8       9       15       11         9       9       11       8       9       14       9       10       6       17       9       17         9       9       9       8       9       11       12       11       6</td><td>17       16       26       15       16       21       21       14       26       22       20       15       19         15       15       5       17       17       14       10       15       18       15       16       12       15         14       13       28       16       12       16       8       14       12       20       11       13       13       13         12       12       20       8       11       18       20       11       20       10       9       12       15         12       11       21       13       13       12       12       12       14       18       10       10       10         11       10       18       10       9       13       16       12       8       8       14       14       10         10       10       7       11       10       14       9       8       9       15       11       10         9       9       11       8       9       14       9       10       6       17       9       17       13         9</td><td>17       16       26       15       16       21       21       14       26       22       20       15       19       15         15       15       5       17       17       14       10       15       18       15       16       12       15       14         14       13       28       16       12       16       8       14       12       20       11       13       13       15       14         12       12       20       8       11       18       20       11       20       10       9       12       15       10         12       11       21       13       13       12       12       12       12       14       18       10       10       13         11       10       18       10       9       13       16       12       8       8       14       14       10       11         10       10       7       11       10       14       9       8       9       15       11       10       10         9       9       11       8       9       14       9       10</td><td>17       16       26       15       16       21       21       14       26       22       20       15       19       15       5         15       15       5       17       17       14       10       15       18       15       16       12       15       14       6         14       13       28       16       12       16       8       14       12       20       11       13       13       15       26         12       12       20       8       11       18       20       11       20       10       9       12       15       10       7         12       11       21       13       13       12       12       12       12       14       18       10       10       13       15         11       10       18       10       9       13       16       12       8       8       14       14       10       11       22         10       10       7       11       10       14       9       8       9       15       11       10       10       9         9       9</td><td>17       16       26       15       16       21       21       14       26       22       20       15       19       15       5       18         15       15       5       17       17       14       10       15       18       15       16       12       15       14       6       16         14       13       28       16       12       16       8       14       12       20       11       13       13       15       26       14         12       12       20       8       11       18       20       11       20       10       9       12       15       10       7       13         12       11       21       13       13       12       12       12       12       14       18       10       10       13       15       11         11       10       18       10       9       13       16       12       8       8       14       14       10       11       22       13         10       10       7       11       10       14       9       8       9       15       11</td><td>17       16       26       15       16       21       21       14       26       22       20       15       19       15       5       18       14         15       15       5       17       17       14       10       15       18       15       16       12       15       14       6       16       12         14       13       28       16       12       16       8       14       12       20       11       13       13       15       26       14       15         12       12       20       8       11       18       20       11       20       10       9       12       15       10       7       13       9         12       11       21       13       13       12       12       12       14       18       10       10       7       13       9         12       11       21       13       13       16       12       8       8       14       14       10       11       22       13       7         10       10       7       11       10       14       9       8</td></t<>	17       16       26       15       16       21       21       14       26       22       20         15       15       5       17       17       14       10       15       18       15       16         14       13       28       16       12       16       8       14       12       20       11         12       12       20       8       11       18       20       11       20       10       9         12       11       21       13       13       12       12       12       12       14       18         11       10       18       10       9       13       16       12       8       8       14         10       10       7       11       10       14       9       8       9       15         9       9       11       8       9       14       9       10       6       17       9         9       9       9       9       10       11       9       11       12       11         9       9       9       8       9       11       5       9	17       16       26       15       16       21       21       14       26       22       20       15         15       15       5       17       17       14       10       15       18       15       16       12         14       13       28       16       12       16       8       14       12       20       11       13         12       12       20       8       11       18       20       11       20       10       9       12         12       11       21       13       13       12       12       12       12       14       18       10         11       10       18       10       9       13       16       12       8       8       14       14         10       10       7       11       10       14       9       8       9       15       11         9       9       11       8       9       14       9       10       6       17       9       17         9       9       9       8       9       11       12       11       6	17       16       26       15       16       21       21       14       26       22       20       15       19         15       15       5       17       17       14       10       15       18       15       16       12       15         14       13       28       16       12       16       8       14       12       20       11       13       13       13         12       12       20       8       11       18       20       11       20       10       9       12       15         12       11       21       13       13       12       12       12       14       18       10       10       10         11       10       18       10       9       13       16       12       8       8       14       14       10         10       10       7       11       10       14       9       8       9       15       11       10         9       9       11       8       9       14       9       10       6       17       9       17       13         9	17       16       26       15       16       21       21       14       26       22       20       15       19       15         15       15       5       17       17       14       10       15       18       15       16       12       15       14         14       13       28       16       12       16       8       14       12       20       11       13       13       15       14         12       12       20       8       11       18       20       11       20       10       9       12       15       10         12       11       21       13       13       12       12       12       12       14       18       10       10       13         11       10       18       10       9       13       16       12       8       8       14       14       10       11         10       10       7       11       10       14       9       8       9       15       11       10       10         9       9       11       8       9       14       9       10	17       16       26       15       16       21       21       14       26       22       20       15       19       15       5         15       15       5       17       17       14       10       15       18       15       16       12       15       14       6         14       13       28       16       12       16       8       14       12       20       11       13       13       15       26         12       12       20       8       11       18       20       11       20       10       9       12       15       10       7         12       11       21       13       13       12       12       12       12       14       18       10       10       13       15         11       10       18       10       9       13       16       12       8       8       14       14       10       11       22         10       10       7       11       10       14       9       8       9       15       11       10       10       9         9       9	17       16       26       15       16       21       21       14       26       22       20       15       19       15       5       18         15       15       5       17       17       14       10       15       18       15       16       12       15       14       6       16         14       13       28       16       12       16       8       14       12       20       11       13       13       15       26       14         12       12       20       8       11       18       20       11       20       10       9       12       15       10       7       13         12       11       21       13       13       12       12       12       12       14       18       10       10       13       15       11         11       10       18       10       9       13       16       12       8       8       14       14       10       11       22       13         10       10       7       11       10       14       9       8       9       15       11	17       16       26       15       16       21       21       14       26       22       20       15       19       15       5       18       14         15       15       5       17       17       14       10       15       18       15       16       12       15       14       6       16       12         14       13       28       16       12       16       8       14       12       20       11       13       13       15       26       14       15         12       12       20       8       11       18       20       11       20       10       9       12       15       10       7       13       9         12       11       21       13       13       12       12       12       14       18       10       10       7       13       9         12       11       21       13       13       16       12       8       8       14       14       10       11       22       13       7         10       10       7       11       10       14       9       8

Sometimes people talk about governments being tough on groups within society. If you had to prioritise, which of the below groups would you most like to see the Labour government be tough on? Please select up to three.

Please select up to three.																		
Asylum seekers crossing the channel illegally on small boats	52	53	34	57	56	46	46	51	56	51	46	52	52	54	48	57	46	45
People who claim benefits when they don't need to	33	32	37	24	34	33	39	28	42	50	33	28	32	34	46	39	25	27
Migrants who do not integrate into British society	30	30	30	30	29	26	36	31	29	26	47	14	29	31	33	29	31	30
Oil and gas companies making large profits	29	31	11	33	33	22	24	30	30	30	19	24	30	28	31	31	29	18
Water companies who pollute rivers	26	26	24	19	27	25	28	26	30	21	16	19	26	27	21	27	21	38
Publicly funded bodies who spend money wastefully	19	18	29	13	20	21	26	21	14	20	7	17	19	20	18	20	16	24
People committing anti-social behaviour	16	16	15	19	14	17	17	15	18	11	11	19	16	17	17	17	16	13
Businesses who don't pay the minimum wage	13	12	26	13	17	14	9	15	15	12	18	15	13	12	6	11	15	13
Businesses who rip off consumers through hidden charges/making it hard to cancel services	12	12	18	12	8	18	10	9	8	3	17	28	12	10	18	10	13	18
Businesses who treat their employees badly	10	9	18	13	8	12	6	9	20	13	6	14	8	11	11	7	12	15
Campaign groups who organise disruptive protests	8	8	10	4	9	12	9	9	8	8	8	27	8	9	5	9	6	9
Pensioners who receive benefits when they don't need them	5	5	1	5	3	9	5	6	4	8	2	12	6	4	0	5	6	3
Trade Unions seeking to organise strike action	4	4	0	2	5	3	6	3	2	5	2	10	4	4	2	4	3	2
Residents and organisations who consistently oppose development ('NIMBYs')	3	3	3	2	1	6	2	3	1	1	4	11	4	2	1	4	2	1
None of these	4	4	1	7	3	4	3	3	0	6	13	0	5	3	0	3	6	6
Don't know	4	4	5	7	3	2	4	3	2	5	6	0	3	4	10	3	6	3

Fieldwork: 13th - 27th March 2025





And based on what you've seen in the news or elsewhere, is the government being too tough, not tough enough, or getting about the right balance on the below groups or not? [Respondents were randomly shown 6 groups to answer the question on] Businesses who rip off consumers through hidden charges/making it hard to cancel services																
[N=368]																
	3	14	9	0	4	2	4	4	2	4	4	2	0	5	2	2
They are being too tough on this grou		4	9 21	4	1 8	2 8	4 9	1 5	3 6	4 9	1 8	3 10	9	22	2 5	3 9
They are getting the balance about right with this grou			50	4 81	o 77	77	9 68	82	73	68	o 77	78	9 78	66	75	9 72
They are not being tough enough on this grou Don't kno		70 11	20	15	14	13	20	02 12	73 17	20	14	9	70 13	8	18	17
Businesses who treat their employees badly	v 13	. ' '	20	15	14	13	20	12	17	20	14	Э	13	0	10	17
[N=407]					_											
They are being too tough on this grou		3	11	0	2	2	6	5	2	6	1	4	2	13	3	2
They are getting the balance about right with this grou		24	27	15	27	25	20	26	19	20	24	23	25	30	22	20
They are not being tough enough on this grou		56	52	64	59	56	53	50	62	53	57	55	60	44	64	54
Don't know	v 19	16	10	22	12	17	21	19	18	21	18	18	13	13	12	24
Businesses who don't pay the minimum wage [N=390]		-				_									•	
They are being too tough on this grou		0	15	0	1	1	9	3	2	9	1	4	6	12	3	3
They are getting the balance about right with this grou		21	30	22	19	17	20	20	14	20	19	14	19	31	15	20
They are not being tough enough on this grou		65	36	77	61	63	49	53	60	49	60	56	46	49	60	57
Don't know	v <b>24</b>	14	19	2	18	19	23	24	24	23	21	26	28	9	22	20
People committing anti-social behaviour																
[N=427]					ı									ı	i	
They are being too tough on this grou		2	15	0	0	2	5	2	3	5	1	2	0	18	2	3
They are getting the balance about right with this grou		6	31	16	12	16	21	10	8	21	14	12	9	12	18	11
They are not being tough enough on this grou		86	46	79	80	76	65	80	81	65	74	74	81	68	70	74
Don't know	v 10	5	8	5	8	7	10	8	8	10	11	12	11	3	9	12
Water companies who pollute rivers [N=432]						_										
They are being too tough on this grou	4	0	15	0	1	1	7	1	3	7	1	0	0	18	4	2
They are getting the balance about right with this grou	14	43	28	11	9	6	16	6	11	16	8	12	0	25	15	9
They are not being tough enough on this grou		50	46	86	79	86	61	81	69	61	79	72	68	57	62	74
Don't know	v 15	7	10	2	11	7	17	11	17	17	12	16	32	0	18	14
Oil and gas companies making large profits [N=409]																
They are being too tough on this grou	4	6	5	0	5	2	5	3	3	5	2	3	5	14	5	2
They are getting the balance about right with this grou	17	18	35	5	12	15	19	15	11	19	13	14	18	46	19	13
They are not being tough enough on this grou	<b>69</b>	52	45	95	80	77	62	70	78	62	77	81	72	34	67	74
Don't know	v 10	23	16	0	3	6	14	12	8	14	8	2	6	7	9	12
Residents and organisations who consistently oppose development ('NIMBYs') [N=424]																
They are being too tough on this grou	10	9	11	11	13	10	10	11	9	10	9	10	10	26	6	11
They are getting the balance about right with this grou		24	41	27	18	14	30	14	25	30	15	32	21	26	28	18
They are not being tough enough on this grou		24	20	15	26	31	19	36	19	19	29	14	27	24	21	25
Don't know			29	48	43	46	41	39	47	41	47	45	42	23	44	46
Bontino		, <i>"</i> 2	23	,0	70	70	71	99	71	71	71	70	,,	20	77	40



		Pol	litical Attenti	on	Ge	nder		Αç	je		Social	Grade		Region in	n England			Country		E	ducatio	n
	Total	Low (0-2)	Medium (3- 7)	High (8- 10)	Male	Female	18-24	25- 49	50- 64	65+	ABC1	C2DE	North	Midlands	London	Rest of South	England	Wales	Scotland	Low	Med	High
Weighted Sample	965	175	584	205	500	465	77	420	257	211	456	509	290	132	110	233	765	42	157	383	366	216
Unweighted Sample	965	72	648	245	478	487	25	352	326	262	479	486	300	148	88	257	793	37	135	399	328	238
•	%	%	%	%	%	%	%	%	%	%	%	%	%	%	%	%	%	%	%	%	%	%

And based on what you've seen in the news or elsewhere, is the government being too tough, not tough enough, or getting about the right balance on the below groups or not? [Respondents were randomly shown 6 groups to answer the question on1 Businesses who rip off consumers through hidden charges/making it hard to cancel services [N=368] They are being too tough on this group 3 They are getting the balance about right with this group 9 They are not being tough enough on this group 70 Don't know 19 Businesses who treat their employees badly [N=407]They are being too tough on this group 4 They are getting the balance about right with this group 21 They are not being tough enough on this group 57 Don't know 19 Businesses who don't pay the minimum wage [N=390] They are being too tough on this group 4 They are getting the balance about right with this group 19 They are not being tough enough on this group 53 46 64 Don't know 24 51 29 People committing anti-social behaviour [N=427] They are being too tough on this group 5 They are getting the balance about right with this group 16 They are not being tough enough on this group 69 Don't know 10 Water companies who pollute rivers [N=432] They are being too tough on this group 4 They are getting the balance about right with this group 14 They are not being tough enough on this group 67 Don't know 15 Oil and gas companies making large profits [N=409] They are being too tough on this group 4 They are getting the balance about right with this group 17 They are not being tough enough on this group 69 Don't know 10 Residents and organisations who consistently oppose development ('NIMBYs') [N=424] They are being too tough on this group 10 They are getting the balance about right with this group 23 They are not being tough enough on this group 23 Don't know 44 



		Eth	nicity		House	Tenure			,	Savings Am	nount			Religion		Но	use Tei	nure
	Total	White	Minority Ethnic	Under 20,000	20,000 - 39,999	40,000 - 69,999	70,000+	than	£5,000 - £19,999	£20,000 - £49,999	£50,000 - £99,999	£100,000 and above	None	Christian	Other	Own	Rent	Other
Weighted Sample	965	884	66	203	280	230	104	383	109	71	38	67	509	378	35	534	340	74
<b>Unweighted Sample</b>	965	884	62	220	270	204	111	367	109	78	42	63	473	413	35	560	335	54
·	%	%	%	%	%	0/6	%	%	%	0/6	%	%	0/2	%	0/2	%	%	0/2

And based on what you've seen in the news or elsewhere, is the

government being too tough, not tough enough, or getting about the right balance on the below groups or not?																		
[Respondents were randomly shown 6 groups to answer the question on]																		
Businesses who rip off consumers through hidden charges/making it hard to cancel services [N=368]																		
They are being too tough on this group	3	3	3	6	0	6	4	2	3	4	0	17	3	3	0	4	2	0
They are getting the balance about right with this group	9	7	31	2	7	15	23	7	5	14	32	23	8	6	16	7	8	6
They are not being tough enough on this group		71	53 13	71	72	63	62	75	77 15	53 28	53 15	51 10	71	72	63	74	66	70
Don't know  Businesses who treat their employees badly	19	19	13	22	21	16	12	16	15	28	15	10	18	19	21	16	24	24
[N=407]	. 1			1 -		_	. 1						1.			1 -		
They are being too tough on this group	4	3	4	3	2 11	7	4	3 17	1	0	10	19 46	4	2	4	5	1 22	6 21
They are getting the balance about right with this group They are not being tough enough on this group	21 57	21 57	22 57	23 54	62	31 54	36 53	66	26 49	50 37	24 56	46 32	22 57	20 56	17 69	19 58	55	21 57
Don't know		19	16	20	26	8	6	14	49 24	13	10	2	17	21	10	19	21	16
Businesses who don't pay the minimum wage [N=390]	.0	10	70	20	20	Ü	ŭ		2,	70	70	-	1 ''		70	1 10		70
They are being too tough on this group	4	4	3	4	2	7	3	2	5	0	0	23	4	3	8	5	2	2
They are getting the balance about right with this group	19	18	34	11	22	22	27	18	16	14	38	39	18	17	29	19	17	24
They are not being tough enough on this group	53	54	42	70	41	49	47	54	56	51	55	34	49	61	49	57	49	54
Don't know	24	24	21	16	34	22	23	25	23	35	7	4	28	20	13	20	33	20
People committing anti-social behaviour [N=427]							_						_					
They are being too tough on this group	5	4	17	0	1	12	4	4	0	8	0	20	5	4	7	4	4	0
, , , ,	16	15	24	16	15	22	25	22	8	19	26	30	17	13	14	15	19	7
They are not being tough enough on this group	69	71	47	77	71	58	60	66	83	50	74	49	68	74	44	73	61	91
Don't know	10	10	12	7	12	8	10	8	10	23	0	1	10	9	35	8	16	2
Water companies who pollute rivers [N=432]																		
They are being too tough on this group	4	3	5	5	1	8	5	4	0	5	4	27	2	3	0	6	0	4
They are getting the balance about right with this group		12	39	10	13	24	22	15	21	14	27	33	9	19	18	12	16	18
They are not being tough enough on this group Don't know		68 16	49 7	73 11	68 18	55 13	51 21	67 14	64 15	68 13	52 17	41 0	70 19	66 11	73 9	68 14	66 18	66 11
Oil and gas companies making large profits	13	10	,	1 '''	10	13	21	14	15	13	17	U	1 19	11	9	14	10	11
[N=409] They are being too tough on this group	4	3	13	I 1	2	7	8	6	5	7	3	2	2	3	7	3	4	0
They are getting the balance about right with this group		ა 17	13 21	10	8	35	o 27	10	8	7 27	32	64	19	3 14	11	20	11	8 18
They are not being tough enough on this group		70	58	77	74	52	<i>57</i>	75	78	62	64	30	71	72	70	68	71	66
Don't know		10	7	12	16	6	9	9	10	3	0	3	8	11	12	9	14	8
Residents and organisations who consistently oppose development ('NIMBYs') [N=424]							- 1											
They are being too tough on this group	10	11	4	8	7	10	17	4	11	20	8	32	11	7	13	13	4	14
They are getting the balance about right with this group	23	21	47	18	19	38	19	24	26	22	20	32	21	24	27	23	24	6
They are not being tough enough on this group	23	23	18	25	22	14	32	24	18	20	35	11	21	26	21	22	23	29
Don't know	44	46	31	48	52	37	32	48	45	38	37	25	47	43	39	41	49	51





Fieldwork: 13th - 27th March 2025		1	Westr	ninster	VI	Vote i	2019	Vote in	2017	Labia -	NotLab19 -	Ocalo Wileic			Past vot	a 2016
				Lib						Lab24	Lab24 (Labour	Labour won,	Red	Blue		
	Total	Con	Lab	Dem	Ref UK	Con	Lab	Con	Lab	(Labour	Joiner)	Reform	Wall	Wall	Remain	Leave
Weighted Sample	965	68	219	43	382	257	384	200	380	384	377	183	71	59	266	477
Unweighted Sample	965	69	200	49	403	297	399	243	403	399	418	180	74	62	283	526
	%	%	%	%	%	%	%	%	%	%	%	%	%	%	%	%
Trade Unions seeking to organise strike action [N=427]																
They are being too tough on this group	10	4	26	0	5	2	11	2	8	11	3	8	4	19	11	5
They are getting the balance about right with this group		24	38	45	31	27	39	25	36	39	30	41	45	37	33	32
They are not being tough enough on this group		46	18	38	35	45	21	49	21	21	38	20	10	36	29	31
Don't know		27	18	17	28	25	28	24	34	28	29	32	41	7	28	32
Campaign groups who organise disruptive protests		,	10		20		20		01	20	20	02	.,	,	20	02
[N=452]	_				_		_	_	_		_	_	_			
They are being too tough on this group		3	16	0	7	4	9	5	5	9	3	5	9	11	5	6
They are getting the balance about right with this group		18	36	31	16	20	28	20	23	28	20	16	10	36	27	19
They are not being tough enough on this group		74	36	56	63	66	47	67	50	47	60	49	49	<i>4</i> 5	60	54
Don't know	17	6	12	12	14	10	17	8	22	17	18	29	31	7	9	20
People who claim benefits when they don't need to [N=416]															_	
They are being too tough on this group	10	3	22	5	7	3	13	3	12	13	5	10	2	24	8	8
They are getting the balance about right with this group	19	20	25	37	20	21	21	20	16	21	16	18	15	22	24	15
They are not being tough enough on this group	57	73	36	53	61	64	53	68	57	53	67	60	75	51	58	63
Don't know	14	4	17	5	13	12	13	9	15	13	12	13	9	3	11	14
Publicly funded bodies who spend money wastefully [N=409]																
They are being too tough on this group	5	4	15	0	2	1	6	3	3	6	1	2	0	3	4	2
They are getting the balance about right with this group		8	26	23	11	6	20	6	14	20	7	9	22	35	19	12
They are not being tough enough on this group	63	72	47	74	76	82	53	82	62	53	81	65	58	60	58	70
Don't know	17	16	12	4	12	10	21	8	21	21	11	24	21	2	18	15
Asylum seekers crossing the channel illegally on small boats [N=399]		•				•										
They are being too tough on this group	7	0	16	0	4	<b>l</b> 1	8	2	6	8	1	10	0	10	6	4
They are getting the balance about right with this group		0	29	0	4	1	16	2	7	16	2	13	7	24	11	3
They are not being tough enough on this group		96	42	90	89	95	66	89	80	66	93	73	89	64	73	88
Don't know		4	13	10	3	3	10	7	8	10	4	4	4	2	10	5
Migrants who do not integrate into British society [N=409]					Ü			·	Ü		·		·	_		
They are being too tough on this group	7	0	26	0	1	<b>l</b> 1	9	1	6	9	1	2	2	21	5	3
They are getting the balance about right with this group		8	25	0	6	4	14	5	9	14	6	9	11	15	11	5
They are not being tough enough on this group		80	35	94	86	81	68	81	74	68	79	83	81	48	73	81
Don't know		12	14	6	6	14	9	12	11	9	14	6	6	16	11	11
Pensioners who receive benefits when they don't need them [N=421]		1 /2	14	Ü	Ü	,	3	12		J	14	Ü	Ü	70		
They are being too tough on this group	22	25	15	44	23	25	24	25	29	24	25	24	27	26	22	25
They are getting the balance about right with this group		13	41	19	34	34	28	33	31	28	34	31	36	43	37	27
They are not being tough enough on this group		26	25	14	23	20	23	14	20	23	18	21	21	23	17	22
Don't know		36	19	24	20	21	24	28	20	24	23	24	17	8	24	26
25.111.115.11												= :		-		



																			V			0
Sample Size: 965 adults who voted Labour in 2024, and are	now Reform U	l																	T	U	u	G
Fieldwork: 13th - 27th March 2025	_	D.	olitical Attenti			ndor		٨٠٠			Social	Crada		Donien i	n England		ı	Cauntin				
			Madium (3	on High (8-		nder		Age 25-	50-					l j	n England	Rest of		Country			ducatio	
	Total	Low (0-2)	7)	10)	Male	Female	18-24		64	65+	ABC1	C2DE	North	Midlands	London	South	England	Wales	Scotland	Low	Med	High
	Sample 965	175	584	205	500	465	77	420	257	211	456	509	290	132	110	233	765	42	157	383	366	216
Unweighted	Sample 965	72	648	245	478	487	25			_	479	486	300	148	88	257	793	37	135	399	328	
Total - Holono and don't a second a stellar action	%	%	%	%	%	%	%	%	%	%	%	%	%	%	%	%	%	%	%	%	%	%
Trade Unions seeking to organise strike action [N=427]																						
They are being too tough on the	nis aroup 10	5	5	23	13	6	34	9	5	3	9	10	2	5	34	7	9	36	5	6	15	6
They are getting the balance about right with the	• .	20	35	36	41	24	39			23	34	33	40	44	27	27	34	35	28	24	38	43
They are not being tough enough on the	nis group 28	25	28	29	26	31	23	18		40	31	26	23	26	9	37	26	5	43	30	28	26
Do	n't know 29	49	31	12	20	40	4	35	28	34	27	31	35	26	29	29	30	25	24	40	20	25
Campaign groups who organise disruptive protests [N=452]		_			_	_				_							_					
They are being too tough on the		0	5	20	10	4	30	7	5	3	7	8	4	3	25	8	8	24	0	2	14	6
They are getting the balance about right with the	• .	17	19	35	24	20	35			18	28	17	23	23	28	26	25	29	10	18	24	25
They are not being tough enough on the		60	57	35	54	52	27			70	50	56	54	54	35	54	51	32	67	64	47	45
People who claim benefits when they don't need to	n't know 17	23	18	9	12	23	7	25	14	9	15	19	20	19	13	12	16	16	23	16	15	23
[N=416]		•					ÌII															
They are being too tough on the	• .	10	8	16	11	9	26	12	6	4	10	10	10	1	29	12	12	5	3	9	14	4
They are getting the balance about right with the		5	19	31	24	14	35			15	22	17	19	24	39	15	22	22	7	16	21	22
They are not being tough enough on the	nis group 57 on't know 14	58 27	62 11	40 13	52 13	62 16	11 28			70 11	57 11	57 17	59 12	59 16	18 14	53 19	52 15	57 17	79 11	59 17	58 7	50 23
Publicly funded bodies who spend money wastefully	DITERTION 14	27	11	13	13	10	20	11	10	111	11	17	12	10	14	19	15	17	11	17	1	23
[N=409]																						
They are being too tough on the	nis group 5	0	2	18	7	3	26	6	1	0	9	2	1	9	28	2	6	0	0	1	10	6
They are getting the balance about right with the	nis group 15	6	14	26	17	12	19	24	6	6	20	10	15	8	32	14	16	10	11	7	19	23
They are not being tough enough on the	0 1	56	71	47	61	65	49			85	56	69	63	70	28	64	60	50	81	71	58	53
	on't know 17	38	13	10	15	20	5	24	16	9	15	19	21	13	12	19	18	41	8	21	13	18
Asylum seekers crossing the channel illegally on small boat [N=399]		-															_					
They are being too tough on the		10	3	18	8	6	22	9	3	2	11	4	7	1	22	2	7	17	5	1	13	8
They are getting the balance about right with the	• .	10	6	26	14	7	30		1	1	14	7	7	12	42	3	12	6	1	5	15	12
They are not being tough enough on the	nis group <b>73</b> on't know <b>9</b>	56 24	85 6	51 5	73 5	72 15	23 24		89 7	96 1	63 11	82 8	82 5	77 10	35 1	75 20	72 9	67 10	82 11	85 9	68 4	60 20
Migrants who do not integrate into British society [N=409]	mickilow 9	24	ъ	э	l <sub>o</sub>	15	24	11	,	' 1	11	Ø	ວ	10	ı	∠∪	l a	10	11	Э	4	20
They are being too tough on the	nis aroup 7	7	2	19	9	5	37	10	0	0	14	2	5	2	35	3	8	0	2	3	11	10
They are getting the balance about right with the	• .	8	6	21	12	7	32	12	5	4	11	9	11	8	30	6	11	11	0	7	12	11
They are not being tough enough on the		65	80	54	69	74	31			83	66	75	74	76	30	71	68	83	88	, 78	67	64
	n't know 12	20	12	6	10	15	0			13	9	14	10	14	5	19	13	6	11	12	11	15
Pensioners who receive benefits when they don't need them [N=421]	n	_			•					•							•					
They are being too tough on the	nis group 22	18	25	20	19	26	0	20	28	29	24	21	27	19	29	18	23	21	20	20	27	20
They are getting the balance about right with the	nis group 29	14	31	38	38	20	26	29	28	32	30	28	30	39	32	26	30	24	25	30	28	29
They are not being tough enough on the	nis group 23	29	19	29	22	25	15	04	25	40	00	0.4	00	0.5	00	~=	00	31	00	0.4		
, , ,	n't know 25	38	24	14	21	29	45 29			18 20	26 20	21 30	20 24	25 17	20 20	27 29	23 24	24	22 33	24 26	23 23	22 28



Fieldwork: 13th - 27th March 2025		F4L	-!-!4.		Harras	T				Sandana An	4		1	Dallalan			T.	
<u> </u>	-	Etn	nicity	Destar		Tenure		Less		Savings An		0400 000		Religion	1	но	use Te	nure
Т	otal	White	Minority Ethnic	Under 20.000	20,000 - 39,999	40,000 - 69,999	70,000+	than	£5,000 - £19,999	£20,000 - £49,999	£50,000 - £99.999	£100,000 and above	None	Christian	Other	Own	Rent	Other
Weighted Sample 9	165	884	66	203	280	230	104	383	109	71	38	67	509	378	35	534	340	74
Unweighted Sample 9		884	62	220	270	204	111	367	109	78	42	63	473	413	35	560	335	54
	%	%	%	%	%	%	%	%	%	%	%	%	%	%	%	%	%	%
Trade Unions seeking to organise strike action	70	70	70	70	70	70	70	70	70	70	70	70	70	70	70	70	70	70
[N=427]																		
They are being too tough on this group	10 I	10	10	2	7	20	7	6	5	6	0	35	12	6	15	11	6	15
They are getting the balance about right with this group		33	34	28	32	41	38	36	42	14	46	37	32	36	40	35	31	36
They are not being tough enough on this group		27	42	32	29	21	31	28	36	47	46	18	25	32	41	29	30	19
Don't know		31	13	38	32	18	24	31	17	33	7	10	31	26	4	26	34	30
Campaign groups who organise disruptive protests		٥.	, 0	00	02		1	0.	••	00	•				•		٠.	00
[N=452]																		
They are being too tough on this group	7	8	0	4	6	13	5	3	4	6	19	32	10	3	10	8	3	20
They are getting the balance about right with this group	22	22	25	22	19	31	21	25	22	26	13	33	21	22	8	22	22	24
They are not being tough enough on this group	53	52	57	57	57	41	61	55	52	57	60	35	54	52	69	55	54	36
Don't know	17	18	18	17	17	16	13	17	22	12	8	0	15	22	13	15	21	20
People who claim benefits when they don't need to [N=416]	-			-									-					
They are being too tough on this group	10	9	19	20	6	15	3	9	5	7	5	43	11	8	10	11	7	12
They are getting the balance about right with this group	19	19	21	10	16	25	31	20	20	22	25	24	22	16	0	15	24	28
They are not being tough enough on this group	57	57	46	45	61	54	57	56	69	61	56	28	53	60	59	66	43	47
Don't know	14	15	15	26	18	6	9	15	6	11	14	6	14	16	31	8	27	13
Publicly funded bodies who spend money wastefully																		
[N=409]																		
, , , , , ,	5	5	7	4	1	12	6	5	5	5	4	26	6	2	5	6	4	0
They are getting the balance about right with this group		15	20	6	17	23	20	20	10	8	29	13	13	15	15	13	16	18
, , , , , , , , , , , , , , , , , , , ,	63	62	66	66	63	57	63	61	60	78	52	59	60	69	74	67	59	55
Don't know	17	18	7	24	19	9	11	15	25	9	15	3	21	13	6	14	21	28
Asylum seekers crossing the channel illegally on small boats																		
[N=399]		_			_		_ 1	_		_			1 _		_		_	
3, 4, 4, 4, 5, 4, 4, 4, 4, 4, 4, 4, 4, 4, 4, 4, 4, 4,	7	7	14	3	5	13	6	5	4	5	0	27	9	3	5	4	5	29
, , , , , , , , , , , , , , , , , , , ,	11	9	30	8	5	22	13	8	5	9	22	39	10	10	9	10	13	6
, , , , , , , , , , , , , , , , , , , ,	73	75	41	79	73	61	67	73	87 4	80	70	34	72	77	70	82	65	51
	9	9	14	10	17	4	14	14	4	6	8	0	9	10	16	4	17	14
Migrants who do not integrate into British society																		
[N=409]	- I	6	24	8	3	15	12	9	0	11	0	25	5	7	4	8	5	5
, , ,	7	9	24 16	8	3 7	15 24	13 8	9	3	11 9	18	35 21	9	7 10	4 19	8	11	5 15
They are getting the balance about right with this group  They are not being tough enough on this group		9 73	47	74	7 74	54	o 70	74	3 88	<i>9</i> 67	82	40	74	70	61	74	69	62
Don't know		12	47 12	10	17	6	9	8	9	13	02	40	12	13	16	10	15	02 19
Pensioners who receive benefits when they don't need them	12	12	12	10	17	6	9	0	9	13	U	4	12	13	10	10	15	19
[N=421]	22 I	24	10	25	27	10	11 I	20	22	21	20	37	22	22	11	26	21	11
They are getting the helpnes about right with this group		24		25	27	18 25	14 40	20	23 34		29 55		23	23	11	26	21	14 17
They are getting the balance about right with this group  They are not being tough enough on this group		29	20 25	26	26	35	40 34	27	34 19	35 32	55 10	45 12	29	28	40 25	34	21	17 34
ney are not being tough enough on this group  Don't know		23 24	25 45	22 27	20 28	29 18	34 11	26 27	19 23	<i>3</i> 2 13	10 6	13 5	26 22	21 29	25 24	22 18	24 34	34 35
Don't know 2	23	24	40	21	20	10	11	21	23	13	O	5		29	24	10	34	30

Fieldwork: 13th - 27th March 2025



Fieldwork: 13th - 27th March 2025		ı	West	minster	VI	Vote i	n 2019	Vote in	2017	Lau 13 -	NotLab19 -	Ocalo Wilcie			Past vo	2016
				Lib	1					Lab24	Lab24 (Labour	Labour won,	Red	Blue		
	Total	Con	Lab	Dem	Ref UK	Con	Lab	Con	Lab	(Labour	Joiner)	Reform	Wall	Wall	Remain	Leave
Weighted Sample		68	219	43	382	257	384	200	380	384	377	183	71	59	266	477
Unweighted Sample		69	200	49	403	297	399	243	403	399	418	180	74	62	283	526
Where would you place your view and the views of these parties on this spectrum? Yourself	%	%	%	%	%	%	%	%	%	%	%	%	%	%	%	%
In general, it is usually in the interests of ordinary people that there is MORE regulation placed on businesses	35	29	47	29	34	34	36	31	35	36	34	42	38	36	32	34
In general, it is usually in the interests of ordinary people that there is LESS regulation placed on businesses	17	31	21	13	19	20	18	24	15	18	18	12	17	27	19	16
Neither		11	13	21	16	17	14	16	14	14	17	15	15	13	13	16
Don't know	34	29	19	36	31	28	33	30	36	33	30	31	29	24	36	35
Labour party In general, it is usually in the interests of ordinary people that there is						1									ı	
MORE regulation placed on businesses  More regulation placed on businesses  In general, it is usually in the interests of ordinary people that there is	35	34	46	26	39	38	37	38	33	37	36	27	41	52	38	32
LESS regulation placed on businesses	17	19	20	17	17	18	16	17	15	16	18	17	15	23	15	16
Neither	9	7	8	7	10	11	9	12	10	9	11	11	6	6	9	10
Don't know	39	40	25	50	33	32	38	34	41	38	36	45	38	19	37	42
Reform UK party																
In general, it is usually in the interests of ordinary people that there is MORE regulation placed on businesses	16	15	18	22	18	18	16	16	15	16	18	15	10	10	13	16
In general, it is usually in the interests of ordinary people that there is LESS regulation placed on businesses	26	32	26	14	30	30	25	33	23	25	28	17	37	36	31	24
Neither		9 44	16 40	9 55	13 39	12 40	13 47	11 40	13 49	13 47	11 43	14 54	7 47	12 42	14 42	11 48
Don't know	41	44	40	55	39	40	41	40	49	47	43	34	47	42	42	40
Where would you place your view and the views of these parties on this spectrum? Yourself																
The NHS should remain publicly funded and free at the point of use		70	64	79	74	73	67	67	72	67	73	76	76	63	66	73
The NHS should move to an insurance-based model, like that in other countries	10	13	16	6	11	8	10	11	8	10	9	8	8	17	9	9
Neither Don't know	-	6 11	5 15	6 10	7 8	9 10	6 17	8 14	6 14	6 17	8 11	5 12	5 11	6 14	6 19	7 11
Labour party	15		15	10	0	10	17	14	14	17	11	12	11	14	19	11
The NHS should remain publicly funded and free at the point of use	50	49	66	41	47	51	53	55	46	53	49	53	61	72	49	49
The NHS should move to an insurance-based model, like that in other countries	16	18	13	20	21	17	16	13	16	16	17	12	8	10	15	15
Neither	9	7	6	19	11	12	8	11	12	8	12	9	5	3	9	12
Don't know		26	15	20	22	19	23	20	27	23	22	25	26	16	28	24
Reform UK party															=	
The NHS should remain publicly funded and free at the point of use The NHS should move to an insurance-based model, like that in other	28 29	33 23	22 32	30 27	36 30	34 28	28 29	33 28	27 30	28 29	29 30	31 27	28 36	26 44	23 30	30 28
countries																
Neither Don't know		14 30	12 33	9 34	8 26	11 27	9 33	11 28	9 34	9 33	11 30	12 30	11 25	7 23	8 38	10 32

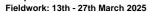


eldwork: 13th - 27th March 2025										_							_				
		Pol	litical Atten		Ge	nder		Ag		So	ocial Grad	е	Region	n England			Country		L E	ducation	n
	Total	Low (0-2)	Medium (3 7)	- High (8- 10)	Male	Female	18-24	25- 49	50- 64 65	+ AB	BC1 C2D	E Nort	h Midlands	London	Rest of South	England	Wales	Scotland	Low	Med	High
Weighted Sample	965	175	584	205	500	465	77	_	257 21	1 45	56 509	290	132	110	233	765	42	157	383	366	216
Unweighted Sample	965	72	648	245	478	487		352	326 26		79 486			88	257	793	37	135	399	328	238
nere would you place your view and the views of these parties on s spectrum?  urself	%	%	%	%	%	%	%	%	% %	9	% %	%	%	%	%	%	%	%	%	%	%
In general, it is usually in the interests of ordinary people that there is	35	27	34	47	37	33	55	38	29 30	) <sub>3</sub>	39 32	33	32	51	37	36	43	27	32	37	38
MORE regulation placed on businesses In general, it is usually in the interests of ordinary people that there is	1/	11	16	26	20	14			18 12		20 15		15	24	15	17	11	21	15	17	21
LESS regulation placed on businesses Neither		14	15	12	15	13	11	12	16 18	1	12 16	16	16	11	13	14	12	15	15	14	12
Don't know		47	36	16	28	40			36 39		29 38		37	15	35	33	34	37	38	32	30
n general, it is usually in the interests of ordinary people that there is	35	15	35	54	46	25	45	38	34 28	. 4	12 29	34	28	48	37	36	12	40	27	40	42
MORE regulation placed on businesses In general, it is usually in the interests of ordinary people that there is	17	16	16	19	18	15	19	17	15 17	, 1	18 16	13	16	26	15	16	29	16	16	18	15
LESS regulation placed on businesses Neither	9	6	10	8	8	10	4	7	12 1	١.	7 11	9	9	9	10	9	13	6	12	6	9
Don't know		63	39	19	29	50		37	40 45				47	17	38	39	45	38	44	36	34
orm UK party In general, it is usually in the interests of ordinary people that there is MORE regulation placed on businesses		9	17	19	19	13	16	15	15 18	1	15 16	14	13	20	18	16	14	16	15	14	21
In general, it is usually in the interests of ordinary people that there is LESS regulation placed on businesses		12	26	37	33	18	29	29	25 20	) 3	32 20	22	24	27	30	26	17	29	20	30	29
Neither	12	9	12	14	10	13	7	11	10 15	1	12 12	11	14	14	11	12	21	7	14	10	10
Don't know	47	70	45	31	38	56	48	44	50 47	4	11 52	52	49	39	41	46	47	48	51	46	40
ere would you place your view and the views of these parties on spectrum?  It is a spectrum?																					
The NHS should remain publicly funded and free at the point of use		65	73	64	70	69	80	64	72 73	7	70 69	69	67	56	73	68	84	74	70	69	70
The NHS should move to an insurance-based model, like that in other countries		9	8	17	11	8	9	15	7 5	1	12 8	9	12	23	7	11	2	8	8	11	13
Neither		3	6	8	6	6	0	5	7 9		6 6	4	7	10	6	6	5	5	6	6	7
Don't know	15	23	13	11	13	16	11	16	15 12		13 16		14	11	14	15	9	13	17	14	10
bour party		I 00			I		I		<b>.</b>	. 1 -		1	45		40	l =0	40	40	Lac		
The NHS should remain publicly funded and free at the point of use The NHS should move to an insurance-based model, like that in other		20	52	69	60	38	62	49	52 42	5	58 42	48	45	61	48	50	49	49	38	59	55
countries		16	15	18	14	17	16	18	16 12	1	15 17	16	19	21	13	16	12	14	17	13	17
Neither		11	10	7	8	11	0	9	8 15		8 11		8	11	10	10	9	9	14	6	6
Don't know	25	52	24	7	17	34	22	23	25 30	1	19 31	26	28	7	29	25	30	27	30	22	22
form UK party  The NHS should remain publicly funded and free at the point of use	28	18	30	27	28	27	26	25	29 32	2 2	27 28	26	39	30	26	29	27	21	32	24	25
The NHS should move to an insurance-based model, like that in other		19	27	41	36	22			29 23		32 26		20	37	29	29	30	27	22	33	34
countries																					
Neither Don't know		6 57	11 32	10 21	9 28	11 40	3 33	10 35	8 13 34 32		9 10 32 36		7 34	11 22	9 37	10 32	10 33	8 44	12 34	7 35	10 32
Don't know	34	37	32	۷ ا	20	40	55	55	J <del>-1</del> J2		<i>∟</i> 30	31	J <del>-1</del>	~~	31	52	55		54	JJ	52



Fieldwork: 13th - 27th March 2025		Ethnicity Unde			House	Tenure			5	Savings An	nount			Religion		Но	use Te	nure
ļ	Total	White	Minority	Under	20,000 -	40,000 -	70,000+	than	£5,000 -	£20,000 -	£50,000 -	£100,000	None	Christian	Other	Own	Rent	Other
			Ethnic	20,000	39,999	69,999	·	25 000	£19,999	£49,999	£99,999	and above	None					
Weighted Sample		884	66	203	280	230	104	383	109	71	38	67	509	378	35	534	340	74
Unweighted Sample		884	62	220	270	204	111	367	109	78	42	63	473	413	35	560	335	54
Where would you place your view and the views of these parties on this spectrum?	%	%	%	%	%	%	%	%	%	%	%	%	%	%	%	%	%	%
Yourself In general, it is usually in the interests of ordinary people that there is MORE regulation placed on businesses	35	36	27	35	29	47	39	36	35	36	39	45	39	30	35	34	35	43
In general, it is usually in the interests of ordinary people that there is LESS regulation placed on businesses	17	16	32	15	17	17	25	17	23	23	21	26	14	21	15	19	12	19
	14	14	12	17	15	12	14	13	15	17	21	13	12	18	6	13	15	19
Don't know	34	34	28	33	39	24	21	34	26	24	19	16	35	31	44	34	37	19
Labour party							1	Ī										
In general, it is usually in the interests of ordinary people that there is  MORE regulation placed on businesses In general, it is usually in the interests of ordinary people that there is	35	35	35	30	30	45	48	31	46	32	46	74	36	35	23	41	27	29
LESS regulation placed on businesses	17	16	19	22	15	17	18	21	10	30	18	4	15	18	18	13	21	15
Neither	9	9	12	11	10	7	8	9	13	15	12	2	7	12	17	8	10	15
Don't know	39	40	33	38	45	31	25	39	31	23	24	20	42	35	43	38	41	40
Reform UK party				•									•			•		
In general, it is usually in the interests of ordinary people that there is MORE regulation placed on businesses	16	15	23	22	16	13	17	18	18	18	10	18	13	17	22	14	20	12
In general, it is usually in the interests of ordinary people that there is LESS regulation placed on businesses	26	27	19	20	22	32	38	24	25	42	42	34	27	25	14	27	22	36
Neither	12	11	19	16	11	10	12	15	15	15	16	5	8	16	14	11	13	10
Don't know	47	47	39	42	51	45	32	44	42	25	32	43	52	42	50	48	46	42
Where would you place your view and the views of these parties on this spectrum? Yourself	Ī			-												•		
The NHS should remain publicly funded and free at the point of use	69	71	63	72	70	69	69	69	74	60	66	75	71	69	66	70	69	74
The NHS should move to an insurance-based model, like that in other countries	10	9	18	4	10	14	20	11	11	23	19	5	8	12	14	9	11	9
Neither	6	5	14	8	6	5	2	7	2	9	1	3 17	5	6	16	5	7	7
Don't know  Labour party	15	15	5	16	14	12	9	13	12	7	14	17	16	12	3	16	14	11
The NHS should remain publicly funded and free at the point of use	50	50	43	37	48	55	71	46	54	61	55	76	52	48	33	55	40	49
The NHS should move to an insurance-based model, like that in other countries	16	15	27	21	12	20	15	19	17	18	15	6	14	16	28	12	20	14
Neither	9	9	20	13	10	6	2	9	4	6	13	2	7	13	20	8	13	4
	25	27	10	30	31	18	11	26	25	16	17	16	27	24	19	24	27	32
Reform UK party	20	21	10		31	10		20	20	10	",	10	1 -	47	10	1 47	21	52
The NHS should remain publicly funded and free at the point of use The NHS should move to an insurance-based model, like that in other		28	28	32	28	21	38	31	24	31	38	23	25	30	25	28	30	11
countries	29	29	36	25	27	34	30	27	28	44	30	40	29	29	29	27	27	47
Neither Don't know	10 34	9 35	16 20	12 32	8 37	12 33	8 24	12 31	7 41	3 21	7 25	5 32	8 38	11 30	22 24	8 36	12 30	6 36
			-		-			-			-	-	•					







Ficiawork. Total - 27 th March 2020		I	Westr	ninster	VI	Vote i	n 2019	Vote i	n 2017	Lau13 -	NotLab19 -	Ocalo Wileic			Past vo	te 2016
	Total	Con	Lab	Lib Dem	Ref UK	Con	Lab	Con	Lab	Lab24 (Labour	Lab24 (Labour Joiner)	Labour won, Reform	Red Wall	Blue Wall	Remain	
Weighted Sample	965	68	219	43	382	257	384	200	380	384	377	183	71	59	266	477
Unweighted Sample	965	69	200	49	403	297	399	243	403	399	418	180	74	62	283	526
	%	%	%	%	%	%	%	%	%	%	%	%	%	%	%	%
Where would you place your view and the views of these parties on this spectrum?  Yourself																
Right now, the priority should be investing in front-line public services – even if that means raising taxes on ordinary people	28	23	40	26	28	28	30	27	30	30	27	35	43	25	25	29
Right now, the priority should be cutting taxes on ordinary people – even if that means cutting spending on front-line	28	36	27	33	31	32	27	30	24	27	29	22	19	34	30	27
Neither Don't know		19 22	13 21	16 25	17 24	17 23	15 29	16 27	16 30	15 29	18 26	13 31	15 24	9 32	15 30	17 27
Labour party	29	22	21	25	24	23	29	21	30	29	20	31	24	32	30	21
Right now, the priority should be investing in front-line public services – even if that means raising taxes on ordinary people	46	47	52	41	52	50	46	50	43	46	47	41	56	57	47	44
Right now, the priority should be cutting taxes on ordinary people – even if that means cutting spending on front-line	15	14	20	19	16	13	18	15	16	18	15	20	8	18	18	14
Neither		13	5	3	8	10	7	10	8	7	9	5	8	4	6	10
Don't know	32	26	23	37	24	27	29	26	33	29	29	34	28	21	29	32
Reform UK party		_													_	
Right now, the priority should be investing in front-line public services – even if that means raising taxes on ordinary people	14	9	22	6	16	13	17	13	15	17	13	16	20	14	12	15
Right now, the priority should be cutting taxes on ordinary people – even if that means cutting spending on front-line	32	35	29	41	40	35	29	38	27	29	34	31	30	47	33	30
Neither		17	10	14	11	13	12	12	12	12	13	5	10	8	13	11
Don't know	43	39	39	39	33	38	42	36	45	42	40	47	40	31	42	44
Where would you place your view and the views of these parties on this spectrum? Yourself Overall, Britain having more millionaires and billionaires would be a bad		Ī				Ī									I	
sign for everyone else – they are probably getting rich at other people's expense	42	40	46	46	38	32	43	31	45	43	35	44	36	52	37	40
Overall, Britain having more millionaires and billionaires would be a good sign for everyone else – they are probably getting rich creating something of value that benefits the wider economy	19	24	23	9	24	24	19	24	17	19	22	13	25	27	23	19
Neither	12	15	12	16	15	16	11	15	12	11	14	12	15	11	14	13
Don't know	26	20	19	29	24	28	27	30	27	27	29	30	23	10	26	28
Labour party																
Overall, Britain having more millionaires and billionaires would be a bad sign for everyone else – they are probably getting rich at other people's expense	29	24	43	21	30	28	31	30	26	31	27	26	33	49	31	26
Overall, Britain having more millionaires and billionaires would be a good sign for everyone else – they are probably getting rich creating something of value that benefits the wider economy	26	28	28	31	30	25	29	24	28	29	25	26	20	23	26	27
Neither	11	19	11	9	11	13	9	11	11	9	12	12	15	10	10	10
Don't know	33	29	18	39	29	34	32	35	35	32	36	36	33	19	32	37
Reform UK party		-				-									-	
Overall, Britain having more millionaires and billionaires would be a bad sign for everyone else – they are probably getting rich at other people's expense	17	12	20	23	18	15	17	17	18	17	15	13	13	12	14	18
Overall, Britain having more millionaires and billionaires would be a good sign for everyone else – they are probably getting rich creating	33	40	35	20	38	37	33	35	28	33	34	30	35	27	37	30
something of value that benefits the wider economy Neither	12	17	16	14	11	12	11	11	13	11	12	16	21	21	14	12
Don't know		30	30	42	33	36	38	37	41	38	38	41	32	40	35	40



Fieldwork: 13th - 27th March 2025																						
		Pol	itical Attenti		Ge	nder	ļ.,	Ag		[	Social	Grade	ļ ,	Region in	England			Country		E	ducatio	n
	Total	Low (0-2)	Medium (3- 7)	High (8- 10)	Male	Female	18-24	25- 49	50- 64	65+	ABC1	C2DE	North	Midlands	London	Rest of South	England	Wales	Scotland	Low	Med	High
Weighted Sample	965	175	584	205	500	465	77	420		211	456	509	290	132	110	233	765	42	157	383	366	216
Unweighted Sample	965	72	648	245	478	487	25	352		262	479	486	300	148	88	257	793	37	135	399	328	238
	%	%	%	%	%	%	%	%	%	%	%	%	%	%	%	%	%	%	%	%	%	%
Where would you place your view and the views of these parties on																						
this spectrum?																						
Yourself Right now, the priority should be investing in front-line public services –		I			ı		ı			ı		ĺ	ı				1			ı		
even if that means raising taxes on ordinary people	28	19	27	38	30	25	38	26	27	29	28	28	29	25	37	26	28	40	22	27	32	23
Right now, the priority should be cutting taxes on ordinary people – even	28	200	00	24	24	24	32	29	20	25	20	24	20	28	22	33	07	22	33	24	27	35
if that means cutting spending on front-line		26	26	34	31			29	26	25	32		-		33	33	27					
Neither		12	17	17	15	17	13	17		16	17	15	15	21	11	13	15	15	21	16	16	16
Don't know	29	44	30	11	24	33	17	28	32	30	23	33	36	26	19	29	30	23	24	34	25	26
<b>Labour party</b> Right now, the priority should be investing in front-line public services –		I			ı		ı			ı		ĺ	ı				1			ı		
even if that means raising taxes on ordinary people	46	24	46	63	53	37	60	47	47	36	50	42	44	41	57	42	45	49	50	38	51	51
Right now, the priority should be cutting taxes on ordinary people – even		40	45	00	47	40	40	45		40	40	45	40	40	00	4.4	4.5	40	4.4	47		45
if that means cutting spending on front-line	15	10	15	20	17	13	13	15	14	18	16	15	13	16	22	14	15	18	14	17	14	15
Neither	7	3	9	5	5	9	0	6		11	7	7	7	10	4	8	7	8	5	7	8	6
Don't know	32	62	30	12	24	41	27	32	31	36	27	36	36	33	17	35	33	25	31	39	28	28
Reform UK party  Right now, the priority should be investing in front-line public services –		Ī			ī		I			ı		ĺ	1				1			ı		
even if that means raising taxes on ordinary people	14	9	14	20	15	13	6	16	15	14	14	14	16	16	19	14	16	5	10	14	13	17
Right now, the priority should be cutting taxes on ordinary people – even		4.0		40	00		4-				0.5		0.4				0.0	40				
if that means cutting spending on front-line	32	19	31	46	38	25	45	32	32	27	35	29	31	30	26	32	30	43	36	26	35	36
Neither		2	13	11	10	12	6	12		13	11	11	8	13	12	11	11	17	11	10	11	12
Don't know	43	70	42	23	37	49	42	41	43	47	40	46	45	40	43	43	43	35	44	50	40	35
Where would you place your view and the views of these parties on																						
this spectrum?																						
Yourself																						
Overall, Britain having more millionaires and billionaires would be a bad		Ī																				
sign for everyone else – they are probably getting rich at other people's	42	37	42	44	38	46	64	46	38	30	46	38	39	41	51	39	41	64	39	32	45	53
expense																						
Overall, Britain having more millionaires and billionaires would be a good sign for everyone else – they are probably getting rich creating	19	5	19	31	25	13	17	19	20	19	23	16	16	21	25	19	19	0	27	15	24	19
sign for everyone else – they are probably getting first cleating something of value that benefits the wider economy	19	3	19	31	25	13	· · ·	19	20	19	23	10	10	21	25	19	19	U	21	13	24	19
Neither	12	11	14	9	14	10	8	11	12	17	11	14	11	15	8	14	12	12	12	16	9	11
Don't know	26	46	24	15	22	31	11	24	30	34	21	32	33	23	16	28	28	24	22	36	21	17
Labour party							•															
Overall, Britain having more millionaires and billionaires would be a bad		47	05	40	00	04		00	00	00	0.4	0.4	00	0.5	<b>54</b>	0.4	00	45	00	00	00	00
sign for everyone else – they are probably getting rich at other people's expense	29	17	25	49	36	21	56	28	28	22	34	24	29	25	51	24	30	15	28	23	36	28
Overall, Britain having more millionaires and billionaires would be a good																						
sign for everyone else – they are probably getting rich creating	26	13	30	27	28	25	17	30	27	20	27	25	25	26	26	25	25	31	29	24	26	31
something of value that benefits the wider economy																						
Neither		11	12	11	12	10	15	11		15	11	12	11	13	7	17	13	12	6	12	12	10
Don't know	33	59	33	13	24	44	11	31	36	42	28	38	35	36	16	34	32	41	37	42	26	31
Reform UK party  Overall, Britain having more millionaires and billionaires would be a bad		I			ı		ı			ı		ĺ	ı				1			ı		
sign for everyone else – they are probably getting rich at other people's	17	11	17	21	16	17	17	18	14	16	17	16	16	15	23	17	17	14	15	15	18	17
expense												-										
Overall, Britain having more millionaires and billionaires would be a good																						
sign for everyone else – they are probably getting rich creating	33	17	33	45	39	26	43	34	31	28	39	27	28	33	35	32	31	24	43	24	39	38
something of value that benefits the wider economy Neither	12	11	13	12	14	10	12	12	12	12	13	12	13	13	13	11	12	20	9	14	12	10
Don't know		61	37	22	30	47	28	35		43	31	45	43	39	29	40	39	42	33	47	32	34
Bontanon		· •	٠.			••		-		٠٠ ا	٠.			-					-		-	٠.



Fieldwork: 13th - 27th March 2025	Т	Eth	ni altı	1	Цана	Tanura				avinas A	t		ı	Dalinia-		l u-	uaa Tar	
		±τh	nicity Minority	Hadar	20,000 -	Tenure 40,000 -		Less		Savings Am £20,000 -	£50,000 -	£100,000	<del>                                     </del>	Religion		но	use Ten	ure
-	Γotal	White	Minority Ethnic	Under 20,000	20,000 - 39,999	40,000 - 69,999	70,000+	than	£5,000 - £19,999	£20,000 - £49,999	£99,999	and above	None	Christian	Other	Own	Rent	Other
Weighted Sample	965	884	66	203	280	230	104	383	109	71	38	67	509	378	35	534	340	74
	965	884	62	220	270	204	111	367	109	78	42	63	473	413	35	560	335	54
	%	%	%	%	%	%	%	%	%	%	%	%	%	%	%	%	%	%
Where would you place your view and the views of these parties on this spectrum? Yourself		,0	,0		,,	,,	,0	,,	,,	70	,0	,,		~	,,	,,,	,,	,0
Right now, the priority should be investing in front-line public services – even if that means raising taxes on ordinary people	28	28	23	27	26	37	26	28	30	19	25	45	28	29	22	30	25	24
Right now, the priority should be cutting taxes on ordinary people – even if that means cutting spending on front-line	28	27	42	23	29	30	34	29	30	38	33	27	27	28	28	28	28	23
9 , 9	16	16	16	19	15	14	20	15	18	17	24	9	17	15	15	15	17	18
Don't know	29	29	19	32	30	19	20	28	22	26	19	18	28	28	35	27	30	34
Labour party				<u>-</u> -												-		
Right now, the priority should be investing in front-line public services –	46	46	47	37	45	54	54	45	52	45	51	74	49	41	63	47	42	51
even if that means raising taxes on ordinary people	<b>-</b> "	40	47	31	40	34	34	40	32	40	31	74	43	41	03	41	42	31
Right now, the priority should be cutting taxes on ordinary people – even if that means cutting spending on front-line	15	14	25	19	11	19	19	17	14	21	15	11	12	21	2	14	19	4
Neither	7	7	5	8	7	5	4	7	7	9	7	3	6	9	8	8	6	4
	32	33	23	36	36	23	23	30	27	26	27	13	34	29	27	31	33	41
Reform UK party	•												•			•		
Right now, the priority should be investing in front-line public services – even if that means raising taxes on ordinary people	14	13	21	18	11	15	21	16	12	14	16	18	12	17	18	15	15	10
Right now, the priority should be cutting taxes on ordinary people - even	32	32	38	26	32	36	39	33	37	42	34	34	34	29	29	31	30	39
if that means cutting spending on front-line	l	11	4.4	40	40	11	0	13	11	7	12	11		14	44	11	40	6
	11 43	44	14 27	10 46	12 45	39	6 33	38	40	37	38	37	8 46	40	11 42	43	12 43	6 45
Where would you place your view and the views of these parties on this spectrum?  Yourself  Overall, Britain having more millionaires and billionaires would be a bad	.			l			1						l			1		
sign for everyone else – they are probably getting rich at other people's expense  Overall, Britain having more millionaires and billionaires would be a good	42	42	43	36	43	50	41	48	43	37	26	41	43	40	49	40	42	53
sign for everyone else – they are probably getting rich creating something of value that benefits the wider economy	19	19	27	18	19	18	34	18	25	22	33	32	17	22	9	22	17	8
	12	12	11	17	10	11	11	9	14	15	19	13	14	11	25	10	14	17
Don't know	26	27	19	29	28	20	14	25	18	27	22	14	27	27	17	27	27	22
Labour party				•														
Overall, Britain having more millionaires and billionaires would be a bad sign for everyone else – they are probably getting rich at other people's expense	29	29	27	22	24	42	40	26	30	23	32	65	31	27	14	31	23	38
Overall, Britain having more millionaires and billionaires would be a good	26	25	34	30	23	30	28	30	37	30	26	16	25	28	22	25	29	22
something of value that benefits the wider economy																		
Neither Don't know	11	11 35	22 16	14 35	12 41	9 20	10 22	12 32	8 26	9 38	20 22	5 14	11 34	11 35	32 31	10 35	13 35	15 25
Reform UK party	33	33	10	33	41	20	22	32	20	30	22	14	34	33	31	33	33	23
Overall, Britain having more millionaires and billionaires would be a bad sign for everyone else – they are probably getting rich at other people's expense	17	17	17	20	14	18	16	20	20	9	10	26	16	18	10	16	19	11
	33	32	41	28	29	41	44	32	32	41	46	31	31	34	43	31	31	49
	12	12	20	13	12	15	9	11	14	11	23	18	12	11	22	11	14	7
Don't know	38	39	21	40	44	27	31	37	33	39	21	25	41	38	25	41	36	33

Sample Size: 965 adults who voted Labour in 2024, and are now Reform UK curious (5+ on 0-10 consideration scale)



Ficiawork. 15th - 27th March 2025			Westr	minster	VI	Vote ii	n 2019	Vote i	n 2017	Labia -	NotLab19 -	Jeats Wilere	D. d	Di	Past vot	te 2016
	Total	Con	Lab	Lib Dem	Ref UK	Con	Lab	Con	Lab	Lab24 (Labour	Lab24 (Labour Joiner)	Labour won, Reform	Red Wall	Blue Wall	Remain	Leave
Weighted Sample		68	219	43	382	257	384	200	380	384	377	183	71	59	266	477
Unweighted Sample	_	69	200	49 %	403	297	399	243	403	399	418	180	74	62	283	526
Where would you place your view and the views of these parties on this spectrum? Yourself	%	%	%	%	%	%	%	%	%	%	%	%	%	%	%	%
Britain should not leave the European Convention on Human Rights, and should keep human rights legislation in place, even if it restricts what government can do to reduce immigration	26	42	40	33	20	21	28	19	24	28	21	27	16	33	31	20
Britain should leave the European Convention on Human Rights and repeal relevant human rights legislation if it helps to increase what government can do to reduce immigration	36	32	25	36	50	51	32	53	34	32	47	36	34	35	29	47
Neither		12	11	3	10	10	10	8	11	10	10	10	16	12	10	10
Don't know	27	14	23	28	20	18	30	20	32	30	22	27	34	20	30	23
Labour party  Britain should not leave the European Convention on Human Rights, and should keep human rights legislation in place, even if it restricts what government can do to reduce immigration Britain should leave the European Convention on Human Rights and	44	44	53	34	51	46	45	48	40	45	44	39	52	66	46	44
repeal relevant human rights legislation if it helps to increase what government can do to reduce immigration	15	16	16	25	14	14	16	12	17	16	15	21	14	8	15	17
Neither		16	7	3	11	11	9	9	9	9	10	8	7	4	8	9
Don't know	33	24	24	38	23	28	29	31	34	29	31	32	27	22	31	31
Reform UK party  Britain should not leave the European Convention on Human Rights, and should keep human rights legislation in place, even if it restricts what government can do to reduce immigration Britain should leave the European Convention on Human Rights and repeal relevant human rights legislation if it helps to increase what government can do to reduce immigration		9 46	21	2 65	11 62	8	16 47	8 58	13 46	16 47	9 56	10 47	11 51	13 57	12 46	9 55
government can do to reduce immigration Neither	8	22	8	3	7	9	8	7	8	8	8	8	8	9	11	7
Don't know		23	34	30	19	26	30	27	32	30	28	34	29	21	31	29
Where would you place your view and the views of these parties on this spectrum? Yourself Government should take greater action to reduce the UK's greenhouse		Ī			Ī										Ī	
gas emissions, even if that causes some inconvenience or cost to ordinary people in the short-term  Government should NOT take action to reduce the UK's greenhouse	30	19	48	30	25	28	29	23	28	29	30	27	18	51	27	27
gas emissions if it is going to mean cost or inconvenience for ordinary people – even if that means missing climate change targets	29	38	24	28	38	34	27	36	25	27	32	26	20	26	25	33
Neither Don't know		26 17	9 19	13 29	17 20	19 19	14 30	19 23	17 30	14 30	17 21	21 27	29 33	9 14	16 33	16 24
Labour party		-			-										_	
Government should take greater action to reduce the UK's greenhouse gas emissions, even if that causes some inconvenience or cost to ordinary people in the short-term	47	43	57	55	51	48	46	48	41	46	47	41	52	56	48	44
Government should NOT take action to reduce the UK's greenhouse gas emissions if it is going to mean cost or inconvenience for ordinary people – even if that means missing climate change targets	11	14	14	8	11	13	14	13	12	14	13	12	9	10	14	11
Neither Don't know		16 27	9 20	8 29	12 26	14 25	10 31	13 26	12 35	10 31	14 26	14 32	10 29	7 26	10 27	12 32
23.11.11.01.																




																			V			<b>8</b>
Sample Size: 965 adults who voted Labour in 2024, and are now Ref Fieldwork: 13th - 27th March 2025	form L	J																	Y	O	U	Gov
		Po	litical Attent		Ge	nder		Ą			Social	Grade		Region i	n England			Country	,	Е	ducatio	n
	Total	Low (0-2)	Medium (3 7)	- High (8- 10)	Male	Female	18-24	25- 49	50- 64	65+	ABC1	C2DE	North	Midlands	London	Rest of South	England	Wales	Scotland	Low	Med	High
Weighted Sample		175	584	205	500	465	77	420	257	211			290	132	110	233	765	42	157	383	366	
Unweighted Sample	965	72	648	245	478	487	25	352		262	479	486	300	148	88	257	793	37	135	399	328	238
Where would you place your siew and the views of these postice on	%	%	%	%	%	%	%	%	%	%	%	%	%	%	%	%	%	%	%	%	%	%
Where would you place your view and the views of these parties on this spectrum?  Yourself																						
Britain should not leave the European Convention on Human Rights,		Ī			ı		1			ı			ı							1		
and should keep human rights legislation in place, even if it restricts	26	18	22	44	33	19	50	29	21	19	32	21	21	30	42	21	26	31	28	21	27	35
what government can do to reduce immigration																	-					
Britain should leave the European Convention on Human Rights and																						
repeal relevant human rights legislation if it helps to increase what	36	24	41	34	39	33	16	31	43	45	36	36	34	25	31	45	35	32	41	38	35	34
government can do to reduce immigration																						
Neither		14	9	10	9	11	7	12		10	7	13	10	10	12	7	10	7	14	11	12	6
Don't know	27	43	28	12	19	36	27	28	27	26	24	30	34	36	15	26	29	30	17	31	25	25
Labour party											i											
Britain should not leave the European Convention on Human Rights,		00	40	07	- 4	00	00		47	0.4		00	40	00		4.4		40	40	0.5		E4
and should keep human rights legislation in place, even if it restricts		22	43	67	54	33	62	44	47	34	50	38	43	36	55	44	44	40	46	35	50	51
what government can do to reduce immigration Britain should leave the European Convention on Human Rights and																						
repeal relevant human rights legislation if it helps to increase what		12	16	14	16	14	3	16	18	15	16	14	15	19	20	12	15	14	14	17	15	13
government can do to reduce immigration		12	10	14	10	14	3	10	10	15	10	14	15	19	20	12	15	14	14	17	13	13
Neither		7	10	5	7	10	3	9	5	13	6	10	7	11	9	8	8	11	9	10	6	9
Don't know		60	31	14	23	43	32	31		38		37	36	34	16	36	33	36	31	38	30	27
Reform UK party			0.	• •				٠.	00	00		٥.		٥.			00		٥.	00	00	
Britain should not leave the European Convention on Human Rights,					I		1						Ī									
and should keep human rights legislation in place, even if it restricts	12	10	10	20	14	10	21	13	12	8	14	10	9	22	22	10	13	1	10	12	12	13
what government can do to reduce immigration																						
Britain should leave the European Convention on Human Rights and																						
repeal relevant human rights legislation if it helps to increase what	48	27	51	57	55	41	40	47	52	48	50	47	46	38	42	51	46	62	56	42	52	52
government can do to reduce immigration				_		_				_	_		_						_		_	_
Neither		6	8	7	8	8	0	10	6	9	7	8	8	8	11	6	8	10	7	9	5	9
Don't know	32	57	31	15	24	41	39	30	31	35	29	35	37	32	26	33	33	27	27	37	31	26
Where would you place your view and the views of these parties on this spectrum?																						
Yourself											1						1					
Government should take greater action to reduce the UK's greenhouse						00		٠.			0.1	c=		6.4	4.	0.1	66	60	66		00	00
gas emissions, even if that causes some inconvenience or cost to		28	26	45	32	29	70	31	26	20	34	27	28	34	44	31	32	23	23	25	33	33
ordinary people in the short-term																						
Government should NOT take action to reduce the UK's greenhouse gas emissions if it is going to mean cost or inconvenience for ordinary		11	32	34	33	24	27	25	32	22	30	27	24	22	26	30	26	28	41	26	31	30
people – even if that means missing climate change targets			32	34	33	24	21	25	32	32	30	21	24	22	20	30	20	20	41	20	31	30
people – even il that means missing climate change targets Neither		22	14	11	17	13	0	17	13	17	13	17	17	17	11	14	15	19	12	18	10	17
Don't know		39	28	11	19	35	4	27		31		29	31	27	20	25	27	29	24	31	26	19
Labour party	20	55	20		13	55	1 7	21	20	01	20	25	01	21	20	20	21	23	2-7	31	20	10
Government should take greater action to reduce the UK's greenhouse		1			l		ı				l		I							1		
gas emissions, even if that causes some inconvenience or cost to		26	48	63	56	37	65	49	48	34	55	40	42	45	55	44	45	53	55	38	55	50
ordinary people in the short-term																						
Government should NOT take action to reduce the UK's greenhouse					I		1															
gas emissions if it is going to mean cost or inconvenience for ordinary	11	8	11	14	11	11	7	10	13	14	10	13	12	13	13	11	12	7	10	14	8	11
people – even if that means missing climate change targets					I		1															
Neither		14	11	10	11	11	8		10			12	15	11	5	11	11	7	10	14	8	12
Don't know	31	53	30	14	22	40	21	31	29	36	26	35	31	31	27	35	32	33	26	35	29	27



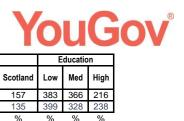
Fleidwork: 13th - 27th March 2025		Fth	nicity		House	Tenure			9	Savings An	nount			Religion		Нο	use Tei	nure
<b> </b>			Minority	Under	20,000 -	40,000 -		Less		£20,000 -	£50.000 -	£100,000	1	- J				
	Total	White	Ethnic	20,000	39,999	69,999	70,000+	than	£19,999	£49,999	£99,999	and above	None	Christian	Other	Own	Rent	Other
Weighted Sample	965	884	66	203	280	230	104	383	109	71	38	67	509	378	35	534	340	74
Unweighted Sample		884	62	220	270	204	111	367	109	78	42	63	473	413	35	560	335	54
	%	%	%	%	%	%	%	%	%	%	%	%	%	%	%	%	%	%
Where would you place your view and the views of these parties on	,,	,,	,0	,,	,0	,0	,,	,,	,,	,,	,,	,,	,,	,0	,,	, 0	,,	,,
this spectrum?																		
Yourself																		
Britain should not leave the European Convention on Human Rights,				Ī									I			Ī		
and should keep human rights legislation in place, even if it restricts	26	25	43	21	26	34	37	28	33	30	30	36	24	26	51	25	27	27
what government can do to reduce immigration			-				-											
Britain should leave the European Convention on Human Rights and																		
repeal relevant human rights legislation if it helps to increase what	36	37	33	38	35	33	43	35	33	38	46	35	36	38	26	39	35	22
government can do to reduce immigration		•																
	10	10	12	11	13	10	4	12	8	4	13	16	10	9	12	10	12	8
Don't know	27	29	11	31	27	22	17	25	25	28	11	13	30	27	11	26	26	42
Labour party		20	• • •	0.				20	20	20		10	00		• •	1 20		
Britain should not leave the European Convention on Human Rights,				1									ı			I		
and should keep human rights legislation in place, even if it restricts	44	44	44	37	40	50	68	43	43	46	48	84	45	41	53	47	38	45
what government can do to reduce immigration			77	57	40	50	00	40	40	40	40	04	45	71	00	"'	50	40
Britain should leave the European Convention on Human Rights and																		
repeal relevant human rights legislation if it helps to increase what	15	14	29	23	12	17	11	18	16	22	11	4	15	16	15	13	20	5
government can do to reduce immigration	15	1-7	23	23	12	"		10	10	22		-	13	10	70	10	20	3
Neither	8	8	10	8	11	8	2	10	5	3	16	3	6	11	14	7	11	7
Don't know	33	34	17	32	38	25	19	30	36	28	26	9	34	32	18	33	31	43
Reform UK party	55	34	17	32	30	23	13	30	30	20	20	9	54	32	70	33	31	40
Britain should not leave the European Convention on Human Rights,				1			ĺ						ı			I		
and should keep human rights legislation in place, even if it restricts	12	11	26	13	12	13	16	14	14	10	6	20	9	14	25	11	16	3
what government can do to reduce immigration	12		20	13	12	13	10	14	14	10	O	20	9	14	25	' '	10	3
Britain should leave the European Convention on Human Rights and																		
repeal relevant human rights legislation if it helps to increase what	48	48	48	47	47	49	57	49	47	48	66	61	50	47	34	50	44	56
	40	40	40	47	41	49	31	49	47	40	00	01	50	47	34	30	44	30
government can do to reduce immigration Neither	8	7	12	5	7	11	6	9	4	10	7	2	6	9	18	7	10	3
Don't know	32	33	14	34	34	27	20	28	4 35	32	20	2 18	34	30	23	32	31	38
Don't know	32	33	14	34	34	21	20	28	35	32	20	18	34	30	23	32	31	38
Where would very place your slow and the views of these postion on																		
Where would you place your view and the views of these parties on																		
this spectrum?																		
Yourself		1						1								ı		
Government should take greater action to reduce the UK's greenhouse	•	00	0.5	00	00	0.7	40	0.4	00	00	40	50	00	00			00	44
gas emissions, even if that causes some inconvenience or cost to	30	30	35	28	26	37	43	31	29	22	19	50	29	29	44	29	29	41
ordinary people in the short-term																		
Government should NOT take action to reduce the UK's greenhouse		00	07	00	00	00	0.4	00	07	00	40	00	07	0.4	00		00	39
gas emissions if it is going to mean cost or inconvenience for ordinary	29	29	27	26	29	29	31	29	27	36	40	26	27	31	20	31	22	39
people – even if that means missing climate change targets	45			40	4-		4.0	40		4-	0.7	40		40	00			_
Neither	-	14	28	19	15	14	10	13	23	17	27	13	17	13	20	13	20	7
Don't know	26	28	10	26	30	20	16	27	21	25	15	11	27	27	16	27	29	14
Labour party	ı	1					1	1										
Government should take greater action to reduce the UK's greenhouse				40	40			40			0.4			40	00	۱.,	40	
gas emissions, even if that causes some inconvenience or cost to	47	47	52	40	43	57	60	48	53	41	61	57	50	43	38	48	40	65
ordinary people in the short-term																		
Government should NOT take action to reduce the UK's greenhouse					_	_							l _			١		_
gas emissions if it is going to mean cost or inconvenience for ordinary	11	10	18	20	8	9	12	12	8	18	13	9	7	16	22	10	15	2
people – even if that means missing climate change targets				١					_				l			١		
Neither	11	11	17	10	11	11	10	10	9	13	11	9	10	10	24	10	13	13
Don't know	31	32	13	30	38	23	18	29	30	28	15	25	32	30	16	32	32	19







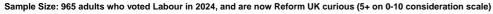
			14/4	ninster	W	Vote in	- 2040	Vote in	2047	Lau i a -	Not dista	Ocals Wileic			Past vo	4- 204C
			westr		VI	vote II	1 2019	vote ir	1 2017	Lab24	NotLab19 -	Labour won,	Red	Blue	Past vo	te 2016
	Total	Con	Lab	Lib Dem	Ref UK	Con	Lab	Con	Lab	(Labour	Lab24 (Labour Joiner)	Reform	Wall	Wall	Remain	Leave
Weighted Sample	965	68	219	43	382	257	384	200	380	384	377	183	71	59	266	477
Unweighted Sample	965	69	200	49	403	297	399	243	403	399	418	180	74	62	283	526
•	%	%	%	%	%	%	%	%	%	%	%	%	%	%	%	%
Reform UK party																
Government should take greater action to reduce the UK's greenhouse																
gas emissions, even if that causes some inconvenience or cost to	16	21	17	22	17	14	19	12	16	19	14	18	9	16	15	15
ordinary people in the short-term																
Government should NOT take action to reduce the UK's greenhouse																
gas emissions if it is going to mean cost or inconvenience for ordinary	39	41	39	34	46	45	35	47	33	35	43	35	52	40	40	38
people – even if that means missing climate change targets																
Neither		14	15	9	14	15	14	14	17	14	15	16	12	15	13	14
Don't know	33	24	29	35	23	26	32	28	35	32	28	31	28	29	32	33
Where would you place your view and the views of these parties on this spectrum? Yourself		•				•										
We should not reintroduce the death penalty, even for people convicted of the most serious crimes	26	24	38	34	22	27	25	29	22	25	24	22	16	43	28	22
We should reintroduce the death penalty for people convicted of the most serious crimes	47	44	39	42	56	52	43	48	48	43	52	49	54	39	42	53
Neither	8	11	9	4	10	10	9	7	10	9	9	10	10	13	8	9
Don't know	19	21	14	20	12	11	22	16	20	22	15	19	20	6	22	15
Labour party		-				•									•	
We should not reintroduce the death penalty, even for people convicted of the most serious crimes	44	40	44	39	53	47	44	49	41	44	46	42	47	55	45	43
We should reintroduce the death penalty for people convicted of the most serious crimes	14	20	27	6	11	12	16	9	14	16	13	19	15	23	12	13
Neither	8	11	8	9	9	9	8	10	9	8	8	10	12	4	7	10
Don't know	34	29	21	46	27	32	32	33	36	32	33	30	26	17	35	33
Reform UK party															•	
We should not reintroduce the death penalty, even for people convicted of the most serious crimes	14	24	16	8	14	14	15	13	11	15	14	14	20	15	12	13
We should reintroduce the death penalty for people convicted of the	37	39	36	40	46	42	34	44	37	34	43	42	38	46	38	41
most serious crimes	31	33	30	40	40	42	34	44	31	34	45	42	30	40	30	41
Neither	8	7	11	11	8	8	10	7	10	10	8	6	6	11	6	10
Don't know	41	30	37	41	33	36	41	36	42	41	35	39	36	28	44	36
Where would you place your view and the views of these parties on this spectrum? Yourself						ı										
The UK should have closer economic ties with the European Union to help boost economic growth, even if that means giving up ultimate authority on rules and regulations in some areas	36	51	48	39	30	30	38	29	32	38	33	34	37	49	46	26
The UK should NOT have closer economic ties with the European Union if it involves giving up ultimate authories no rules and regulations in some times are to the control of the control o	26	21	25	22	36	37	24	35	27	24	32	26	20	28	13	38
areas, even if that involves some economic cost to the UK Neither	11	8	10	12	14	15	12	17	10	12	13	12	16	8	10	13
Don't know		20	17	27	19	18	27	19	31	27	22	28	27	15	31	23
Dontkilow	-1	20	17	21	19	10	21	ıσ	31	۷.	22	20	۷.	10	J 31	23



Fleidwork. 13th - 27th March 2023			Pet - 1 Aug - 21		_			_			0	A I		Desire 1	Facilia 1		1	A			d	
		Po	litical Attenti		Gei	nder		Ag		_	Social	Grade		Region in	England			Country		ь	ducatio	n
	Total	Low (0-2)	Medium (3- 7)	High (8- 10)	Male	Female	18-24	25- 49	50- 64	65+	ABC1	C2DE	North	Midlands	London	Rest of South	England	Wales	Scotland	Low	Med	High
Weighted Sample	965	175	584	205	500	465	77	420	257	211	456	509	290	132	110	233	765	42	157	383	366	216
Unweighted Sample	965	72	648	245	478	487	25	352	326	262	479	486	300	148	88	257	793	37	135	399	328	238
	%	%	%	%	%	%	%	%	%	%	%	%	%	%	%	%	%	%	%	%	%	%
Reform UK party																						
Government should take greater action to reduce the UK's greenhouse																						
gas emissions, even if that causes some inconvenience or cost to	16	10	17	17	17	13	11	17	16	14	15	16	15	20	25	12	16	18	11	16	15	15
ordinary people in the short-term																						
Government should NOT take action to reduce the UK's greenhouse					l																	
gas emissions if it is going to mean cost or inconvenience for ordinary	39	20	39	56	47	31	61	39	40	31	48	32	36	36	34	40	37	34	50	30	47	43
people – even if that means missing climate change targets Neither	40	40	44	40	40	40	_	40	40	4.5	40	45	47	4.4	4.4	40	40	7	44	40	•	4.4
		18 53	11 33	13 15	13 22	12 44	9 19	12 32	12 31	15 39	10 27	15 37	17 32	11 33	14 27	10 37	13 33	7 41	11 27	16 38	9 30	14 27
Don't know	33	53	33	15	22	44	19	32	31	39	21	31	32	33	21	37	33	41	21	38	30	21
Where would you place your view and the views of these parties on this spectrum? Yourself																						
We should not reintroduce the death penalty, even for people convicted of the most serious crimes	26	18	23	42	26	27	62	25	22	21	33	20	22	26	39	26	26	36	23	17	31	34
We should reintroduce the death penalty for people convicted of the most serious crimes	47	48	49	40	51	42	31	46	52	49	44	49	46	46	43	46	45	41	56	51	45	42
Neither	8	8	8	10	7	9	0	7	8	13	6	10	10	8	8	6	8	2	8	10	7	6
Don't know	19	26	20	8	16	22	7	22	18	17	16	21	22	21	10	22	20	21	13	22	16	18
Labour party					•		•			•			•				•			•		
We should not reintroduce the death penalty, even for people convicted of the most serious crimes	44	19	45	60	54	33	60	44	46	34	50	39	43	35	50	43	43	41	50	36	48	50
We should reintroduce the death penalty for people convicted of the most serious crimes	14	15	12	19	14	14	16	14	13	16	15	14	15	16	30	9	15	7	12	17	11	15
Neither	8	6	9	9	8	9	0	9	8	10	7	10	10	10	6	9	9	12	4	9	8	6
Don't know	34	59	33	12	24	44	24	33	33	40	29	38	32	40	14	40	33	40	35	37	33	29
Reform UK party		•			-		-			-							•			-		
We should not reintroduce the death penalty, even for people convicted of the most serious crimes	14	11	14	18	15	13	20	15	11	14	14	14	14	14	17	15	15	8	12	15	12	15
We should reintroduce the death penalty for people convicted of the most serious crimes	37	26	38	45	42	32	27	38	43	32	39	36	41	36	32	31	36	40	42	35	39	39
Neither	8	3	9	11	8	8	4	8	9	9	9	8	9	10	7	6	8	11	7	7	8	11
Don't know	41	60	40	26	35	47	49	39	38	44	39	42	36	39	44	47	41	40	39	43	41	35
Where would you place your view and the views of these parties on this spectrum? Yourself																						
The UK should have closer economic ties with the European Union to help boost economic growth, even if that means giving up ultimate authority on rules and regulations in some areas The UK should NOT have closer economic ties with the European Union	36	24	33	57	43	30	72	37	31	30	46	28	32	38	49	31	35	32	44	29	41	41
if it involves giving up ultimate authority on rules and regulations in some areas, even if that involves some economic cost to the UK	26	20	28	24	29	23	10	24	30	30	23	28	22	24	29	27	25	31	29	28	25	23
Neither	11	9	12	11	11	11	2	12	12	13	9	13	14	12	8	11	12	9	8	13	11	9
Don't know	27	47	27	8	18	36	16	28	28	27	22	31	32	26	14	32	28	28	18	30	22	27

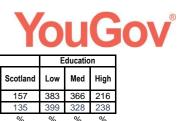


		Eth	nicity		House	Tenure			5	avings An	nount			Religion		Но	use Ter	nure
	Total	White	Minority Ethnic	Under 20,000	20,000 - 39,999	40,000 - 69,999	70,000+	than	£5,000 - £19,999	£20,000 - £49,999	£50,000 - £99,999	£100,000 and above	None	Christian	Other		Rent	Other
Weighted Sample		884	66	203	280	230	104	383	109	71	38	67	509	378	35	534	340	74
Unweighted Sample	965	884	62	220	270	204	111	367	109	78	42	63	473	413	35	560	335	54
	%	%	%	%	%	%	%	%	%	%	%	%	%	%	%	%	%	%
Reform UK party																		
Government should take greater action to reduce the UK's greenhouse																		
gas emissions, even if that causes some inconvenience or cost to	16	15	19	15	14	17	18	18	15	15	10	13	12	19	18	13	19	13
ordinary people in the short-term																		
Government should NOT take action to reduce the UK's greenhouse gas emissions if it is going to mean cost or inconvenience for ordinary	20	39	39	36	36	44	50	38	43	46	57	55	42	35	31	42	32	51
people – even if that means missing climate change targets	39	39	39	30	36	44	50	30	43	40	37	55	42	33	31	42	32	51
people – even il that means missing climate change targets Neither	13	12	22	16	10	13	10	13	11	12	12	12	12	13	29	12	14	14
	-	34	20	33	40	25	22	31	31	27	20	20	34	33	22	33	35	22
Don't know	33	34	20	33	40	25	22	31	31	21	20	20	34	33	22	33	33	22
Where would you place your view and the views of these parties on this spectrum? Yourself																		
We should not reintroduce the death penalty, even for people convicted of the most serious crimes	26	26	28	21	22	35	37	26	21	26	29	49	30	21	23	27	25	25
We should reintroduce the death penalty for people convicted of the most serious crimes	47	48	38	44	50	47	47	46	57	54	56	39	47	48	44	50	43	45
Neither	8	8	9	11	9	6	4	9	4	7	6	4	6	10	17	7	12	3
Don't know	19	19	25	24	19	12	12	19	18	13	10	8	17	20	16	17	21	27
Labour party		•											•			•		
We should not reintroduce the death penalty, even for people convicted	44	44	42	35	39	54	59	43	52	53	42	64	46	40	42	47	36	52
of the most serious crimes	44	44	42	33	39	54	59	43	52	55	42	04	46	40	42	47	30	52
We should reintroduce the death penalty for people convicted of the	14	13	30	20	11	15	15	16	8	10	18	21	11	17	20	13	18	4
most serious crimes																		·
Neither	8	9	4	9	8	8	4	8	8	9	13	2	8	9	6	8	10	6
Don't know	34	35	24	35	43	23	23	33	32	28	27	13	34	33	32	32	36	38
Reform UK party		i	i	1				i										
We should not reintroduce the death penalty, even for people convicted of the most serious crimes	14	14	12	19	11	14	23	18	13	19	14	13	12	17	11	12	17	12
We should reintroduce the death penalty for people convicted of the	37	36	47	34	38	39	41	36	36	43	53	36	38	35	53	38	34	46
most serious crimes	•																	
Neither	8	7	18	10	8	7	5	8	12	7	6	6	6	10	13	8	9	5
Don't know	41	42	23	37	43	40	31	38	39	30	26	45	44	38	24	42	39	36
Where would you place your view and the views of these parties on this spectrum? Yourself	ſ	Ī		ī			ı	Ī					1			ı		
The UK should have closer economic ties with the European Union to help boost economic growth, even if that means giving up ultimate authority on rules and regulations in some areas The UK should NOT have closer economic ties with the European Union	36	36	45	27	30	49	54	32	41	42	39	50	37	33	45	40	29	43
if it involves giving up ultimate authority on rules and regulations in some areas, even if that involves some economic cost to the UK	26	26	20	30	27	23	23	29	21	24	33	31	26	27	25	25	27	25
Neither	11	11	16	11	12	10	12	8	16	16	14	5	9	13	13	12	10	10
Don't know	27	27	19	32	32	17	12	31	22	18	13	15	28	26	17	23	34	22
				•									•			•		





FIGUWORK. 15th - 27th March 2025			Westn	ninster '	VI	Vote i	n 2019	Vote in	2017	Lau19-	NotLab19 -	Ocals Wilele	1		Past vot	e 2016
	Total	Con	Lab	Lib Dem	Ref UK	Con	Lab	Con	Lab	Lab24 (Labour	Lab24 (Labour Joiner)	Labour won, Reform	Red Wall	Blue Wall	Remain	Leave
Weighted Sample	965	68	219	43	382	257	384	200	380	J ovaliet) 384	377	183	71	59	266	477
Unweighted Sample			200	49	403	297	399	243	403	399	418	180	74	62	283	526
	%	%	%	%	%	%	%	%	%	%	%	%	%	%	%	%
Labour party					, -	, -				,-	,,,	, -	,-	,-	,-	, -
The UK should have closer economic ties with the European Union to		1				Ī									Ī	
help boost economic growth, even if that means giving up ultimate	47	48	53	48	54	54	47	58	43	47	50	39	51	62	45	49
authority on rules and regulations in some areas																
The UK should NOT have closer economic ties with the European Union																
if it involves giving up ultimate authority on rules and regulations in some		17	14	9	13	11	14	9	14	14	12	15	7	7	18	8
areas, even if that involves some economic cost to the UK																
Neither		8	9	8	8	8	10	8	8	10	7	11	12	12	8	8
Don't know	33	26	23	36	25	27	29	25	36	29	30	35	29	19	29	35
Reform UK party																
The UK should have closer economic ties with the European Union to		١														
help boost economic growth, even if that means giving up ultimate		13	22	17	14	13	17	10	13	17	14	16	11	21	17	11
authority on rules and regulations in some areas The UK should NOT have closer economic ties with the European Union																
if it involves giving up ultimate authority on rules and regulations in some	44	45	40	45	56	53	42	56	42	42	50	39	48	54	43	47
areas, even if that involves some economic cost to the UK	44	45	40	40	56	55	42	56	42	42	50	39	40	54	43	47
Neither	6	8	8	2	6	6	8	7	7	8	5	7	5	6	6	7
Don't know		34	30	36	24	28	33	27	37	33	31	38	36	19	34	34
Where would you place your view and the views of these parties on this spectrum?  Yourself  The fight for feminism and women's equality in Britain has not gone far		l				1									1	
enough – there are still many battles to be won In general, feminism has gone too far in this country and has had		21	41	30	28	28	31	26	28	31	26	31	27	45	25	27
negative effects on Britain	ッケ	27	23	22	33	31	23	30	23	23	30	25	24	23	24	30
Neither		23	12	21	22	23	17	21	20	17	22	20	26	14	18	22
Don't know	25	29	24	27	16	19	29	24	29	29	21	23	23	18	33	21
Labour party		ī													ī	
The fight for feminism and women's equality in Britain has not gone far enough – there are still many battles to be won		38	49	31	35	33	37	36	33	37	31	40	46	52	38	31
In general, feminism has gone too far in this country and has had negative effects on Britain		11	19	18	15	12	15	13	13	15	12	14	14	17	14	12
Neither		19	9	12	18	22	12	19	14	12	20	12	12	6	12	18
Don't know		32	23	39	32	33	36	32	40	36	37	35	27	25	36	38
Reform UK party	٠.	02	20	00	02	00	00	02	10	00	O,	00		20	00	00
The fight for feminism and women's equality in Britain has not gone far enough – there are still many battles to be won		8	13	6	14	12	13	11	11	13	11	12	12	11	7	12
In general, feminism has gone too far in this country and has had negative effects on Britain	34	37	40	36	36	33	31	37	28	31	34	34	33	55	35	32
Neither		15	18	17	17	20	16	18	17	16	17	14	20	11	15	17
Don't know	39	39	29	41	33	35	40	34	43	40	39	41	35	23	43	39
		-				-									-	



Fieldwork. 15th - 27th March 2025		Po	litical Attent	ion	Ge	nder		Ag	е	T	Social	Grade		Region in	England			Country		Е	ducatio	n
	Total	Low (0-2)	Medium (3-	High (8-	Male	Female	18-24	25-	50-	65+	ABC1	C2DE	North	Midlands	London	Rest of	England	Wales	Scotland	Low	Med	High
		. (. ,	7)	10)				49	64							South	England	wates				
Weighted Sample		175	584	205	500	465	77		257	_		509	290	132	110	233	765	42	157	383		216
Unweighted Sample		72	648	245	478	487	25			262	479	486	300	148	88	257	793	37	135	399	328	238
	%	%	%	%	%	%	%	%	%	%	%	%	%	%	%	%	%	%	%	%	%	%
Labour party  The LIK should have closer economic ties with the European Union to		1			ı		1					1							ı	ì		
The UK should have closer economic ties with the European Union to help boost economic growth, even if that means giving up ultimate	47	26	46	67	58	34	54	48	46	42	52	42	45	42	48	46	45	55	52	40	51	51
authority on rules and regulations in some areas	41	20	40	01	56	34	54	40	40	42	32	42	45	42	40	40	45	55	32	40	31	31
The UK should NOT have closer economic ties with the European Union																						
if it involves giving up ultimate authority on rules and regulations in some	13	14	12	14	11	15	15	13	13	11	14	12	12	17	19	11	13	7	11	12	12	14
areas, even if that involves some economic cost to the UK																						
Neither	8	3	10	7	7	9	6	7		11	7	8	8	10	9	9	9	3	6	10	7	7
Don't know	33	58	32	12	24	42	26	32	34	36	27	38	36	32	24	34	33	35	32	38	30	27
Reform UK party		ii										i							1	i		
The UK should have closer economic ties with the European Union to	44	40	40	00	40	40	24	40			40	4.4		45	00	44		14	40	4-7	4.4	40
help boost economic growth, even if that means giving up ultimate authority on rules and regulations in some areas	14	12	13	20	16	13	21	16	11	14	16	14	14	15	20	11	14	14	16	17	11	16
The UK should NOT have closer economic ties with the European Union																						
if it involves giving up ultimate authority on rules and regulations in some	44	25	47	52	53	34	43	42	50	41	50	39	41	45	33	47	43	44	50	37	48	50
areas, even if that involves some economic cost to the UK				~-																-		
Neither	6	4	6	8	5	8	3	7	4	9	5	7	5	11	5	8	7	7	2	8	5	6
Don't know	35	59	34	19	27	45	33	36	34	36	30	40	39	28	42	34	36	35	32	39	36	28
Where would you place your view and the views of these parties on																						
this spectrum? Yourself																						
The fight for feminism and women's equality in Britain has not gone far		İ			ı		1			ı		ı	ı				Ī		ĺ	l		
enough – there are still many battles to be won	30	29	26	44	23	38	64	30	27	23	33	28	28	31	46	32	32	25	22	22	34	38
In general, feminism has gone too far in this country and has had		4.5	o=				4-					0.5		0.4	0.4		0.5	40	00			
negative effects on Britain	25	15	27	29	34	15	17	26	24	28	26	25	23	24	21	30	25	13	30	28	23	23
Neither	19	19	21	14	20	18	9	19		23	17	21	23	17	10	17	18	32	20	19	20	18
Don't know	25	37	26	14	23	28	11	25	30	27	24	26	26	27	24	21	25	30	28	31	23	20
Labour party		i										1							ı	i		
The fight for feminism and women's equality in Britain has not gone far	35	25	32	53	45	25	62	39	31	24	43	28	35	28	51	32	35	32	34	27	42	37
enough – there are still many battles to be won In general, feminism has gone too far in this country and has had																						
negative effects on Britain	14	11	13	19	15	13	12	15	10	16	15	13	13	17	17	13	14	7	14	14	13	14
Neither	15	8	17	12	14	16	4	12	19	19	11	17	16	15	8	15	15	17	14	16	13	14
Don't know	-	56	38	17	27	47	22	35		42	30	42	36	40	24	40	36	44	37	43	32	34
Reform UK party	•	, i			•		•			•							•					
The fight for feminism and women's equality in Britain has not gone far	11	5	13	13	12	10	6	11	13	12	11	11	11	14	15	10	12	10	8	11	12	10
enough – there are still many battles to be won		3	13	13	12	10	U	11	13	12	- 11	'''		14	13	10	12	10	O	11	12	10
In general, feminism has gone too far in this country and has had	34	23	31	51	43	24	65	36	30	24	43	26	30	32	45	33	33	25	40	26	39	39
negative effects on Britain	4.0																					
Neither Don't know	16 39	16 56	16 40	13 23	14 31	18 48	7 22	17 37		18	14 33	17 45	17	17 38	15 25	17	17	19 46	10	17	14 35	16 35
Don t know	აყ	90	40	23	31	48	22	31	43	47	33	45	42	38	25	40	38	40	43	46	35	35



Tieldwork. 15th - 27th March 2025																	
		Ethnicity			Tenure				Savings An				Religion		Но	use Te	nure
To	tal Wh	Minority	Under	20,000 -	40,000 -	70,000+	than	£5,000 -	£20,000 -	£50,000 -	£100,000	None	Christian	Other	Own	Rent	Other
10	tai VVII	Ethnic	20,000	39,999	69,999	10,000+	than cs ooo	£19,999	£49,999	£99,999	and above	None	CHIISHAN	Other	Own	Rent	Other
Weighted Sample 9		4 66	203	280	230	104	383	109	71	38	67	509	378	35	534	340	74
Unweighted Sample 9			220	270	204	111	367	109	78	42	63	473	413	35	560	335	54
	6 %	%	%	%	%	%	%	%	%	%	%	%	%	%	%	%	%
Labour party	,																
The UK should have closer economic ties with the European Union to	I		I			j						Ī			ı		
help boost economic growth, even if that means giving up ultimate 4	7 48	3 37	36	46	51	62	48	52	43	59	63	47	47	41	51	40	48
authority on rules and regulations in some areas	'`				٠.	Ŭ-		-			-	l	••		۱ °		
The UK should NOT have closer economic ties with the European Union																	
if it involves giving up ultimate authority on rules and regulations in some 1	3 1	32	18	9	15	10	12	9	21	10	13	11	13	22	11	17	4
areas, even if that involves some economic cost to the UK						-						I			I		
Neither	8 8	8	9	10	6	6	8	7	14	11	5	7	9	11	7	9	10
Don't know 3			37	35	27	22	32	32	21	19	19	35	31	26	31	34	38
Reform UK party															• • •		
The UK should have closer economic ties with the European Union to	1											1			I		
help boost economic growth, even if that means giving up ultimate 1	4 13	3 33	17	12	18	17	15	12	12	19	19	12	15	31	13	16	10
authority on rules and regulations in some areas					-		-				-		-			-	-
The UK should NOT have closer economic ties with the European Union															l		
if it involves giving up ultimate authority on rules and regulations in some 4	4 4	5 24	36	42	46	59	43	51	50	56	49	44	47	20	47	38	54
areas, even if that involves some economic cost to the UK															l		
Neither	5 5	15	10	7	4	4	8	5	9	0	4	6	7	10	6	7	2
Don't know 3			38	39	32	20	35	33	29	25	27	38	32	39	34	39	35
	•		-									-			-		
Where would you place your view and the views of these parties on																	
this spectrum?																	
Yourself																	
The fight for feminism and women's equality in Britain has not gone far	ء ا ء			0.4	00	0.5	0.4	00	0.4	40	4.4		00	40	00	00	00
enough – there are still many battles to be won	0 30	30	26	31	38	35	34	26	31	16	44	33	29	13	30	30	33
In general, feminism has gone too far in this country and has had			-00	00	0.5	25	00	0.4	00	40	05	0.4	20		00	0.4	24
negative effects on Britain	5 24	41	26	22	25	35	23	31	28	43	25	21	30	44	26	24	21
Neither 1	9 19	9 17	20	22	16	14	20	26	16	26	12	19	21	23	18	19	27
Don't know 2			28	25	22	16	23	17	25	15	18	28	21	21	26	27	18
Labour party	•		•									•			•		
The fight for feminism and women's equality in Pritain has not gone for	_						00	60	66	40	<b>5</b> 0		00	40		00	00
enough – there are still many battles to be won	5 3	5 35	30	30	46	44	36	33	30	40	58	36	32	43	36	32	38
In general, feminism has gone too far in this country and has had		24	20	4.4	4.4	10	15	17	24	10	^	10	10	_	10	10	10
negative effects on Britain	4 12	2 34	20	11	14	16	15	17	24	16	9	12	16	6	12	18	13
Neither 1	5 15	5 12	14	17	12	14	15	15	19	19	6	14	15	22	15	15	10
Don't know 3	7 38	3 19	37	42	29	26	34	35	27	25	26	37	37	29	37	35	39
Reform UK party	•		-									-			-		
The fight for feminism and women's equality in Britain has not gone far	م ا ہ	. ^	1 ,-		^	40	4.4	•	0	•	-	1,0	4.4	40	40	4-	4
enough – there are still many battles to be won	1 1	1 9	15	14	9	10	14	9	9	6	7	10	11	13	10	15	1
In general, feminism has gone too far in this country and has had	4 33	. 40	22	20	4.4	E2	22	26	47	<b>E</b> 0	40	22	24	20	22	20	<b>E</b> 0
negative effects on Britain	4 3	3 42	22	30	44	53	32	36	47	50	49	33	34	29	33	30	50
Neither 1	6 15	5 29	21	14	17	9	17	15	16	12	11	16	16	20	15	18	9
Don't know 3	9 4	1 20	42	43	30	28	38	40	28	32	32	41	38	38	42	37	40

Sample Size: 965 adults who voted Labour in 2024, and are now Reform UK curious (5+ on 0-10 consideration scale)



Fieldwork: 13th - 27th March 2025										Lau ia -	T	Jeals Wilele			T =		
		Westminster VI					n 2019	Vote in 2017		Lab24	NotLab19 -	Labour won.	Red	Blue	Past vote 201		
	Total	Con	Lab	Lib Dem	Ref UK	Con	Lab	Con	Lab	(Labour	Lab24 (Labour Joiner)	Reform	Wall	Wall	Remain	Leave	
Weighted Sample	965	68	219	43	382	257	384	200	380	384	377	183	71	59	266	477	
Unweighted Sample	965	69	200	49	403	297	399	243	403	399	418	180	74	62	283	526	
	%	%	%	%	%	%	%	%	%	%	%	%	%	%	%	%	
Where would you place your view and the views of these parties on this spectrum?  Yourself																	
We should increase military aid and support to Ukraine in their fight		I				ı									I		
against Russia	34	35	42	29	34	42	34	41	35	34	37	32	33	40	31	36	
We should decrease military aid and support to Ukraine in their fight against Russia	7.3	21	19	13	29	24	20	22	20	20	25	23	31	31	25	23	
Neither	16	19	14	29	16	14	16	16	15	16	16	17	18	8	16	16	
Don't know	27	25	25	29	20	20	30	20	30	30	22	29	17	21	29	25	
Labour party		_				_											
We should increase military aid and support to Ukraine in their fight against Russia	51	63	51	43	58	54	53	53	51	53	53	49	62	61	51	51	
We should decrease military aid and support to Ukraine in their fight	13	11	19	11	13	14	13	13	13	13	13	16	10	17	14	12	
against Russia		1 ' '	19	11	13	14	13	13	13		13	10		17	14		
Neither		6	5	14	8	7	9	9	8	9	8	5	3	4	9	7	
Don't know	29	20	25	32	21	25	25	25	29	25	27	30	25	18	26	29	
Reform UK party																	
We should increase military aid and support to Ukraine in their fight against Russia	18	22	18	13	20	21	16	19	17	16	19	20	25	15	14	19	
We should decrease military aid and support to Ukraine in their fight against Russia	.34	42	34	29	40	35	36	33	34	36	33	34	39	52	35	34	
Neither	9	11	10	5	10	10	12	11	10	12	10	8	8	10	12	9	
Don't know	39	24	38	53	30	34	36	37	38	36	38	37	28	24	39	39	
On the issue of immigration and asylum, which of the following policy outcomes would you personally most like to see achieved?		•				•									•		
Reducing the number of people illegally entering the UK (e.g. on 'small boats')	48	49	37	60	53	51	48	47	53	48	51	51	51	33	47	54	
riocessing and - where heeded - deporting asymm seekers indice		18	9	12	18	21	16	25	16	16	20	15	14	16	18	19	
Reducing the total number of all kinds of legal migration to the UK		18	16	13	14	15	13	13	12	13	16	15	16	17	10	14	
Reducing low-skill migration, while increasing high-skill migration	11	6	22	9	7	8	14	8	11	14	7	8	10	25	12	7	
Improving the integration of existing migrants into UK society	5	3	9	6	4	2	4	3	3	4	3	6	2	1	5	2	
Increasing migration to the UK generally	1	0	4	0	0	0	2	0	1	2	0	0	0	3	1	1	
Increasing the number of asylum seekers and refugees we take into the UK		0	1	0	1	0	0	1	1	0	1	0	1	3	1	0	
None of these		1	0	0	2	0	1	0	0	1	0	2	3	0	1	1	
Don't know	4	4	3	0	1	3	3	4	3	3	3	3	3	1	4	2	



																				7			®
Sample Size: 965 adults who voted Labour in 2024, and are now Reform U																							
Fieldwork: 13th - 27th March 2025		. n.		nder	Age				Social Grade						1				Education				
			Political Attention Medium (3- High (8-											Region in England		Rest of		Country					
	Total	Low (0-2)	7)	10)	Male	Female	18-24	49	64	65+	ABC1	C2DE	North	Midlands	London	South	England	Wales	Scotland	Low	Med	High	
Weighted Sample		175	584	205	500	465	77	420		_	456	509	290	132	110	233	765	42	157	383	366	216	
Unweighted Sample	965	72 %	648 %	245 %	478 %	487 %	25 %	352 %	326	262 %	479 %	486 %	300	148 %	88 %	257 %	793 %	37 %	135 %	399	328	238	
Where would you place your view and the views of these parties on	%	%	%	%	%	%	%	%	%	%	%	%	%	%	%	%	%	%	%	%	%	%	
this spectrum?																							
Yourself																							
We should increase military aid and support to Ukraine in their fight against Russia	34	27	31	49	43	25	47	25	38	44	37	31	29	40	40	37	35	29	32	33	39	26	
We should decrease military aid and support to Ukraine in their fight against Russia	23	9	26	24	24	21	19	28	22	15	24	22	21	19	19	24	22	37	25	21	20	30	
Neither		22	16	10	12	20	8	19	13	18	15	17	16	17	14	12	15	16	22	15	17	16	
Don't know	27	42	26	17	21	34	26	29	28	24	24	30	34	24	27	27	29	18	21	30	24	27	
Labour party  We should increase military aid and support to Ukraine in their fight		ı			ı		1				ı		i				ı		i				
against Russia	51	25	54	66	62	39	64	51	54	43	59	44	53	47	58	48	51	59	50	44	57	54	
We should decrease military aid and support to Ukraine in their fight against Russia	13	12	12	16	12	14	14	15	11	11	13	13	10	17	18	15	14	5	10	14	12	12	
Neither		6	8	6	6	8	0	6	7	12	5	9	4	10	5	7	6	7	12	9	6	5	
Don't know	29	56	26	12	19	39	22	28	28	33	23	34	32	26	20	30	29	29	28	33	24	28	
Reform UK party  We should increase military aid and support to Ukraine in their fight		Ī			I												1		ĺ				
against Russia	18	15	16	24	22	13	25	17	18	17	18	17	18	25	14	19	19	8	13	16	19	18	
We should decrease military aid and support to Ukraine in their fight against Russia	34	18	37	39	38	29	33	39	34	24	37	31	33	29	40	34	34	41	33	30	35	39	
Neither	9	5	10	11	9	9	0	10	8	14	9	10	9	11	6	8	9	13	11	12	8	7	
Don't know	39	62	37	27	30	49	42	35	41	45	37	41	40	35	39	39	38	38	43	42	38	36	
On the issue of immigration and asylum, which of the following policy outcomes would you personally most like to see achieved?																							
Reducing the number of people illegally entering the UK (e.g. on 'small	48	F1	50	39	46	49	25	46	51	56	42	53	51	53	22	42	46	52	EE	55	41	46	
boats')	16	51 9	19	13	15	49 17	3	12	19	23	17	15	18	18	32 8	15	46 15	52 14	55 19	17	16	14	
Reducing the total number of all kinds of legal migration to the UK	14	13	15	13	16	12	11	14	16	12	13	14	10	13	18	18	14	13	13	15	15	10	
Reducing low-skill migration, while increasing high-skill migration	11	9	8	20	13	8	26	13	7	5	15	7	9	11	29	8	12	5	6	6	14	13	
Improving the integration of existing migrants into UK society		6	3	8	4	5	18	5	3	1	6	4	7	2	8	4	5	10	2	2	8	4	
Increasing migration to the UK generally	1	0	1	4	2	1	3	2	0	0	2	1	1	1	3	1	1	0	1	0	1	4	
Increasing the number of asylum seekers and refugees we take into the UK	1	0	1	1	1	0	3	0	1	1	1	0	0	1	0	2	1	0	0	1	1	0	
None of these	1	0	1	2	1	1	2	2	0	1	1	1	1	0	1	2	1	0	2	1	1	1	
Don't know	4	12	3	1	2	6	9	5	2	1	3	5	2	1	1	9	4	6	3	3	2	8	



Ficiawork. 19th - 27th March 2029		Eth	nicity		House	Tenure				Savings An	nount		Religion		Но	use Te	use Tenure	
	Total	White	Minority Ethnic	Under 20,000	20,000 - 39,999	40,000 - 69,999	70,000+	than	£5,000 - £19,999	£20,000 - £49,999	£50,000 - £99,999	£100,000 and above	None	Christian	Other	Own	Rent	Other
Weighted Sample	965	884	66	203	280	230	104	383	109	71	38	67	509	378	35	534	340	74
Unweighted Sample		884	62	220	270	204	111	367	109	78	42	63	473	413	35	560	335	54
	%	%	%	%	%	%	%	%	%	%	%	%	%	%	%	%	%	%
Where would you place your view and the views of these parties on this spectrum? Yourself																		
We should increase military aid and support to Ukraine in their fight against Russia	34	34	30	34	35	35	42	33	37	30	41	54	33	35	44	39	29	23
We should decrease military aid and support to Ukraine in their fight against Russia	23	22	29	20	21	23	30	23	31	29	21	15	23	22	29	20	24	28
	16	15	25	18	17	20	9	16	12	19	22	8	16	17	15	14	17	25
Don't know	27	28	16	29	27	22	19	29	20	22	16	23	28	26	11	26	30	24
Labour party  We should increase military aid and support to Ukraine in their fight against Russia	51	51	49	45	46	61	65	50	58	50	46	79	53	48	57	54	46	53
We should decrease military aid and support to Ukraine in their fight against Russia	13	12	22	18	11	15	9	15	8	16	16	9	12	15	8	12	15	10
Neither	7	7	7	8	9	7	4	7	7	9	9	2	6	8	15	6	9	3
Don't know	29	29	21	29	34	18	22	29	27	25	30	10	29	29	20	28	30	34
Reform UK party  We should increase military aid and support to Ukraine in their fight against Russia	18	16	31	21	17	15	26	20	17	19	20	17	15	21	27	17	19	17
We should decrease military aid and support to Ukraine in their fight against Russia	34	34	30	29	30	43	37	33	38	47	31	36	34	33	27	31	36	42
Neither	9	9	14	9	10	9	9	10	12	4	11	5	7	11	24	10	10	3
Don't know	39	41	24	41	43	33	28	36	33	31	37	42	44	36	22	42	36	38
On the issue of immigration and asylum, which of the following policy outcomes would you personally most like to see achieved?  Reducing the number of people illegally entering the UK (e.g. on 'small	Ī	Ī	ı	ı			ı	ı					Ī			ı		
boats')  Frocessing and - where needed - depoining asyluin seekers indice	48	48	47	54	52	38	50	53	49	50	44	23	44	55	59	48	50	34
quickly	16	17	7	13	17	14	9	15	14	18	19 15	15	16	17	12	18	15	6
Reducing the total number of all kinds of legal migration to the UK Reducing low-skill migration, while increasing high-skill migration	14 11	14 10	11 14	16 9	12 6	15 20	16 14	13 8	15 15	11 9	15 11	21 35	16 11	9 9	16 5	15 12	11 9	20 9
Improving the integration of existing migrants into UK society	5	4	11	4	2	9	5	4	1	7	8	3	5	4	2	3	4	21
Increasing migration to the UK generally	1	1	5	1	1	2	2	2	2	1	0	3	1	1	0	1	1	0
Increasing the number of asylum seekers and refugees we take into the UK	1	1	0	0	2	1	0	1	2	2	0	0	1	0	0	1	1	3
None of these	1	1	3	1	2	0	2	1	2	1	0	0	1	0	3	1	1	2
Don't know	4	4	3	4	5	2	2	5	1	1	2	1	5	3	4	2	7	6