

NHS Fieldwork Dates: 11th - 12th March 2019

Conducted by YouGov On behalf of Lexington Comms

© Yougov plc 2019



BACKGROUND

This spreadsheet contains survey data collected and analysed by YouGov plc. No information contained within this spreadsheet may be published without the consent of YouGov Plc and the client named on the front cover.

Methodology: This survey has been conducted using an online interview administered to members of the YouGov Plc UK panel of 800,000+ individuals who have agreed to take part in surveys. Emails are sent to panellists selected at random from the base sample. The e-mail invites them to take part in a survey and provides a generic survey link. Once a panel member clicks on the link they are sent to the survey that they are most required for, according to the sample definition and quotas. (The sample definition could be "GB adult population" or a subset such as "GB adult females"). Invitations to surveys don't expire and respondents can be sent to any available survey. The responding sample is weighted to the profile of the sample definition to provide a representative reporting sample. The profile is normally derived from census data or, if not available from the census, from industry accepted data.

YouGov plc make every effort to provide representative information. All results are based on a sample and are therefore subject to statistical errors normally associated with sample-based information.

For further information about the results in this spreadsheet, please contact YouGov Plc (+44)(0)207 012 6231 or email omnibus@yougov.com quoting the survey details

EDITOR'S NOTES - all press releases should contain the following information

All figures, unless otherwise stated, are from YouGov Plc. Total sample size was 2081 adults. Fieldwork was undertaken between 11th - 12th March 2019. The survey was carried out online. The figures have been weighted and are representative of all UK adults (aged 18+).

NOTE: All press releases or other publications must be checked by YouGov Plc before use. YouGov requires 48hours to check a press release unless otherwise agreed.

- YouGov is registered with the Information Commissioner
- YouGov is a member of the British Polling Council

Any percentages calculated on bases fewer than 50 respondents must not be reported as they do not represent a wide enough cross-section of the target population to be considered statistically reliable. These have been italicised.





	Ger	nder			Age			Social
Total	Male	Female	18-24	25-34	35-44	45-54	55+	ABC1



	Grade					Region		
Total	C2DE	North	Midlands	East	London	South	England (NET)	Wales

Page 4 of 293



								G
Total	Scotland	Northern Ireland	North East	North West	Yorkshire and the Humber	East Midlands	West Midlands	East of England



	overnment Regi	on						
Total	London	South East	South West	England (NET)	Wales	Scotland	Northern Ireland	Working full time

Page 6 of 293



			Working status					
Total	Working part time	ALL WORKERS (NET)	Full time student	Retired	Unemployed	Not working/ Other	Married/ Civil Partnership	Living as married

Page 7 of 293



	Marital Status					Children in	Household	
Total	Separated/ Divorced	Widowed	Never Married	0	1	2	3+	ALL WITH CHILDREN IN HOUSEHOLD (NET)

Page 8 of 293





					Parent/	Guardian		
Total	Refused	Parent/ guardian (any age)	Not parent/ guardian	4 years and under	5 to 11 years	12 to 16 years	17 to 18 years	18 years and under

Page 9 of 293





					Social Media	a/ Messaging se	rvice (within the	e last month)
Total	Over 18 years	Facebook	Twitter	LinkedIn	Google+	Pinterest	Instagram	Snapchat

Page 10 of 293





Total	Facebook Messenger	WhatsApp	Skype

Page 11 of 293



YouGov [®] What the world thinks		Gender Age							Soci
	Total	Male	Female	18-24	25-34	35-44	45-54	55+	ABC1
VLN_Q1_1. The NHS should continue to provide free healthcare to everyone in the UK									
Unweighted base	2081	961	1120	170	318	379	367	847	1241
Base: All UK Adults	2081	1009	1072	231	315	364	364	807	1186
Strongly agree	59%	63%	56%	63%	66%	61%	60%	55%	62%
Tend to agree	24%	22%	25%	24%	19%	25%	22%	26%	23%
Neither agree nor disagree	5%	3%	7%	5%	5%	5%	5%	5%	5%
Tend to disagree	8%	8%	8%	5%	6%	6%	9%	10%	6%
Strongly disagree	3%	4%	2%	3%	2%	1%	3%	4%	3%
Don't know	1%	1%	1%	2%	2%	1%	1%	0%	1%
Net: Agree	83%	85%	82%	86%	85%	86%	82%	81%	85%
Net: Disagree	11%	11%	10%	7%	9%	7%	11%	14%	9%

Page 12 of 293

UK Sample: 11th - 12th March 2019

YouGov [®] What the world thinks		Grade							
	Total	C2DE	North	Midlands	East	London	South	England (NET)	Wales
VLN_Q1_1. The NHS should continue to provide free healthcare to everyone in the UK									
Unweighted base	2081	840	488	333	191	220	511	1743	96
Base: All UK Adults	2081	895	485	335	179	273	478	1750	100
Strongly agree	59%	56%	61%	56%	52%	59%	58%	58%	64%
Tend to agree	24%	24%	23%	25%	27%	26%	24%	25%	17%
Neither agree nor disagree	5%	6%	5%	8%	8%	4%	5%	6%	4%
Tend to disagree	8%	10%	7%	8%	10%	6%	9%	8%	11%
Strongly disagree	3%	3%	4%	2%	2%	3%	2%	3%	4%
Don't know	1%	1%	1%	1%	1%	2%	1%	1%	1%
Net: Agree	83%	81%	84%	81%	79%	85%	83%	83%	81%
Net: Disagree	11%	13%	11%	10%	12%	9%	11%	11%	15%

Page 13 of 293

UK Sample: 11th - 12th March 2019

YouGov [®] What the world thinks									
	Total	Scotland	Northern Ireland	North East	North West	Yorkshire and the Humber	East Midlands	West Midlands	East of England
VLN_Q1_1. The NHS should continue to provide free healthcare to everyone in the UK									
Unweighted base	2081	184	58	85	213	190	159	174	191
Base: All UK Adults	2081	175	56	85	208	191	162	173	179
Strongly agree	59%	69%	66%	67%	56%	64%	53%	59%	52%
Tend to agree	24%	19%	23%	24%	25%	20%	26%	23%	27%
Neither agree nor disagree	5%	1%	-	1%	6%	5%	11%	6%	8%
Tend to disagree	8%	5%	9%	6%	8%	7%	6%	9%	10%
Strongly disagree	3%	5%	1%	1%	6%	3%	2%	2%	2%
Don't know	1%	2%	-	-	0%	1%	1%	1%	1%
Net: Agree	83%	87%	89%	92%	80%	84%	80%	82%	79%
Net: Disagree	11%	10%	11%	7%	14%	10%	8%	11%	12%

Page 14 of 293

UK Sample: 11th - 12th March 2019

YouGov° What the world thinks		overnment Region									
	Total	London	South East	South West	England (NET)	Wales	Scotland	Northern Ireland	Working full time		
VLN_Q1_1. The NHS should continue to provide free healthcare to everyone in the UK											
Unweighted base	2081	220	298	213	1743	96	184	58	834		
Base: All UK Adults	2081	273	277	202	1750	100	175	56	841		
Strongly agree	59%	59%	57%	60%	58%	64%	69%	66%	61%		
Tend to agree	24%	26%	23%	26%	25%	17%	19%	23%	23%		
Neither agree nor disagree	5%	4%	6%	4%	6%	4%	1%	-	5%		
Tend to disagree	8%	6%	10%	8%	8%	11%	5%	9%	6%		
Strongly disagree	3%	3%	3%	1%	3%	4%	5%	1%	4%		
Don't know	1%	2%	1%	1%	1%	1%	2%	-	1%		
Net: Agree	83%	85%	80%	87%	83%	81%	87%	89%	85%		
Net: Disagree	11%	9%	13%	9%	11%	15%	10%	11%	10%		

Page 15 of 293



YouGov What the world thinks									
	Total	Working part time	ALL WORKERS (NET)	Full time student	Retired	Unemployed	Not working/ Other	Married/ Civil Partnership	Living as married
VLN_Q1_1. The NHS should continue to provide free healthcare to everyone in the UK									
Unweighted base	2081	302	1136	97	564	83	201	940	263
Base: All UK Adults	2081	306	1146	127	515	88	205	905	262
Strongly agree	59%	56%	60%	67%	54%	67%	63%	56%	57%
Tend to agree	24%	25%	24%	20%	25%	22%	21%	25%	24%
Neither agree nor disagree	5%	5%	5%	3%	5%	4%	7%	5%	9%
Tend to disagree	8%	10%	7%	7%	11%	3%	5%	9%	6%
Strongly disagree	3%	3%	3%	-	4%	1%	2%	3%	3%
Don't know	1%	1%	1%	2%	1%	3%	2%	1%	0%
Net: Agree	83%	81%	84%	88%	79%	89%	84%	81%	82%
Net: Disagree	11%	13%	11%	7%	15%	4%	7%	12%	9%

Page 16 of 293



YouGov What the world thinks		Marital Status			Children in House				
	Total	Separated/ Divorced	Widowed	Never Married	0	1	2	3+	ALL WITH CHILDREN IN HOUSEHOLD (NET)
VLN_Q1_1. The NHS should continue to provide free									
healthcare to everyone in the UK									
Unweighted base	2081	218	73	560	1472	208	180	70	458
Base: All UK Adults	2081	209	67	607	1452	219	171	72	463
Strongly agree	59%	60%	43%	66%	60%	56%	62%	49%	57%
Tend to agree	24%	23%	36%	20%	23%	24%	25%	31%	25%
Neither agree nor disagree	5%	4%	7%	3%	5%	6%	3%	4%	5%
Tend to disagree	8%	8%	11%	6%	8%	9%	7%	13%	9%
Strongly disagree	3%	3%	1%	3%	3%	2%	2%	-	2%
Don't know	1%	1%	1%	1%	1%	2%	2%	2%	2%
Net: Agree	83%	83%	80%	86%	83%	80%	87%	81%	83%
Net: Disagree	11%	11%	12%	9%	11%	11%	9%	13%	11%

Page 17 of 293

UK Sample: 11th - 12th March 2019

YouGov What the world thinks						Parent/ (Guardian		
	Total	Refused	Parent/ guardian (any age)	Not parent/ guardian	4 years and under	5 to 11 years	12 to 16 years	17 to 18 years	18 years and under
VLN_Q1_1. The NHS should continue to provide free									
healthcare to everyone in the UK									
Unweighted base	2081	151	1203	882	189	276	177	77	517
Base: All UK Adults	2081	166	1160	926	184	271	175	77	511
Strongly agree	59%	65%	57%	63%	56%	55%	57%	60%	56%
Tend to agree	24%	21%	25%	22%	25%	26%	26%	23%	26%
Neither agree nor disagree	5%	5%	6%	5%	6%	5%	5%	4%	6%
Tend to disagree	8%	4%	9%	7%	9%	9%	7%	8%	8%
Strongly disagree	3%	3%	3%	3%	2%	2%	2%	4%	2%
Don't know	1%	2%	1%	1%	2%	2%	2%	1%	2%
Net: Agree	83%	86%	82%	85%	80%	82%	83%	83%	82%
Net: Disagree	11%	7%	12%	9%	11%	11%	9%	12%	10%

Page 18 of 293

UK Sample: 11th - 12th March 2019

YouGov What the world thinks						Social Media	a/ Messaging se	ervice (within the	last month)
	Total	Over 18 years	Facebook	Twitter	LinkedIn	Google+	Pinterest	Instagram	Snapchat
VLN_Q1_1. The NHS should continue to provide free healthcare to everyone in the UK									
Unweighted base	2081	753	1399	623	303	177	265	532	250
Base: All UK Adults	2081	713	1403	637	301	183	265	551	277
Strongly agree	59%	57%	60%	69%	60%	58%	62%	61%	63%
Tend to agree	24%	24%	24%	21%	26%	20%	23%	23%	21%
Neither agree nor disagree	5%	6%	5%	2%	3%	5%	3%	5%	4%
Tend to disagree	8%	9%	7%	5%	7%	11%	10%	8%	8%
Strongly disagree	3%	4%	2%	2%	3%	4%	1%	2%	2%
Don't know	1%	0%	1%	1%	1%	1%	2%	1%	2%
Net: Agree	83%	81%	84%	89%	86%	78%	85%	83%	84%
Net: Disagree	11%	13%	9%	7%	10%	16%	11%	10%	10%

Page 19 of 293

UK Sample: 11th - 12th March 2019

YouGov [®] What the world thinks				
	Total	Facebook Messenger	WhatsApp	Skype
LN_Q1_1. The NHS should continue to provide free ealthcare to everyone in the UK				
Unweighted base	2081	1099	1021	193
Base: All UK Adults	2081	1100	1020	193
Strongly agree	59%	62%	61%	68%
Tend to agree	24%	24%	24%	23%
Neither agree nor disagree	5%	5%	5%	4%
Tend to disagree	8%	7%	7%	3%
Strongly disagree	3%	2%	3%	1%
Don't know	1%	1%	1%	1%
Net: Agree	83%	86%	84%	91%
Net: Disagree	11%	9%	9%	4%

Page 20 of 293



YouGov What the world thinks	Total	Ge	nder			Age			Soci
	Total	Male	Female	18-24	25-34	35-44	45-54	55+	ABC1
VLN_Q1_1. The NHS should continue to provide free healthcare to everyone in the UK									
VLN_Q1_2. Financial pressure on the NHS is likely to increase in the future									
Unweighted base	2081	961	1120	170	318	379	367	847	1241
Base: All UK Adults	2081	1009	1072	231	315	364	364	807	1186
Strongly agree	55%	55%	55%	50%	57%	61%	54%	54%	58%
Tend to agree	36%	37%	35%	34%	32%	29%	37%	40%	34%
Neither agree nor disagree	5%	5%	5%	4%	6%	5%	4%	4%	4%
Tend to disagree	1%	1%	1%	4%	2%	1%	1%	0%	1%
Strongly disagree	1%	1%	1%	1%	1%	0%	1%	1%	1%
Don't know	3%	1%	4%	7%	2%	3%	2%	1%	3%
Net: Agree	91%	92%	90%	84%	89%	90%	92%	94%	92%
Net: Disagree	2%	2%	2%	5%	2%	1%	2%	1%	2%

Page 21 of 293

UK Sample: 11th - 12th March 2019

YouGov [®] What the world thinks		Grade					Region		
	Total	C2DE	North	Midlands	East	London	South	England (NET)	Wales
LN_Q1_1. The NHS should continue to provide free ealthcare to everyone in the UK									
LN_Q1_2. Financial pressure on the NHS is likely to									
crease in the future Unweighted base	2081	840	488	333	191	220	511	1743	96
Base: All UK Adults	2081	895	485	335	179	273	478	1750	100
Strongly agree	55%	51%	56%	54%	58%	48%	57%	55%	61%
Tend to agree	36%	38%	35%	38%	30%	40%	35%	36%	33%
Neither agree nor disagree	5%	6%	6%	5%	5%	4%	4%	5%	2%
Tend to disagree	1%	2%	1%	1%	2%	3%	1%	1%	1%
Strongly disagree	1%	1%	1%	-	3%	0%	0%	1%	1%
Don't know	3%	2%	1%	2%	3%	4%	3%	2%	2%
Net: Agree	91%	89%	91%	92%	88%	88%	92%	91%	94%
Net: Disagree	2%	3%	1%	1%	4%	3%	1%	2%	2%

Page 22 of 293



YouGov [®] What the world thinks									
	Total	Scotland	Northern Ireland	North East	North West	Yorkshire and the Humber	East Midlands	West Midlands	East of England
/LN_Q1_1. The NHS should continue to provide free nealthcare to everyone in the UK									
/LN_Q1_2. Financial pressure on the NHS is likely to ncrease in the future									
Unweighted base	2081	184	58	85	213	190	159	174	191
Base: All UK Adults	2081	175	56	85	208	191	162	173	179
Strongly agree	55%	55%	58%	54%	55%	57%	56%	52%	58%
Tend to agree	36%	33%	39%	38%	36%	33%	37%	39%	30%
Neither agree nor disagree	5%	4%	2%	5%	5%	7%	5%	5%	5%
Tend to disagree	1%	1%	2%	1%	0%	1%	1%	1%	2%
Strongly disagree	1%	2%	-	-	1%	-	-	-	3%
Don't know	3%	4%	-	1%	1%	2%	1%	3%	3%
Net: Agree	91%	88%	97%	93%	91%	91%	94%	91%	88%
Net: Disagree	2%	3%	2%	1%	2%	1%	1%	1%	4%

Page 23 of 293



YouGov What the world thinks		overnment Region									
	Total	London	South East	South West	England (NET)	Wales	Scotland	Northern Ireland	Working full time		
VLN_Q1_1. The NHS should continue to provide free healthcare to everyone in the UK											
VLN_Q1_2. Financial pressure on the NHS is likely to increase in the future											
Unweighted base	2081	220	298	213	1743	96	184	58	834		
Base: All UK Adults	2081	273	277	202	1750	100	175	56	841		
Strongly agree	55%	48%	55%	59%	55%	61%	55%	58%	57%		
Tend to agree	36%	40%	36%	35%	36%	33%	33%	39%	34%		
Neither agree nor disagree	5%	4%	4%	5%	5%	2%	4%	2%	5%		
Tend to disagree	1%	3%	1%	-	1%	1%	1%	2%	1%		
Strongly disagree	1%	0%	0%	1%	1%	1%	2%	-	1%		
Don't know	3%	4%	4%	1%	2%	2%	4%	-	2%		
Net: Agree	91%	88%	91%	93%	91%	94%	88%	97%	91%		
Net: Disagree	2%	3%	2%	1%	2%	2%	3%	2%	2%		

Page 24 of 293



YouGov [®] What the world thinks									
	Total	Working part time	ALL WORKERS (NET)	Full time student	Retired	Unemployed	Not working/ Other	Married/ Civil Partnership	Living as married
VLN_Q1_1. The NHS should continue to provide free healthcare to everyone in the UK									
VLN_Q1_2. Financial pressure on the NHS is likely to ncrease in the future									
Unweighted base	2081	302	1136	97	564	83	201	940	263
Base: All UK Adults	2081	306	1146	127	515	88	205	905	262
Strongly agree	55%	53%	56%	51%	55%	55%	54%	53%	58%
Tend to agree	36%	35%	34%	38%	39%	32%	36%	38%	35%
Neither agree nor disagree	5%	6%	5%	2%	4%	2%	5%	5%	5%
Tend to disagree	1%	2%	1%	3%	0%	5%	1%	1%	1%
Strongly disagree	1%	1%	1%	1%	1%	-	0%	1%	0%
Don't know	3%	3%	3%	5%	1%	6%	3%	2%	1%
Net: Agree	91%	88%	90%	89%	94%	87%	90%	91%	93%
Net: Disagree	2%	3%	2%	4%	1%	5%	1%	2%	1%

Page 25 of 293



YouGov What the world thinks		Marital Status					Children in	Household	
	Total	Separated/ Divorced	Widowed	Never Married	0	1	2	3+	ALL WITH CHILDREN IN HOUSEHOLD (NET)
VLN_Q1_1. The NHS should continue to provide free healthcare to everyone in the UK									
VLN_Q1_2. Financial pressure on the NHS is likely to increase in the future									
Unweighted base	2081	218	73	560	1472	208	180	70	458
Base: All UK Adults	2081	209	67	607	1452	219	171	72	463
Strongly agree	55%	53%	53%	58%	55%	58%	55%	51%	56%
Tend to agree	36%	38%	42%	32%	38%	36%	33%	19%	32%
Neither agree nor disagree	5%	3%	3%	4%	4%	3%	8%	16%	7%
Tend to disagree	1%	2%	-	2%	1%	1%	2%	5%	2%
Strongly disagree	1%	0%	-	1%	1%	0%	-	4%	1%
Don't know	3%	3%	2%	4%	2%	3%	2%	4%	3%
Net: Agree	91%	91%	95%	90%	92%	94%	88%	70%	88%
Net: Disagree	2%	2%	-	3%	2%	1%	2%	9%	3%

Page 26 of 293



YouGov What the world thinks									
	Total	Refused	Parent/ guardian (any age)	Not parent/ guardian	4 years and under	5 to 11 years	12 to 16 years	17 to 18 years	18 years and under
VLN_Q1_1. The NHS should continue to provide free healthcare to everyone in the UK									
VLN_Q1_2. Financial pressure on the NHS is likely to increase in the future									
Unweighted base	2081	151	1203	882	189	276	177	77	517
Base: All UK Adults	2081	166	1160	926	184	271	175	77	511
Strongly agree	55%	56%	54%	57%	55%	54%	57%	58%	56%
Tend to agree	36%	30%	37%	34%	29%	30%	31%	29%	31%
Neither agree nor disagree	5%	5%	5%	4%	7%	8%	6%	3%	6%
Tend to disagree	1%	4%	1%	1%	4%	2%	2%	6%	3%
Strongly disagree	1%	-	1%	1%	2%	2%	1%	3%	1%
Don't know	3%	4%	2%	3%	3%	3%	3%	1%	3%
Net: Agree	91%	86%	91%	91%	84%	84%	88%	87%	87%
Net: Disagree	2%	4%	2%	2%	6%	5%	3%	9%	4%

Page 27 of 293



YouGov What the world thinks			Social Media/ Messaging service (within the last month)										
	Total	Over 18 years	Facebook	Twitter	LinkedIn	Google+	Pinterest	Instagram	Snapchat				
VLN_Q1_1. The NHS should continue to provide free healthcare to everyone in the UK													
VLN_Q1_2. Financial pressure on the NHS is likely to increase in the future													
Unweighted base	2081	753	1399	623	303	177	265	532	250				
Base: All UK Adults	2081	713	1403	637	301	183	265	551	277				
Strongly agree	55%	52%	54%	55%	61%	59%	52%	57%	48%				
Tend to agree	36%	41%	37%	37%	33%	35%	37%	34%	38%				
Neither agree nor disagree	5%	4%	4%	4%	3%	3%	5%	4%	6%				
Tend to disagree	1%	0%	1%	1%	1%	2%	0%	1%	3%				
Strongly disagree	1%	1%	1%	1%	0%	0%	0%	0%	-				
Don't know	3%	1%	3%	3%	2%	1%	4%	4%	5%				
Net: Agree	91%	94%	91%	92%	94%	94%	89%	91%	86%				
Net: Disagree	2%	1%	2%	1%	1%	2%	1%	1%	3%				

Page 28 of 293

UK Sample: 11th - 12th March 2019

YouGov [®] What the world thinks				
	Total	Facebook Messenger	WhatsApp	Skype
LN_Q1_1. The NHS should continue to provide free ealthcare to everyone in the UK				
/LN_Q1_2. Financial pressure on the NHS is likely to ncrease in the future				
Unweighted base	2081	1099	1021	193
Base: All UK Adults	2081	1100	1020	193
Strongly agree	55%	54%	55%	55%
Tend to agree	36%	37%	36%	37%
Neither agree nor disagree	5%	4%	4%	4%
Tend to disagree	1%	1%	2%	2%
Strongly disagree	1%	1%	1%	1%
Don't know	3%	3%	3%	1%
Net: Agree	91%	91%	91%	92%
Net: Disagree	2%	2%	2%	3%

Page 29 of 293

UK Sample: 11th - 12th March 2019

YouGov What the world thinks	Total	Ge	nder	Age						
		Male	Female	18-24	25-34	35-44	45-54	55+	ABC1	
/LN_Q1_1. The NHS should continue to provide free ealthcare to everyone in the UK										
/LN_Q1_3. I would be happy to have my personal health lata anonymised, combined with that of other people, and used to improve healthcare for my community										
Unweighted base	2081	961	1120	170	318	379	367	847	1241	
Base: All UK Adults	2081	1009	1072	231	315	364	364	807	1186	
Strongly agree	34%	37%	32%	34%	40%	32%	34%	34%	38%	
Tend to agree	37%	39%	35%	42%	31%	35%	37%	38%	36%	
Neither agree nor disagree	13%	11%	14%	8%	14%	14%	13%	13%	11%	
Tend to disagree	5%	5%	6%	5%	4%	5%	5%	6%	5%	
Strongly disagree	4%	4%	4%	4%	3%	4%	4%	4%	4%	
Don't know	7%	5%	9%	8%	8%	10%	7%	4%	6%	
Net: Agree	71%	75%	67%	76%	71%	67%	71%	72%	74%	
Net: Disagree	9%	9%	10%	9%	7%	9%	9%	11%	8%	

Page 30 of 293

UK Sample: 11th - 12th March 2019

YouGov [®] What the world thinks		Grade	Region									
	Total	C2DE	North	Midlands	East	London	South	England (NET)	Wales			
LN_Q1_1. The NHS should continue to provide free ealthcare to everyone in the UK												
LN_Q1_3. I would be happy to have my personal health ata anonymised, combined with that of other people, and sed to improve healthcare for my community												
Unweighted base	2081	840	488	333	191	220	511	1743	96			
Base: All UK Adults	2081	895	485	335	179	273	478	1750	100			
Strongly agree	34%	30%	35%	30%	32%	35%	37%	34%	35%			
Tend to agree	37%	37%	36%	39%	41%	34%	38%	37%	37%			
Neither agree nor disagree	13%	14%	14%	11%	13%	13%	11%	12%	10%			
Tend to disagree	5%	7%	5%	8%	6%	5%	5%	6%	6%			
Strongly disagree	4%	5%	4%	4%	5%	3%	3%	4%	4%			
Don't know	7%	7%	6%	7%	4%	8%	6%	7%	7%			
Net: Agree	71%	67%	70%	70%	73%	69%	75%	72%	72%			
Net: Disagree	9%	11%	9%	12%	10%	9%	8%	9%	10%			

Page 31 of 293

UK Sample: 11th - 12th March 2019

YouGov What the world thinks											
	Total	Scotland	Northern Ireland	North East	North West	Yorkshire and the Humber	East Midlands	West Midlands	East of England		
VLN_Q1_1. The NHS should continue to provide free healthcare to everyone in the UK											
VLN_Q1_3. I would be happy to have my personal health data anonymised, combined with that of other people, and used to improve healthcare for my community											
Unweighted base	2081	184	58	85	213	190	159	174	191		
Base: All UK Adults	2081	175	56	85	208	191	162	173	179		
Strongly agree	34%	34%	34%	50%	34%	29%	31%	30%	32%		
Tend to agree	37%	35%	30%	27%	37%	38%	39%	39%	41%		
Neither agree nor disagree	13%	13%	22%	11%	16%	14%	14%	8%	13%		
Tend to disagree	5%	4%	8%	5%	6%	3%	8%	7%	6%		
Strongly disagree	4%	6%	2%	2%	4%	5%	2%	6%	5%		
Don't know	7%	8%	3%	5%	3%	11%	5%	9%	4%		
Net: Agree	71%	69%	65%	77%	70%	68%	71%	69%	73%		
Net: Disagree	9%	10%	10%	7%	10%	8%	11%	14%	10%		

Page 32 of 293

UK Sample: 11th - 12th March 2019

YouGov What the world thinks		overnment Reg	ion						
	Total	London	South East	South West	England (NET)	Wales	Scotland	Northern Ireland	Working full time
VLN_Q1_1. The NHS should continue to provide free healthcare to everyone in the UK									
VLN_Q1_3. I would be happy to have my personal health data anonymised, combined with that of other people, and used to improve healthcare for my community									
Unweighted base	2081	220	298	213	1743	96	184	58	834
Base: All UK Adults	2081	273	277	202	1750	100	175	56	841
Strongly agree	34%	35%	35%	41%	34%	35%	34%	34%	35%
Tend to agree	37%	34%	40%	35%	37%	37%	35%	30%	37%
Neither agree nor disagree	13%	13%	10%	12%	12%	10%	13%	22%	14%
Tend to disagree	5%	5%	4%	6%	6%	6%	4%	8%	5%
Strongly disagree	4%	3%	4%	2%	4%	4%	6%	2%	5%
Don't know	7%	8%	7%	5%	7%	7%	8%	3%	5%
Net: Agree	71%	69%	75%	75%	72%	72%	69%	65%	72%
Net: Disagree	9%	9%	7%	8%	9%	10%	10%	10%	9%

Page 33 of 293

UK Sample: 11th - 12th March 2019

YouGov What the world thinks									
	Total	Working part time	ALL WORKERS (NET)	Full time student	Retired	Unemployed	Not working/ Other	Married/ Civil Partnership	Living as married
LN_Q1_1. The NHS should continue to provide free ealthcare to everyone in the UK									
LN_Q1_3. I would be happy to have my personal health ata anonymised, combined with that of other people, and sed to improve healthcare for my community									
Unweighted base	2081	302	1136	97	564	83	201	940	263
Base: All UK Adults	2081	306	1146	127	515	88	205	905	262
Strongly agree	34%	29%	33%	35%	37%	37%	33%	35%	35%
Tend to agree	37%	37%	37%	44%	37%	31%	34%	38%	36%
Neither agree nor disagree	13%	16%	15%	3%	11%	13%	12%	13%	12%
Tend to disagree	5%	6%	5%	5%	6%	6%	5%	5%	6%
Strongly disagree	4%	1%	4%	4%	5%	2%	5%	3%	4%
Don't know	7%	10%	6%	8%	5%	11%	11%	6%	8%
Net: Agree	71%	67%	70%	80%	74%	68%	67%	73%	71%
Net: Disagree	9%	8%	9%	9%	11%	8%	10%	8%	10%

Page 34 of 293



YouGov What the world thinks		Marital Status			Children in Household						
	Total	Separated/ Divorced	Widowed	Never Married	0	1	2	3+	ALL WITH CHILDREN IN HOUSEHOLD (NET)		
VLN_Q1_1. The NHS should continue to provide free healthcare to everyone in the UK											
VLN_Q1_3. I would be happy to have my personal health data anonymised, combined with that of other people, and used to improve healthcare for my community											
Unweighted base	2081	218	73	560	1472	208	180	70	458		
Base: All UK Adults	2081	209	67	607	1452	219	171	72	463		
Strongly agree	34%	36%	22%	36%	35%	37%	33%	25%	34%		
Tend to agree	37%	32%	45%	36%	38%	38%	30%	38%	35%		
Neither agree nor disagree	13%	10%	14%	12%	12%	10%	17%	18%	14%		
Tend to disagree	5%	7%	8%	5%	5%	6%	7%	10%	7%		
Strongly disagree	4%	8%	3%	4%	4%	2%	3%	4%	3%		
Don't know	7%	7%	8%	7%	6%	7%	9%	5%	8%		
Net: Agree	71%	68%	67%	72%	72%	75%	63%	63%	69%		
Net: Disagree	9%	15%	11%	9%	10%	8%	10%	14%	10%		

Page 35 of 293



YouGov What the world thinks		Parent/ Guardian										
	Total	Refused	Parent/ guardian (any age)	Not parent/ guardian	4 years and under	5 to 11 years	12 to 16 years	17 to 18 years	18 years and under			
VLN_Q1_1. The NHS should continue to provide free healthcare to everyone in the UK												
VLN_Q1_3. I would be happy to have my personal health data anonymised, combined with that of other people, and used to improve healthcare for my community												
Unweighted base	2081	151	1203	882	189	276	177	77	517			
Base: All UK Adults	2081	166	1160	926	184	271	175	77	511			
Strongly agree	34%	34%	34%	34%	39%	34%	32%	38%	35%			
Tend to agree	37%	37%	37%	38%	28%	35%	34%	39%	35%			
Neither agree nor disagree	13%	12%	14%	11%	16%	17%	10%	9%	15%			
Tend to disagree	5%	4%	6%	5%	7%	5%	9%	4%	6%			
Strongly disagree	4%	3%	3%	5%	1%	2%	4%	2%	2%			
Don't know	7%	10%	6%	8%	9%	6%	11%	7%	7%			
Net: Agree	71%	71%	71%	72%	67%	69%	66%	78%	70%			
Net: Disagree	9%	7%	10%	9%	8%	8%	13%	6%	9%			

Page 36 of 293

UK Sample: 11th - 12th March 2019

YouGov [®] What the world thinks				rvice (within the	e (within the last month)				
	Total	Over 18 years	Facebook	Twitter	LinkedIn	Google+	Pinterest	Instagram	Snapchat
VLN_Q1_1. The NHS should continue to provide free healthcare to everyone in the UK									
VLN_Q1_3. I would be happy to have my personal health data anonymised, combined with that of other people, and used to improve healthcare for my community									
Unweighted base	2081	753	1399	623	303	177	265	532	250
Base: All UK Adults	2081	713	1403	637	301	183	265	551	277
Strongly agree	34%	35%	35%	40%	44%	36%	34%	38%	36%
Tend to agree	37%	37%	36%	35%	35%	31%	35%	34%	35%
Neither agree nor disagree	13%	13%	13%	10%	11%	14%	15%	12%	14%
Tend to disagree	5%	7%	6%	5%	5%	7%	2%	5%	5%
Strongly disagree	4%	4%	4%	4%	3%	6%	4%	3%	3%
Don't know	7%	4%	7%	6%	3%	6%	10%	8%	8%
Net: Agree	71%	72%	71%	75%	79%	67%	69%	72%	71%
Net: Disagree	9%	11%	9%	8%	7%	13%	6%	7%	8%

Page 37 of 293

UK Sample: 11th - 12th March 2019

YouGov What the world thinks				
	Total	Facebook Messenger	WhatsApp	Skype
VLN_Q1_1. The NHS should continue to provide free healthcare to everyone in the UK				
VLN_Q1_3. I would be happy to have my personal health data anonymised, combined with that of other people, and used to improve healthcare for my community				
Unweighted base	2081	1099	1021	193
Base: All UK Adults	2081	1100	1020	193
Strongly agree	34%	35%	37%	43%
Tend to agree	37%	37%	35%	35%
Neither agree nor disagree	13%	13%	13%	12%
Tend to disagree	5%	5%	5%	5%
Strongly disagree	4%	3%	3%	3%
Don't know	7%	7%	7%	3%
Net: Agree	71%	71%	72%	78%
Net: Disagree	9%	9%	8%	8%

Page 38 of 293

UK Sample: 11th - 12th March 2019

YouGov What the world thinks		Gender		Age					
	Total	Male	Female	18-24	25-34	35-44	45-54	55+	ABC1
VLN_Q1_1. The NHS should continue to provide free healthcare to everyone in the UK									
VLN_Q1_4. I support the analysis of anonymised NHS patient data by medical researchers in order to develop better treatments and improve diagnosis, prevention and patient care for all NHS patients									
Unweighted base	2081	961	1120	170	318	379	367	847	1241
Base: All UK Adults	2081	1009	1072	231	315	364	364	807	1186
Strongly agree	39%	43%	34%	39%	44%	37%	36%	38%	42%
Tend to agree	37%	36%	38%	37%	31%	34%	39%	41%	36%
Neither agree nor disagree	12%	11%	13%	9%	13%	13%	14%	11%	10%
Tend to disagree	2%	2%	3%	1%	2%	2%	2%	3%	2%
Strongly disagree	2%	2%	1%	1%	2%	1%	1%	2%	2%
Don't know	9%	6%	11%	14%	9%	13%	8%	6%	8%
Net: Agree	76%	80%	72%	75%	75%	71%	75%	78%	78%
Net: Disagree	4%	3%	4%	2%	3%	3%	3%	5%	4%

Page 39 of 293

UK Sample: 11th - 12th March 2019

What the world thinks		Grade	Region								
	Total	C2DE	North	Midlands	East	London	South	England (NET)	Wales		
/LN_Q1_1. The NHS should continue to provide free mealthcare to everyone in the UK											
VLN_Q1_4. I support the analysis of anonymised NHS patient data by medical researchers in order to develop better treatments and improve diagnosis, prevention and patient care for all NHS patients											
Unweighted base	2081	840	488	333	191	220	511	1743	96		
Base: All UK Adults	2081	895	485	335	179	273	478	1750	100		
Strongly agree	39%	34%	38%	38%	34%	41%	41%	39%	40%		
Tend to agree	37%	38%	38%	36%	42%	31%	39%	37%	37%		
Neither agree nor disagree	12%	14%	13%	12%	13%	12%	9%	12%	12%		
Tend to disagree	2%	2%	2%	2%	2%	2%	3%	2%	2%		
Strongly disagree	2%	1%	2%	2%	2%	1%	1%	1%	1%		
Don't know	9%	10%	8%	10%	7%	12%	7%	9%	9%		
Net: Agree	76%	73%	75%	74%	76%	72%	80%	76%	77%		
Net: Disagree	4%	4%	4%	4%	3%	3%	4%	4%	3%		

Page 40 of 293

UK Sample: 11th - 12th March 2019

YouGov [®] What the world thinks									
	Total	Scotland	Northern Ireland	North East	North West	Yorkshire and the Humber	East Midlands	West Midlands	East of England
VLN_Q1_1. The NHS should continue to provide free healthcare to everyone in the UK									
VLN_Q1_4. I support the analysis of anonymised NHS patient data by medical researchers in order to develop better treatments and improve diagnosis, prevention and patient care for all NHS patients									
Unweighted base	2081	184	58	85	213	190	159	174	191
Base: All UK Adults	2081	175	56	85	208	191	162	173	179
Strongly agree	39%	38%	30%	54%	35%	33%	37%	39%	34%
Tend to agree	37%	36%	46%	29%	38%	41%	38%	33%	42%
Neither agree nor disagree	12%	11%	16%	7%	15%	14%	16%	8%	13%
Tend to disagree	2%	3%	3%	1%	3%	1%	1%	4%	2%
Strongly disagree	2%	3%	-	2%	2%	2%	1%	3%	2%
Don't know	9%	10%	5%	7%	7%	9%	7%	13%	7%
Net: Agree	76%	74%	76%	83%	73%	74%	75%	72%	76%
Net: Disagree	4%	5%	3%	3%	5%	3%	2%	6%	3%

Page 41 of 293

UK Sample: 11th - 12th March 2019

YouGov [®] What the world thinks		overnment Region								
	Total	London	South East	South West	England (NET)	Wales	Scotland	Northern Ireland	Working full time	
VLN_Q1_1. The NHS should continue to provide free healthcare to everyone in the UK										
VLN_Q1_4. I support the analysis of anonymised NHS patient data by medical researchers in order to develop better treatments and improve diagnosis, prevention and patient care for all NHS patients										
Unweighted base	2081	220	298	213	1743	96	184	58	834	
Base: All UK Adults	2081	273	277	202	1750	100	175	56	841	
Strongly agree	39%	41%	42%	39%	39%	40%	38%	30%	40%	
Tend to agree	37%	31%	40%	38%	37%	37%	36%	46%	37%	
Neither agree nor disagree	12%	12%	7%	12%	12%	12%	11%	16%	12%	
Tend to disagree	2%	2%	2%	4%	2%	2%	3%	3%	2%	
Strongly disagree	2%	1%	1%	0%	1%	1%	3%	-	2%	
Don't know	9%	12%	8%	6%	9%	9%	10%	5%	8%	
Net: Agree	76%	72%	81%	78%	76%	77%	74%	76%	76%	
Net: Disagree	4%	3%	3%	5%	4%	3%	5%	3%	3%	

Page 42 of 293

UK Sample: 11th - 12th March 2019

YouGov What the world thinks Working status Total ALL Married/ Civil Working part Full time Not working/ Living as WORKERS Retired Unemployed student Other Partnership time married (NET) VLN_Q1_1. The NHS should continue to provide free healthcare to everyone in the UK VLN_Q1_4. I support the analysis of anonymised NHS patient data by medical researchers in order to develop better treatments and improve diagnosis, prevention and patient care for all NHS patients Unweighted base 201 940 2081 302 1136 97 564 83 263 Base: All UK Adults 2081 1146 127 515 205 905 262 306 88 38% Strongly agree 39% 34% 45% 39% 37% 36% 39% 39% Tend to agree 37% 36% 37% 35% 41% 31% 35% 40% 36% Neither agree nor disagree 13% 10% 12% 11% 12% 15% 9% 11% 13% Tend to disagree 2% 3% 2% 1% 3% 4% 2% 2% 1% Strongly disagree 2% 0% 1% 1% 2% 1% 2% 1% 2% Don't know 9% 13% 9% 9% 5% 14% 13% 6% 10% Net: Agree 69% 80% 80% 68% 72% 79% 74% 76% 75% Net: Disagree 4% 3% 3% 1% 5% 5% 4% 4% 2%

Page 43 of 293



YouGov What the world thinks		Marital Status			Children in Household					
	Total	Separated/ Divorced	Widowed	Never Married	0	1	2	3+	ALL WITH CHILDREN IN HOUSEHOLD (NET)	
VLN_Q1_1. The NHS should continue to provide free healthcare to everyone in the UK										
VLN_Q1_4. I support the analysis of anonymised NHS patient data by medical researchers in order to develop better treatments and improve diagnosis, prevention and patient care for all NHS patients										
Unweighted base	2081	218	73	560	1472	208	180	70	458	
Base: All UK Adults	2081	209	67	607	1452	219	171	72	463	
Strongly agree	39%	39%	31%	38%	38%	39%	40%	42%	40%	
Tend to agree	37%	33%	42%	36%	39%	37%	30%	28%	33%	
Neither agree nor disagree	12%	11%	13%	11%	11%	12%	13%	17%	13%	
Tend to disagree	2%	3%	7%	3%	2%	2%	2%	2%	2%	
Strongly disagree	2%	4%	1%	1%	2%	1%	0%	1%	1%	
Don't know	9%	11%	6%	11%	8%	9%	15%	10%	11%	
Net: Agree	76%	71%	73%	74%	77%	76%	69%	70%	73%	
Net: Disagree	4%	7%	8%	4%	4%	4%	3%	3%	3%	

Page 44 of 293

UK Sample: 11th - 12th March 2019

YouGov What the world thinks									
	Total	Refused	Parent/ guardian (any age)	Not parent/ guardian	4 years and under	5 to 11 years	12 to 16 years	17 to 18 years	18 years and under
VLN_Q1_1. The NHS should continue to provide free healthcare to everyone in the UK									
VLN_Q1_4. I support the analysis of anonymised NHS patient data by medical researchers in order to develop better treatments and improve diagnosis, prevention and patient care for all NHS patients									
Unweighted base	2081	151	1203	882	189	276	177	77	517
Base: All UK Adults	2081	166	1160	926	184	271	175	77	511
Strongly agree	39%	43%	38%	39%	42%	39%	35%	50%	39%
Tend to agree	37%	33%	37%	38%	27%	33%	37%	30%	34%
Neither agree nor disagree	12%	11%	13%	11%	13%	16%	12%	10%	13%
Tend to disagree	2%	2%	3%	2%	5%	1%	2%	-	2%
Strongly disagree	2%	1%	1%	2%	1%	0%	-	1%	1%
Don't know	9%	10%	8%	10%	12%	10%	13%	8%	11%
Net: Agree	76%	75%	75%	76%	69%	72%	72%	80%	73%
Net: Disagree	4%	3%	4%	4%	6%	2%	2%	1%	3%

Page 45 of 293

UK Sample: 11th - 12th March 2019

YouGov What the world thinks	Tatal					Social Media	a/ Messaging se	rvice (within the	last month)
	Total	Over 18 years	Facebook	Twitter	LinkedIn	Google+	Pinterest	Instagram	Snapchat
VLN_Q1_1. The NHS should continue to provide free healthcare to everyone in the UK									
VLN_Q1_4. I support the analysis of anonymised NHS patient data by medical researchers in order to develop better treatments and improve diagnosis, prevention and patient care for all NHS patients									
Unweighted base	2081	753	1399	623	303	177	265	532	250
Base: All UK Adults	2081	713	1403	637	301	183	265	551	277
Strongly agree	39%	38%	39%	44%	47%	37%	39%	41%	40%
Tend to agree	37%	40%	37%	36%	37%	35%	37%	35%	30%
Neither agree nor disagree	12%	11%	12%	10%	9%	17%	11%	11%	12%
Tend to disagree	2%	3%	3%	2%	1%	2%	3%	2%	2%
Strongly disagree	2%	2%	1%	1%	0%	1%	1%	1%	1%
Don't know	9%	6%	9%	7%	6%	7%	10%	11%	15%
Net: Agree	76%	78%	75%	80%	83%	73%	76%	75%	69%
Net: Disagree	4%	5%	4%	3%	2%	3%	4%	3%	3%

Page 46 of 293

UK Sample: 11th - 12th March 2019

YouGov What the world thinks	Total	Facebook Messenger	WhatsApp	Skype
/LN_Q1_1. The NHS should continue to provide free nealthcare to everyone in the UK				
/LN_Q1_4. I support the analysis of anonymised NHS patient data by medical researchers in order to develop petter treatments and improve diagnosis, prevention and patient care for all NHS patients				
Unweighted base	2081	1099	1021	193
Base: All UK Adults	2081	1100	1020	193
Strongly agree	39%	38%	40%	51%
Tend to agree	37%	37%	36%	33%
Neither agree nor disagree	12%	12%	11%	9%
Tend to disagree	2%	3%	2%	2%
Strongly disagree	2%	1%	1%	1%
Don't know	9%	9%	10%	5%
Net: Agree	76%	75%	76%	83%

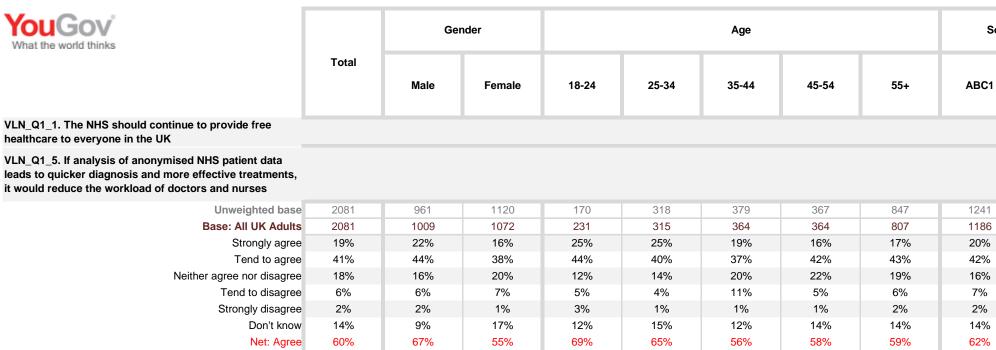
Page 47 of 293

UK Sample: 11th - 12th March 2019

Net: Disagree

8%

8%



8%

7%

5%

12%

6%

8%

9%

Social

Page 48 of 293

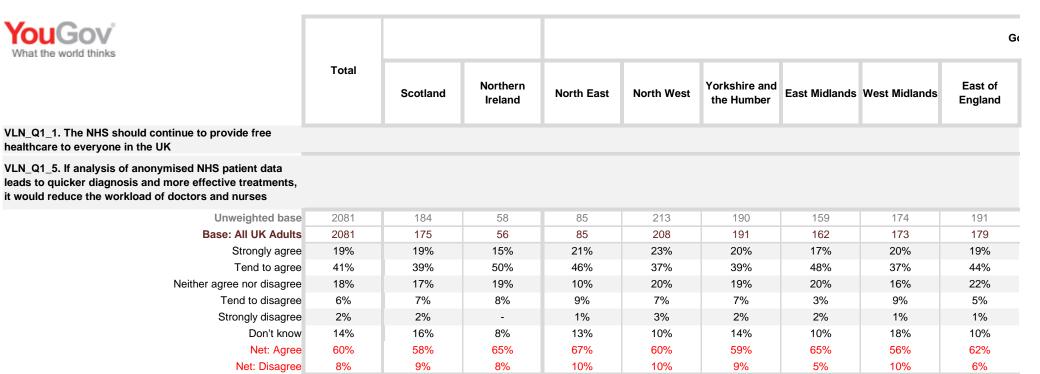
UK Sample: 11th - 12th March 2019



YouGov What the world thinks		Grade	Region								
	Total	C2DE	North	Midlands	East	London	South	England (NET)	Wales		
VLN_Q1_1. The NHS should continue to provide free healthcare to everyone in the UK											
VLN_Q1_5. If analysis of anonymised NHS patient data leads to quicker diagnosis and more effective treatments, it would reduce the workload of doctors and nurses											
Unweighted base	2081	840	488	333	191	220	511	1743	96		
Base: All UK Adults	2081	895	485	335	179	273	478	1750	100		
Strongly agree	19%	19%	22%	18%	19%	16%	20%	19%	20%		
Tend to agree	41%	40%	39%	42%	44%	40%	43%	41%	41%		
Neither agree nor disagree	18%	21%	18%	18%	22%	20%	17%	18%	17%		
Tend to disagree	6%	6%	7%	6%	5%	5%	7%	6%	4%		
Strongly disagree	2%	1%	2%	1%	1%	1%	2%	2%	-		
Don't know	14%	13%	12%	14%	10%	17%	12%	13%	19%		
Net: Agree	60%	59%	61%	60%	62%	56%	62%	61%	61%		
Net: Disagree	8%	7%	10%	8%	6%	6%	8%	8%	4%		

Page 49 of 293

UK Sample: 11th - 12th March 2019



Page 50 of 293





YouGov What the world thinks		overnment Region								
	Total	London	South East	South West	England (NET)	Wales	Scotland	Northern Ireland	Working full time	
VLN_Q1_1. The NHS should continue to provide free healthcare to everyone in the UK										
VLN_Q1_5. If analysis of anonymised NHS patient data leads to quicker diagnosis and more effective treatments, it would reduce the workload of doctors and nurses										
Unweighted base	2081	220	298	213	1743	96	184	58	834	
Base: All UK Adults	2081	273	277	202	1750	100	175	56	841	
Strongly agree	19%	16%	21%	18%	19%	20%	19%	15%	22%	
Tend to agree	41%	40%	38%	49%	41%	41%	39%	50%	41%	
Neither agree nor disagree	18%	20%	20%	13%	18%	17%	17%	19%	15%	
Tend to disagree	6%	5%	6%	8%	6%	4%	7%	8%	8%	
Strongly disagree	2%	1%	2%	1%	2%	-	2%	-	2%	
Don't know	14%	17%	13%	12%	13%	19%	16%	8%	11%	
Net: Agree	60%	56%	59%	67%	61%	61%	58%	65%	64%	

8%

8%

4%

9%

8%

10%

8%

Net: Disagree

6%

8%

Page 51 of 293





DUGOV at the world thinks		Working status							
	Total	Working part time	ALL WORKERS (NET)	Full time student	Retired	Unemployed	Not working/ Other	Married/ Civil Partnership	Living as married
VLN_Q1_1. The NHS should continue to provide free healthcare to everyone in the UK									
VLN_Q1_5. If analysis of anonymised NHS patient data leads to quicker diagnosis and more effective treatments, it would reduce the workload of doctors and nurses									
Unweighted base	2081	302	1136	97	564	83	201	940	263
Base: All UK Adults	2081	306	1146	127	515	88	205	905	262
Strongly agree	19%	18%	21%	18%	16%	16%	19%	18%	21%
Tend to agree	41%	38%	40%	46%	45%	41%	35%	44%	38%
Neither agree nor disagree	18%	21%	17%	17%	20%	22%	20%	20%	20%
Tend to disagree	6%	7%	8%	4%	4%	9%	4%	7%	6%
Strongly disagree	2%	1%	2%	2%	1%	1%	1%	1%	1%
Don't know	14%	16%	12%	13%	13%	12%	21%	11%	15%
Net: Agree	60%	56%	61%	64%	61%	57%	54%	61%	59%
Net: Disagree	8%	8%	9%	6%	6%	10%	5%	8%	7%

Page 52 of 293



YouGov What the world thinks		Marital Status				Children in Household					
	Total	Separated/ Divorced	Widowed	Never Married	0	1	2	3+	ALL WITH CHILDREN IN HOUSEHOLD (NET)		
VLN_Q1_1. The NHS should continue to provide free healthcare to everyone in the UK											
VLN_Q1_5. If analysis of anonymised NHS patient data leads to quicker diagnosis and more effective treatments, it would reduce the workload of doctors and nurses											
Unweighted base	2081	218	73	560	1472	208	180	70	458		
Base: All UK Adults	2081	209	67	607	1452	219	171	72	463		
Strongly agree	19%	20%	13%	21%	17%	20%	21%	24%	21%		
Tend to agree	41%	38%	41%	42%	43%	46%	35%	33%	40%		
Neither agree nor disagree	18%	15%	18%	15%	18%	14%	19%	22%	17%		
Tend to disagree	6%	7%	6%	6%	6%	7%	8%	11%	8%		
Strongly disagree	2%	3%	1%	2%	2%	1%	2%	-	1%		
Don't know	14%	16%	21%	15%	14%	11%	16%	11%	13%		
Net: Agree	60%	58%	54%	62%	60%	67%	56%	57%	61%		
Net: Disagree	8%	10%	7%	8%	8%	8%	10%	11%	9%		

Page 53 of 293





YouGov What the world thinks		Parent/ Guardian							
	Total	Refused	Parent/ guardian (any age)	Not parent/ guardian	4 years and under	5 to 11 years	12 to 16 years	17 to 18 years	18 years and under
VLN_Q1_1. The NHS should continue to provide free healthcare to everyone in the UK									
VLN_Q1_5. If analysis of anonymised NHS patient data leads to quicker diagnosis and more effective treatments, it would reduce the workload of doctors and nurses									
Unweighted base	2081	151	1203	882	189	276	177	77	517
Base: All UK Adults	2081	166	1160	926	184	271	175	77	511
Strongly agree	19%	29%	19%	19%	28%	22%	19%	22%	22%
Tend to agree	41%	33%	40%	43%	30%	39%	45%	40%	38%
Neither agree nor disagree	18%	18%	19%	16%	20%	18%	13%	14%	17%
Tend to disagree	6%	5%	7%	6%	11%	8%	5%	8%	8%
Strongly disagree	2%	2%	2%	1%	2%	-	0%	5%	1%
Don't know	14%	13%	13%	15%	9%	12%	17%	11%	13%
Net: Agree	60%	62%	59%	62%	58%	61%	64%	62%	60%
Net: Disagree	8%	8%	9%	7%	13%	8%	6%	13%	10%

Page 54 of 293

UK Sample: 11th - 12th March 2019



YouGov [®] What the world thinks						Social Media	a/ Messaging se	ervice (within the	last month)
	Total	Over 18 years	Facebook	Twitter	LinkedIn	Google+	Pinterest	Instagram	Snapchat
VLN_Q1_1. The NHS should continue to provide free healthcare to everyone in the UK									
VLN_Q1_5. If analysis of anonymised NHS patient data leads to quicker diagnosis and more effective treatments, it would reduce the workload of doctors and nurses									
Unweighted base	2081	753	1399	623	303	177	265	532	250
Base: All UK Adults	2081	713	1403	637	301	183	265	551	277
Strongly agree	19%	17%	19%	21%	23%	20%	19%	21%	26%
Tend to agree	41%	43%	40%	42%	40%	40%	43%	41%	40%
Neither agree nor disagree	18%	21%	19%	17%	19%	24%	17%	18%	14%
Tend to disagree	6%	6%	6%	6%	6%	4%	5%	5%	4%
Strongly disagree	2%	2%	2%	1%	2%	2%	1%	1%	1%
Don't know	14%	12%	14%	12%	9%	9%	16%	14%	15%
Net: Agree	60%	59%	59%	64%	64%	61%	62%	62%	65%
Net: Disagree	8%	8%	7%	7%	8%	6%	5%	7%	5%

Page 55 of 293

YouGov What the world thinks

UK Sample: 11th - 12th March 2019



VLN_Q1_1. The NHS should continue to provide free healthcare to everyone in the UK

VLN_Q1_5. If analysis of anonymised NHS patient data leads to quicker diagnosis and more effective treatments, it would reduce the workload of doctors and nurses

Unweighted base	2081	1099	1021	193
Base: All UK Adults	2081	1100	1020	193
Strongly agree	19%	19%	20%	21%
Tend to agree	41%	40%	40%	42%
Neither agree nor disagree	18%	18%	18%	20%
Tend to disagree	6%	5%	7%	8%
Strongly disagree	2%	2%	1%	1%
Don't know	14%	16%	14%	7%
Net: Agree	60%	59%	60%	63%
Net: Disagree	8%	7%	9%	9%

Page 56 of 293

UK Sample: 11th - 12th March 2019



YouGov [®] What the world thinks		Gei	nder			Age			Social
	Total	Male	Female	18-24	25-34	35-44	45-54	55+	ABC1
VLN_Q1_1. The NHS should continue to provide free healthcare to everyone in the UK									
VLN_Q1_6. If analysis of anonymised NHS patient data leads to quicker diagnosis and more effective treatments, it would reduce the financial pressure on the NHS									
Unweighted base	2081	961	1120	170	318	379	367	847	1241
Base: All UK Adults	2081	1009	1072	231	315	364	364	807	1186
Strongly agree	20%	24%	17%	23%	27%	19%	20%	18%	21%
Tend to agree	41%	42%	40%	39%	38%	39%	45%	41%	42%
Neither agree nor disagree	17%	16%	19%	10%	14%	19%	17%	20%	15%
Tend to disagree	5%	6%	5%	8%	6%	5%	3%	5%	6%
Strongly disagree	2%	2%	2%	1%	1%	0%	1%	3%	2%
Don't know	15%	11%	18%	18%	13%	17%	13%	14%	14%
Net: Agree	61%	66%	57%	63%	66%	58%	65%	59%	63%
Net: Disagree	7%	7%	6%	9%	7%	6%	4%	7%	7%

Page 57 of 293

UK Sample: 11th - 12th March 2019



YouGov What the world thinks	Total	Grade					Region		
		C2DE	North	Midlands	East	London	South	England (NET)	Wales
VLN_Q1_1. The NHS should continue to provide free healthcare to everyone in the UK									
VLN_Q1_6. If analysis of anonymised NHS patient data leads to quicker diagnosis and more effective treatments, it would reduce the financial pressure on the NHS									
Unweighted base	2081	840	488	333	191	220	511	1743	96
Base: All UK Adults	2081	895	485	335	179	273	478	1750	100
Strongly agree	20%	19%	20%	20%	18%	20%	21%	20%	25%
Tend to agree	41%	39%	41%	43%	44%	38%	41%	41%	41%
Neither agree nor disagree	17%	20%	17%	15%	19%	20%	17%	17%	18%
Tend to disagree	5%	4%	5%	5%	6%	6%	5%	5%	1%
Strongly disagree	2%	2%	2%	2%	1%	0%	2%	1%	1%
Don't know	15%	15%	15%	16%	13%	15%	15%	15%	15%
Net: Agree	61%	58%	61%	63%	62%	58%	61%	61%	65%
Net: Disagree	7%	6%	7%	7%	7%	7%	7%	7%	2%

Page 58 of 293

UK Sample: 11th - 12th March 2019



YouGov What the world thinks									
	Total	Scotland	Northern Ireland	North East	North West	Yorkshire and the Humber	East Midlands	West Midlands	East of England
VLN_Q1_1. The NHS should continue to provide free healthcare to everyone in the UK									
VLN_Q1_6. If analysis of anonymised NHS patient data leads to quicker diagnosis and more effective treatments, it would reduce the financial pressure on the NHS									
Unweighted base	2081	184	58	85	213	190	159	174	191
Base: All UK Adults	2081	175	56	85	208	191	162	173	179
Strongly agree	20%	20%	24%	26%	25%	13%	18%	22%	18%
Tend to agree	41%	38%	36%	42%	37%	44%	45%	40%	44%
Neither agree nor disagree	17%	18%	24%	13%	18%	18%	15%	14%	19%
Tend to disagree	5%	7%	3%	3%	6%	5%	6%	4%	6%
Strongly disagree	2%	3%	3%	1%	2%	2%	1%	2%	1%
Don't know	15%	14%	11%	15%	12%	17%	14%	18%	13%
Net: Agree	61%	58%	60%	68%	62%	58%	63%	63%	62%
Net: Disagree	7%	10%	6%	4%	8%	7%	7%	6%	7%

Page 59 of 293



Net: Disagree

7%

7%

7%



YouGov What the world thinks		overnment Region									
	Total	London	South East	South West	England (NET)	Wales	Scotland	Northern Ireland	Working full time		
VLN_Q1_1. The NHS should continue to provide free healthcare to everyone in the UK											
VLN_Q1_6. If analysis of anonymised NHS patient data leads to quicker diagnosis and more effective treatments, it would reduce the financial pressure on the NHS											
Unweighted base	2081	220	298	213	1743	96	184	58	834		
Base: All UK Adults	2081	273	277	202	1750	100	175	56	841		
Strongly agree	20%	20%	22%	19%	20%	25%	20%	24%	22%		
Tend to agree	41%	38%	39%	44%	41%	41%	38%	36%	43%		
Neither agree nor disagree	17%	20%	15%	18%	17%	18%	18%	24%	16%		
Tend to disagree	5%	6%	5%	5%	5%	1%	7%	3%	6%		
Strongly disagree	2%	0%	2%	1%	1%	1%	3%	3%	2%		
Don't know	15%	15%	17%	13%	15%	15%	14%	11%	12%		
Net: Agree	61%	58%	61%	63%	61%	65%	58%	60%	65%		

6%

7%

2%

10%

6%

8%

Page 60 of 293





What the world thinks		Working status							
	Total	Working part time	ALL WORKERS (NET)	Full time student	Retired	Unemployed	Not working/ Other	Married/ Civil Partnership	Living as married
VLN_Q1_1. The NHS should continue to provide free healthcare to everyone in the UK									
VLN_Q1_6. If analysis of anonymised NHS patient data leads to quicker diagnosis and more effective treatments, it would reduce the financial pressure on the NHS									
Unweighted base	2081	302	1136	97	564	83	201	940	263
Base: All UK Adults	2081	306	1146	127	515	88	205	905	262
Strongly agree	20%	20%	21%	25%	17%	23%	21%	18%	22%
Tend to agree	41%	33%	40%	44%	43%	29%	40%	44%	40%
Neither agree nor disagree	17%	22%	17%	8%	19%	21%	17%	19%	19%
Tend to disagree	5%	4%	6%	3%	5%	6%	4%	5%	5%
Strongly disagree	2%	1%	2%	1%	2%	1%	1%	1%	1%
Don't know	15%	19%	14%	19%	14%	20%	17%	13%	13%
Net: Agree	61%	53%	62%	70%	59%	51%	61%	62%	62%
Net: Disagree	7%	6%	7%	4%	8%	7%	5%	6%	6%

Page 61 of 293



YouGov What the world thinks	Marital Status				Children in Household					
	Total	Separated/ Divorced	Widowed	Never Married	0	1	2	3+	ALL WITH CHILDREN IN HOUSEHOLD (NET)	
VLN_Q1_1. The NHS should continue to provide free healthcare to everyone in the UK										
VLN_Q1_6. If analysis of anonymised NHS patient data leads to quicker diagnosis and more effective treatments, it would reduce the financial pressure on the NHS										
Unweighted base	2081	218	73	560	1472	208	180	70	458	
Base: All UK Adults	2081	209	67	607	1452	219	171	72	463	
Strongly agree	20%	21%	15%	24%	20%	23%	21%	19%	22%	
Tend to agree	41%	37%	39%	38%	41%	46%	36%	32%	40%	
Neither agree nor disagree	17%	16%	24%	14%	18%	13%	18%	26%	17%	
Tend to disagree	5%	4%	1%	6%	5%	5%	8%	6%	6%	
Strongly disagree	2%	6%	3%	1%	2%	1%	-	1%	1%	
Don't know	15%	16%	18%	17%	15%	11%	17%	16%	14%	
Net: Agree	61%	58%	54%	61%	61%	69%	57%	51%	62%	
Net: Disagree	7%	10%	4%	7%	6%	7%	8%	7%	7%	

Page 62 of 293





YouGov What the world thinks	Total	Total					Parent/ (Guardian		
	Total	Refused	Parent/ guardian (any age)	Not parent/ guardian	4 years and under	5 to 11 years	12 to 16 years	17 to 18 years	18 years and under	
VLN_Q1_1. The NHS should continue to provide free healthcare to everyone in the UK										
VLN_Q1_6. If analysis of anonymised NHS patient data leads to quicker diagnosis and more effective treatments, it would reduce the financial pressure on the NHS										
Unweighted base	2081	151	1203	882	189	276	177	77	517	
Base: All UK Adults	2081	166	1160	926	184	271	175	77	511	
Strongly agree	20%	24%	19%	22%	22%	21%	21%	25%	22%	
Tend to agree	41%	38%	41%	41%	38%	39%	41%	39%	40%	
Neither agree nor disagree	17%	15%	19%	15%	19%	19%	14%	16%	17%	
Tend to disagree	5%	8%	5%	5%	8%	5%	5%	6%	7%	
Strongly disagree	2%	1%	2%	1%	1%	2%	1%	1%	1%	
Don't know	15%	14%	13%	16%	11%	14%	18%	13%	14%	
Net: Agree	61%	62%	60%	62%	60%	60%	62%	64%	62%	
Net: Disagree	7%	9%	7%	6%	9%	7%	6%	7%	8%	

Page 63 of 293

UK Sample: 11th - 12th March 2019



YouGov What the world thinks			Social Media/ Messaging service (within the last month)									
	Total	Over 18 years	Facebook	Twitter	LinkedIn	Google+	Pinterest	Instagram	Snapchat			
VLN_Q1_1. The NHS should continue to provide free healthcare to everyone in the UK												
VLN_Q1_6. If analysis of anonymised NHS patient data leads to quicker diagnosis and more effective treatments, it would reduce the financial pressure on the NHS												
Unweighted base	2081	753	1399	623	303	177	265	532	250			
Base: All UK Adults	2081	713	1403	637	301	183	265	551	277			
Strongly agree	20%	18%	20%	23%	27%	21%	21%	20%	24%			
Tend to agree	41%	42%	40%	40%	44%	37%	42%	41%	37%			
Neither agree nor disagree	17%	21%	18%	16%	10%	23%	17%	17%	14%			
Tend to disagree	5%	4%	5%	5%	7%	4%	3%	4%	4%			
Strongly disagree	2%	2%	1%	2%	2%	3%	1%	1%	1%			
Don't know	15%	13%	16%	14%	9%	11%	15%	17%	20%			
Net: Agree	61%	60%	60%	64%	71%	59%	63%	61%	60%			
Net: Disagree	7%	7%	6%	7%	9%	7%	4%	6%	6%			

Page 64 of 293

YouGov What the world thinks

UK Sample: 11th - 12th March 2019



VLN_Q1_1. The NHS should continue to provide free healthcare to everyone in the UK

VLN_Q1_6. If analysis of anonymised NHS patient data leads to quicker diagnosis and more effective treatments, it would reduce the financial pressure on the NHS

Unweighted base	2081	1099	1021	193
Base: All UK Adults	2081	1100	1020	193
Strongly agree	20%	20%	21%	23%
Tend to agree	41%	40%	40%	42%
Neither agree nor disagree	17%	17%	17%	18%
Tend to disagree	5%	4%	5%	7%
Strongly disagree	2%	2%	1%	0%
Don't know	15%	16%	16%	11%
Net: Agree	61%	61%	61%	65%
Net: Disagree	7%	6%	6%	7%

Page 65 of 293

UK Sample: 11th - 12th March 2019

YouGov What the world thinks		Gender		Age					
	Total	Male	Female	18-24	25-34	35-44	45-54	55+	ABC1
VLN_Q1_1. The NHS should continue to provide free nealthcare to everyone in the UK									
/LN_Q1_7. The NHS should receive a fair share of any inancial gains made from medical discoveries resulting rom analysis of anonymised NHS patient data									
Unweighted base	2081	961	1120	170	318	379	367	847	1241
Base: All UK Adults	2081	1009	1072	231	315	364	364	807	1186
Strongly agree	51%	56%	46%	50%	53%	51%	49%	51%	53%
Tend to agree	35%	33%	37%	32%	30%	32%	35%	39%	33%
Neither agree nor disagree	6%	6%	7%	5%	8%	8%	7%	5%	6%
Tend to disagree	1%	1%	2%	2%	2%	0%	1%	1%	1%
Strongly disagree	1%	1%	0%	3%	0%	0%	1%	0%	1%
Don't know	6%	4%	8%	9%	6%	8%	7%	4%	5%
Net: Agree	86%	89%	83%	81%	83%	83%	85%	90%	87%
Net: Disagree	2%	2%	2%	5%	3%	1%	2%	2%	2%

Page 66 of 293

UK Sample: 11th - 12th March 2019

YouGov What the world thinks		Grade	le Reg						jion		
	Total	C2DE	North	Midlands	East	London	South	England (NET)	Wales		
LN_Q1_1. The NHS should continue to provide free ealthcare to everyone in the UK											
LN_Q1_7. The NHS should receive a fair share of any nancial gains made from medical discoveries resulting om analysis of anonymised NHS patient data											
Unweighted base	2081	840	488	333	191	220	511	1743	96		
Base: All UK Adults	2081	895	485	335	179	273	478	1750	100		
Strongly agree	51%	47%	54%	47%	48%	49%	52%	51%	55%		
Tend to agree	35%	37%	33%	37%	41%	30%	35%	35%	35%		
Neither agree nor disagree	6%	7%	7%	9%	8%	7%	5%	7%	3%		
Tend to disagree	1%	1%	1%	0%	1%	3%	2%	1%	-		
Strongly disagree	1%	0%	1%	0%	-	1%	0%	1%	-		
Don't know	6%	7%	4%	7%	2%	10%	6%	6%	7%		
Net: Agree	86%	84%	87%	83%	89%	79%	87%	85%	90%		
Net: Disagree	2%	2%	2%	1%	1%	5%	2%	2%	-		

Page 67 of 293

UK Sample: 11th - 12th March 2019

YouGov What the world thinks											
	Total	Scotland	Northern Ireland	North East	North West	Yorkshire and the Humber	East Midlands	West Midlands	East of England		
VLN_Q1_1. The NHS should continue to provide free healthcare to everyone in the UK											
VLN_Q1_7. The NHS should receive a fair share of any financial gains made from medical discoveries resulting from analysis of anonymised NHS patient data											
Unweighted base	2081	184	58	85	213	190	159	174	191		
Base: All UK Adults	2081	175	56	85	208	191	162	173	179		
Strongly agree	51%	50%	43%	60%	56%	49%	52%	42%	48%		
Tend to agree	35%	35%	45%	31%	30%	38%	34%	39%	41%		
Neither agree nor disagree	6%	5%	2%	4%	9%	5%	10%	9%	8%		
Tend to disagree	1%	-	3%	1%	0%	1%	1%	-	1%		
Strongly disagree	1%	2%	-	-	1%	1%	-	1%	-		
Don't know	6%	8%	7%	4%	3%	6%	3%	10%	2%		
Net: Agree	86%	85%	88%	91%	86%	87%	86%	81%	89%		
Net: Disagree	2%	2%	3%	1%	2%	2%	1%	1%	1%		

Page 68 of 293

UK Sample: 11th - 12th March 2019

YouGov What the world thinks		overnment Region								
	Total	London	South East	South West	England (NET)	Wales	Scotland	Northern Ireland	Working full time	
VLN_Q1_1. The NHS should continue to provide free healthcare to everyone in the UK										
VLN_Q1_7. The NHS should receive a fair share of any financial gains made from medical discoveries resulting from analysis of anonymised NHS patient data										
Unweighted base	2081	220	298	213	1743	96	184	58	834	
Base: All UK Adults	2081	273	277	202	1750	100	175	56	841	
Strongly agree	51%	49%	55%	49%	51%	55%	50%	43%	53%	
Tend to agree	35%	30%	30%	41%	35%	35%	35%	45%	34%	
Neither agree nor disagree	6%	7%	5%	5%	7%	3%	5%	2%	7%	
Tend to disagree	1%	3%	2%	1%	1%	-	-	3%	0%	
Strongly disagree	1%	1%	1%	-	1%	-	2%	-	1%	
Don't know	6%	10%	7%	4%	6%	7%	8%	7%	6%	
Net: Agree	86%	79%	85%	90%	85%	90%	85%	88%	86%	
Net: Disagree	2%	5%	3%	1%	2%	-	2%	3%	1%	

Page 69 of 293

UK Sample: 11th - 12th March 2019

YouGov What the world thinks									
	Total	Working part time	ALL WORKERS (NET)	Full time student	Retired	Unemployed	Not working/ Other	Married/ Civil Partnership	Living as married
LN_Q1_1. The NHS should continue to provide free ealthcare to everyone in the UK									
/LN_Q1_7. The NHS should receive a fair share of any inancial gains made from medical discoveries resulting rom analysis of anonymised NHS patient data									
Unweighted base	2081	302	1136	97	564	83	201	940	263
Base: All UK Adults	2081	306	1146	127	515	88	205	905	262
Strongly agree	51%	49%	52%	51%	49%	47%	49%	51%	53%
Tend to agree	35%	34%	34%	31%	39%	34%	33%	37%	31%
Neither agree nor disagree	6%	6%	7%	7%	6%	6%	6%	6%	7%
Tend to disagree	1%	3%	1%	2%	1%	4%	1%	1%	-
Strongly disagree	1%	1%	1%	1%	1%	-	1%	0%	2%
Don't know	6%	7%	6%	8%	4%	9%	10%	5%	7%
Net: Agree	86%	83%	86%	83%	88%	81%	83%	88%	84%
Net: Disagree	2%	4%	2%	3%	2%	4%	1%	1%	2%

Page 70 of 293



YouGov What the world thinks		Marital Status			Children in Household					
	Total	Separated/ Divorced	Widowed	Never Married	0	1	2	3+	ALL WITH CHILDREN IN HOUSEHOLD (NET)	
VLN_Q1_1. The NHS should continue to provide free healthcare to everyone in the UK										
/LN_Q1_7. The NHS should receive a fair share of any inancial gains made from medical discoveries resulting rom analysis of anonymised NHS patient data										
Unweighted base	2081	218	73	560	1472	208	180	70	458	
Base: All UK Adults	2081	209	67	607	1452	219	171	72	463	
Strongly agree	51%	47%	47%	51%	50%	51%	59%	39%	52%	
Tend to agree	35%	37%	37%	33%	37%	35%	26%	39%	32%	
Neither agree nor disagree	6%	6%	10%	6%	6%	4%	6%	14%	6%	
Tend to disagree	1%	1%	1%	3%	1%	1%	1%	2%	1%	
Strongly disagree	1%	1%	-	1%	1%	3%	-	-	1%	
Don't know	6%	7%	5%	7%	5%	7%	7%	6%	7%	
Net: Agree	86%	85%	84%	83%	87%	86%	85%	78%	84%	
Net: Disagree	2%	2%	1%	3%	2%	4%	1%	2%	3%	

Page 71 of 293

UK Sample: 11th - 12th March 2019

YouGov What the world thinks			Parent/ Guardian									
	Total	Refused	Parent/ guardian (any age)	Not parent/ guardian	4 years and under	5 to 11 years	12 to 16 years	17 to 18 years	18 years and under			
VLN_Q1_1. The NHS should continue to provide free healthcare to everyone in the UK												
VLN_Q1_7. The NHS should receive a fair share of any financial gains made from medical discoveries resulting from analysis of anonymised NHS patient data												
Unweighted base	2081	151	1203	882	189	276	177	77	517			
Base: All UK Adults	2081	166	1160	926	184	271	175	77	511			
Strongly agree	51%	57%	52%	49%	56%	56%	47%	60%	53%			
Tend to agree	35%	23%	34%	35%	26%	27%	35%	27%	30%			
Neither agree nor disagree	6%	9%	7%	6%	10%	10%	5%	6%	8%			
Tend to disagree	1%	2%	1%	1%	1%	1%	1%	1%	1%			
Strongly disagree	1%	1%	1%	1%	-	-	2%	-	1%			
Don't know	6%	9%	5%	7%	7%	7%	10%	4%	7%			
Net: Agree	86%	80%	87%	84%	82%	83%	82%	88%	84%			
Net: Disagree	2%	3%	2%	2%	1%	1%	3%	1%	2%			

Page 72 of 293

UK Sample: 11th - 12th March 2019

YouGov What the world thinks			Social Media/ Messaging service (within the last month)									
	Total	Over 18 years	Facebook	Twitter	LinkedIn	Google+	Pinterest	Instagram	Snapchat			
VLN_Q1_1. The NHS should continue to provide free healthcare to everyone in the UK												
VLN_Q1_7. The NHS should receive a fair share of any financial gains made from medical discoveries resulting from analysis of anonymised NHS patient data												
Unweighted base	2081	753	1399	623	303	177	265	532	250			
Base: All UK Adults	2081	713	1403	637	301	183	265	551	277			
Strongly agree	51%	52%	50%	54%	57%	52%	52%	52%	49%			
Tend to agree	35%	37%	36%	34%	34%	33%	35%	33%	33%			
Neither agree nor disagree	6%	6%	6%	6%	4%	7%	4%	5%	5%			
Tend to disagree	1%	1%	1%	1%	1%	2%	1%	1%	2%			
Strongly disagree	1%	1%	1%	0%	1%	1%	0%	1%	1%			
Don't know	6%	4%	6%	5%	3%	6%	7%	8%	10%			
Net: Agree	86%	89%	86%	88%	91%	85%	87%	85%	82%			
Net: Disagree	2%	2%	2%	1%	2%	2%	2%	2%	3%			

UK Sample: 11th - 12th March 2019

YouGov What the world thinks	Total	Facebook Messenger	WhatsApp	Skype
VLN_Q1_1. The NHS should continue to provide free healthcare to everyone in the UK				
VLN_Q1_7. The NHS should receive a fair share of any financial gains made from medical discoveries resulting from analysis of anonymised NHS patient data				
Unweighted base	2081	1099	1021	193
Base: All UK Adults	2081	1100	1020	193
Strongly agree	51%	51%	52%	57%
Tend to agree	35%	35%	34%	31%
Neither agree nor disagree	6%	6%	5%	6%
Tend to disagree	1%	1%	1%	1%
Strongly disagree	1%	1%	1%	-
Don't know	6%	6%	6%	5%
Net: Agree	86%	86%	86%	88%
Net: Disagree	2%	2%	2%	1%

Page 74 of 293

UK Sample: 11th - 12th March 2019

YouGov What the world thinks		Ge	nder	Age					
	Total	Male	Female	18-24	25-34	35-44	45-54	55+	ABC1
VLN_Q1_1. The NHS should continue to provide free healthcare to everyone in the UK									
VLN_Q1_8. The Government should ensure that both the NHS and UK taxpayers benefit from medical discoveries and financial gains resulting from analysis of anonymised NHS patient data									
Unweighted base	2081	961	1120	170	318	379	367	847	1241
Base: All UK Adults	2081	1009	1072	231	315	364	364	807	1186
Strongly agree	45%	53%	38%	41%	47%	43%	44%	47%	47%
Tend to agree	36%	34%	38%	39%	30%	35%	36%	38%	36%
Neither agree nor disagree	8%	7%	10%	6%	10%	9%	8%	9%	8%
Tend to disagree	2%	1%	2%	1%	2%	1%	2%	1%	1%
Strongly disagree	1%	1%	1%	1%	1%	0%	1%	1%	1%
Don't know	8%	4%	11%	11%	10%	11%	9%	4%	7%
Net: Agree	81%	87%	76%	80%	77%	78%	80%	85%	83%
Net: Disagree	2%	2%	2%	2%	3%	2%	2%	2%	2%

UK Sample: 11th - 12th March 2019

YouGov What the world thinks		Grade	Region								
	Total	C2DE	North	Midlands	East	London	South	England (NET)	Wales		
/LN_Q1_1. The NHS should continue to provide free mealthcare to everyone in the UK											
VLN_Q1_8. The Government should ensure that both the NHS and UK taxpayers benefit from medical discoveries and financial gains resulting from analysis of anonymised NHS patient data											
Unweighted base	2081	840	488	333	191	220	511	1743	96		
Base: All UK Adults	2081	895	485	335	179	273	478	1750	100		
Strongly agree	45%	44%	46%	45%	44%	44%	45%	45%	43%		
Tend to agree	36%	36%	35%	36%	38%	35%	37%	36%	40%		
Neither agree nor disagree	8%	9%	8%	11%	10%	9%	7%	8%	7%		
Tend to disagree	2%	2%	2%	1%	1%	1%	2%	2%	1%		
Strongly disagree	1%	1%	1%	0%	-	-	2%	1%	-		
Don't know	8%	9%	9%	7%	7%	11%	7%	8%	9%		
Net: Agree	81%	80%	81%	81%	82%	79%	82%	81%	84%		
Net: Disagree	2%	3%	3%	1%	1%	1%	4%	2%	1%		

Page 76 of 293

Lexington Comms NHS

UK Sample: 11th - 12th March 2019

YouGov What the world thinks									
	Total	Scotland	Northern Ireland	North East	North West	Yorkshire and the Humber	East Midlands	West Midlands	East of England
VLN_Q1_1. The NHS should continue to provide free healthcare to everyone in the UK									
VLN_Q1_8. The Government should ensure that both the NHS and UK taxpayers benefit from medical discoveries and financial gains resulting from analysis of anonymised NHS patient data									
Unweighted base	2081	184	58	85	213	190	159	174	191
Base: All UK Adults	2081	175	56	85	208	191	162	173	179
Strongly agree	45%	48%	43%	56%	47%	41%	44%	46%	44%
Tend to agree	36%	33%	36%	32%	36%	34%	36%	36%	38%
Neither agree nor disagree	8%	9%	12%	3%	9%	8%	14%	7%	10%
Tend to disagree	2%	2%	2%	1%	1%	2%	-	1%	1%
Strongly disagree	1%	2%	-	-	1%	1%	-	1%	-
Don't know	8%	5%	7%	8%	6%	13%	6%	8%	7%
Net: Agree	81%	82%	80%	88%	83%	76%	80%	83%	82%
Net: Disagree	2%	3%	2%	1%	2%	4%	-	2%	1%

Page 77 of 293

UK Sample: 11th - 12th March 2019

YouGov What the world thinks		overnment Regi	overnment Region							
	Total	London	South East	South West	England (NET)	Wales	Scotland	Northern Ireland	Working full time	
VLN_Q1_1. The NHS should continue to provide free healthcare to everyone in the UK										
VLN_Q1_8. The Government should ensure that both the NHS and UK taxpayers benefit from medical discoveries and financial gains resulting from analysis of anonymised NHS patient data										
Unweighted base	2081	220	298	213	1743	96	184	58	834	
Base: All UK Adults	2081	273	277	202	1750	100	175	56	841	
Strongly agree	45%	44%	48%	42%	45%	43%	48%	43%	47%	
Tend to agree	36%	35%	32%	45%	36%	40%	33%	36%	34%	
Neither agree nor disagree	8%	9%	7%	6%	8%	7%	9%	12%	8%	
Tend to disagree	2%	1%	3%	1%	2%	1%	2%	2%	2%	
Strongly disagree	1%	-	2%	1%	1%	-	2%	-	1%	
Don't know	8%	11%	9%	5%	8%	9%	5%	7%	8%	
Net: Agree	81%	79%	79%	86%	81%	84%	82%	80%	81%	
Net: Disagree	2%	1%	5%	3%	2%	1%	3%	2%	2%	

Page 78 of 293

UK Sample: 11th - 12th March 2019

YouGov What the world thinks		Working status							
	Total	Working part time	ALL WORKERS (NET)	Full time student	Retired	Unemployed	Not working/ Other	Married/ Civil Partnership	Living as married
/LN_Q1_1. The NHS should continue to provide free nealthcare to everyone in the UK									
/LN_Q1_8. The Government should ensure that both the NHS and UK taxpayers benefit from medical discoveries and financial gains resulting from analysis of anonymised NHS patient data									
Unweighted base	2081	302	1136	97	564	83	201	940	263
Base: All UK Adults	2081	306	1146	127	515	88	205	905	262
Strongly agree	45%	42%	46%	39%	47%	47%	41%	43%	46%
Tend to agree	36%	37%	35%	46%	38%	29%	33%	39%	31%
Neither agree nor disagree	8%	7%	8%	4%	9%	12%	11%	8%	11%
Tend to disagree	2%	3%	2%	2%	1%	-	1%	2%	2%
Strongly disagree	1%	1%	1%	1%	0%	-	2%	0%	2%
Don't know	8%	10%	9%	8%	4%	11%	12%	6%	9%
Net: Agree	81%	79%	81%	86%	86%	76%	74%	83%	77%
Net: Disagree	2%	4%	3%	2%	2%	-	3%	2%	3%



YouGov What the world thinks		Marital Status			Children in Household					
	Total	Separated/ Divorced	Widowed	Never Married	0	1	2	3+	ALL WITH CHILDREN IN HOUSEHOLD (NET)	
VLN_Q1_1. The NHS should continue to provide free healthcare to everyone in the UK										
VLN_Q1_8. The Government should ensure that both the NHS and UK taxpayers benefit from medical discoveries and financial gains resulting from analysis of anonymised NHS patient data										
Unweighted base	2081	218	73	560	1472	208	180	70	458	
Base: All UK Adults	2081	209	67	607	1452	219	171	72	463	
Strongly agree	45%	51%	33%	48%	47%	42%	41%	41%	41%	
Tend to agree	36%	30%	48%	35%	36%	40%	34%	35%	37%	
Neither agree nor disagree	8%	7%	16%	6%	8%	8%	8%	11%	9%	
Tend to disagree	2%	1%	-	1%	1%	1%	3%	5%	3%	
Strongly disagree	1%	2%	-	1%	1%	1%	1%	-	1%	
Don't know	8%	9%	3%	10%	7%	7%	12%	7%	9%	
Net: Agree	81%	81%	81%	82%	83%	82%	76%	76%	79%	
Net: Disagree	2%	3%	-	2%	2%	2%	4%	5%	3%	

Page 80 of 293

UK Sample: 11th - 12th March 2019

YouGov What the world thinks			Parent/ Guardian									
	Total	Refused	Parent/ guardian (any age)	Not parent/ guardian	4 years and under	5 to 11 years	12 to 16 years	17 to 18 years	18 years and under			
VLN_Q1_1. The NHS should continue to provide free healthcare to everyone in the UK												
VLN_Q1_8. The Government should ensure that both the NHS and UK taxpayers benefit from medical discoveries and financial gains resulting from analysis of anonymised NHS patient data												
Unweighted base	2081	151	1203	882	189	276	177	77	517			
Base: All UK Adults	2081	166	1160	926	184	271	175	77	511			
Strongly agree	45%	45%	46%	45%	47%	43%	38%	50%	43%			
Tend to agree	36%	32%	36%	36%	32%	33%	40%	32%	35%			
Neither agree nor disagree	8%	11%	8%	8%	8%	10%	8%	8%	9%			
Tend to disagree	2%	1%	2%	1%	3%	3%	3%	4%	3%			
Strongly disagree	1%	1%	0%	1%	0%	1%	-	1%	1%			
Don't know	8%	10%	7%	9%	10%	12%	12%	4%	9%			
Net: Agree	81%	77%	82%	80%	80%	75%	77%	82%	78%			
Net: Disagree	2%	3%	2%	2%	3%	3%	3%	6%	3%			

Page 81 of 293

UK Sample: 11th - 12th March 2019

What the world thinks							Social Media/ Messaging service (within the last month)					
	Total	Over 18 years	Facebook	Twitter	LinkedIn	Google+	Pinterest	Instagram	Snapchat			
VLN_Q1_1. The NHS should continue to provide free healthcare to everyone in the UK												
VLN_Q1_8. The Government should ensure that both the NHS and UK taxpayers benefit from medical discoveries and financial gains resulting from analysis of anonymised NHS patient data												
Unweighted base	2081	753	1399	623	303	177	265	532	250			
Base: All UK Adults	2081	713	1403	637	301	183	265	551	277			
Strongly agree	45%	48%	45%	47%	53%	49%	45%	43%	38%			
Tend to agree	36%	38%	37%	37%	35%	32%	32%	37%	38%			
Neither agree nor disagree	8%	8%	8%	6%	6%	9%	9%	6%	7%			
Tend to disagree	2%	1%	2%	1%	1%	2%	3%	1%	2%			
Strongly disagree	1%	1%	1%	1%	1%	1%	1%	1%	1%			
Don't know	8%	4%	8%	7%	5%	8%	9%	12%	14%			
Net: Agree	81%	85%	82%	84%	88%	81%	78%	80%	76%			
Net: Disagree	2%	2%	2%	3%	2%	2%	4%	2%	3%			

Page 82 of 293

UK Sample: 11th - 12th March 2019

YouGov What the world thinks	Total	Facebook Messenger	WhatsApp	Skype
VLN_Q1_1. The NHS should continue to provide free nealthcare to everyone in the UK				
VLN_Q1_8. The Government should ensure that both the NHS and UK taxpayers benefit from medical discoveries and financial gains resulting from analysis of anonymised NHS patient data				
Unweighted base	2081	1099	1021	193
Base: All UK Adults	2081	1100	1020	193
Strongly agree	45%	44%	46%	53%
Tend to agree	36%	38%	34%	34%
	8%	8%	8%	
Neither agree nor disagree	078			7%
Neither agree nor disagree Tend to disagree	2%	2%	2%	7% 0%
0 0		2% 1%	2% 0%	
Tend to disagree	2%			0%
Tend to disagree Strongly disagree	2% 1%	1%	0%	0% 1%

Page 83 of 293



YouGov° What the world thinks		Gei	nder	Age					
	Total	Male	Female	18-24	25-34	35-44	45-54	55+	ABC1
VLN_Q1_1. The NHS should continue to provide free healthcare to everyone in the UK									
VLN_Q1_9. I would be happy for the analysis of anonymised NHS patient data to be undertaken by a multinational 'big tech' company who do not pay tax in the UK									
Unweighted base	2081	961	1120	170	318	379	367	847	1241
Base: All UK Adults	2081	1009	1072	231	315	364	364	807	1186
Strongly agree	3%	4%	3%	3%	7%	5%	2%	2%	3%
Tend to agree	7%	9%	6%	11%	9%	9%	5%	5%	7%
Neither agree nor disagree	11%	10%	12%	8%	12%	13%	14%	9%	10%
Tend to disagree	22%	21%	23%	21%	19%	17%	24%	25%	22%
Strongly disagree	48%	50%	46%	40%	41%	45%	47%	54%	49%
Don't know	9%	7%	11%	17%	11%	10%	8%	6%	8%
Net: Agree	11%	13%	8%	14%	17%	15%	7%	7%	11%
Net: Disagree	70%	71%	69%	61%	60%	62%	70%	79%	71%

Page 84 of 293



YouGov What the world thinks		Grade	ade Region									
	Total	C2DE	North	Midlands	East	London	South	England (NET)	Wales			
VLN_Q1_1. The NHS should continue to provide free healthcare to everyone in the UK												
VLN_Q1_9. I would be happy for the analysis of anonymised NHS patient data to be undertaken by a multinational 'big tech' company who do not pay tax in the UK												
Unweighted base	2081	840	488	333	191	220	511	1743	96			
Base: All UK Adults	2081	895	485	335	179	273	478	1750	100			
Strongly agree	3%	3%	4%	3%	3%	4%	4%	4%	1%			
Tend to agree	7%	7%	8%	5%	6%	8%	8%	7%	7%			
Neither agree nor disagree	11%	12%	10%	12%	10%	14%	10%	11%	11%			
Tend to disagree	22%	22%	21%	24%	27%	17%	24%	22%	19%			
Strongly disagree	48%	46%	47%	47%	48%	44%	45%	46%	60%			
Don't know	9%	11%	9%	8%	7%	14%	9%	9%	3%			
Net: Agree	11%	10%	13%	9%	8%	12%	12%	11%	7%			
Net: Disagree	70%	67%	68%	71%	75%	60%	69%	68%	79%			

Page 85 of 293



YouGov° What the world thinks									
	Total	Scotland	Northern Ireland	North East	North West	Yorkshire and the Humber	East Midlands	West Midlands	East of England
VLN_Q1_1. The NHS should continue to provide free healthcare to everyone in the UK									
VLN_Q1_9. I would be happy for the analysis of anonymised NHS patient data to be undertaken by a multinational 'big tech' company who do not pay tax in the UK									
Unweighted base	2081	184	58	85	213	190	159	174	191
Base: All UK Adults	2081	175	56	85	208	191	162	173	179
Strongly agree	3%	2%	2%	4%	4%	4%	3%	4%	3%
Tend to agree	7%	4%	8%	8%	8%	8%	6%	5%	6%
Neither agree nor disagree	11%	9%	11%	12%	11%	9%	14%	10%	10%
Tend to disagree	22%	19%	22%	17%	25%	20%	25%	24%	27%
Strongly disagree	48%	57%	51%	50%	45%	48%	46%	48%	48%
Don't know	9%	9%	7%	9%	7%	11%	6%	9%	7%
Net: Agree	11%	6%	9%	12%	13%	13%	9%	8%	8%
Net: Disagree	70%	76%	73%	67%	70%	67%	71%	72%	75%

Page 86 of 293



YouGov What the world thinks		overnment Regi	overnment Region								
	Total	London	South East	South West	England (NET)	Wales	Scotland	Northern Ireland	Working full time		
VLN_Q1_1. The NHS should continue to provide free healthcare to everyone in the UK											
VLN_Q1_9. I would be happy for the analysis of anonymised NHS patient data to be undertaken by a multinational 'big tech' company who do not pay tax in the UK											
Unweighted base	2081	220	298	213	1743	96	184	58	834		
Base: All UK Adults	2081	273	277	202	1750	100	175	56	841		
Strongly agree	3%	4%	4%	3%	4%	1%	2%	2%	4%		
Tend to agree	7%	8%	7%	9%	7%	7%	4%	8%	9%		
Neither agree nor disagree	11%	14%	11%	9%	11%	11%	9%	11%	11%		
Tend to disagree	22%	17%	23%	25%	22%	19%	19%	22%	20%		
Strongly disagree	48%	44%	46%	44%	46%	60%	57%	51%	48%		
Don't know	9%	14%	9%	10%	9%	3%	9%	7%	7%		
Net: Agree	11%	12%	12%	12%	11%	7%	6%	9%	13%		
Net: Disagree	70%	60%	69%	69%	68%	79%	76%	73%	68%		

Page 87 of 293



YouGov What the world thinks									
	Total	Working part time	ALL WORKERS (NET)	Full time student	Retired	Unemployed	Not working/ Other	Married/ Civil Partnership	Living as married
VLN_Q1_1. The NHS should continue to provide free healthcare to everyone in the UK									
VLN_Q1_9. I would be happy for the analysis of anonymised NHS patient data to be undertaken by a multinational 'big tech' company who do not pay tax in the UK									
Unweighted base	2081	302	1136	97	564	83	201	940	263
Base: All UK Adults	2081	306	1146	127	515	88	205	905	262
Strongly agree	3%	3%	4%	1%	2%	8%	3%	4%	2%
Tend to agree	7%	6%	8%	11%	5%	12%	2%	8%	7%
Neither agree nor disagree	11%	16%	12%	7%	9%	11%	10%	10%	12%
Tend to disagree	22%	23%	21%	22%	27%	9%	20%	24%	19%
Strongly disagree	48%	40%	45%	45%	52%	45%	53%	46%	50%
Don't know	9%	12%	9%	15%	6%	16%	12%	8%	11%
Net: Agree	11%	9%	12%	12%	7%	19%	5%	12%	9%
Net: Disagree	70%	63%	67%	66%	79%	54%	73%	70%	68%

Page 88 of 293



YouGov What the world thinks	Marital Status					Children in Household						
	Total	Separated/ Divorced	Widowed	Never Married	0	1	2	3+	ALL WITH CHILDREN IN HOUSEHOLD (NET)			
VLN_Q1_1. The NHS should continue to provide free healthcare to everyone in the UK												
VLN_Q1_9. I would be happy for the analysis of anonymised NHS patient data to be undertaken by a multinational 'big tech' company who do not pay tax in the UK												
Unweighted base	2081	218	73	560	1472	208	180	70	458			
Base: All UK Adults	2081	209	67	607	1452	219	171	72	463			
Strongly agree	3%	4%	-	4%	3%	3%	4%	10%	4%			
Tend to agree	7%	3%	5%	7%	6%	7%	11%	14%	10%			
Neither agree nor disagree	11%	11%	19%	10%	10%	17%	11%	12%	14%			
Tend to disagree	22%	19%	21%	22%	22%	26%	19%	23%	23%			
Strongly disagree	48%	56%	45%	47%	50%	40%	43%	27%	39%			
Don't know	9%	7%	9%	10%	8%	8%	13%	13%	10%			
Net: Agree	11%	7%	5%	11%	9%	10%	15%	25%	14%			
Net: Disagree	70%	75%	67%	69%	73%	66%	62%	50%	62%			

Page 89 of 293



YouGov What the world thinks						Parent/	Guardian		
	Total	Refused	Parent/ guardian (any age)	Not parent/ guardian	4 years and under	5 to 11 years	12 to 16 years	17 to 18 years	18 years and under
VLN_Q1_1. The NHS should continue to provide free healthcare to everyone in the UK									
VLN_Q1_9. I would be happy for the analysis of anonymised NHS patient data to be undertaken by a multinational 'big tech' company who do not pay tax in the UK									
Unweighted base	2081	151	1203	882	189	276	177	77	517
Base: All UK Adults	2081	166	1160	926	184	271	175	77	511
Strongly agree	3%	5%	3%	3%	7%	6%	3%	2%	5%
Tend to agree	7%	9%	7%	8%	15%	10%	12%	8%	9%
Neither agree nor disagree	11%	13%	11%	10%	15%	14%	10%	10%	14%
Tend to disagree	22%	16%	23%	21%	19%	17%	22%	27%	21%
Strongly disagree	48%	46%	47%	48%	34%	42%	39%	50%	40%
Don't know	9%	10%	8%	10%	9%	12%	14%	4%	11%
Net: Agree	11%	14%	10%	11%	22%	16%	15%	9%	14%
Net: Disagree	70%	63%	71%	69%	54%	59%	61%	76%	61%

Page 90 of 293



YouGov What the world thinks	Total					Social Media	a/ Messaging se	ervice (within the	last month)
	Total	Over 18 years	Facebook	Twitter	LinkedIn	Google+	Pinterest	Instagram	Snapchat
VLN_Q1_1. The NHS should continue to provide free healthcare to everyone in the UK									
VLN_Q1_9. I would be happy for the analysis of anonymised NHS patient data to be undertaken by a multinational 'big tech' company who do not pay tax in the UK									
Unweighted base	2081	753	1399	623	303	177	265	532	250
Base: All UK Adults	2081	713	1403	637	301	183	265	551	277
Strongly agree	3%	2%	3%	3%	6%	5%	3%	4%	5%
Tend to agree	7%	5%	7%	8%	6%	7%	5%	9%	11%
Neither agree nor disagree	11%	9%	11%	9%	10%	13%	10%	10%	9%
Tend to disagree	22%	25%	22%	21%	24%	23%	22%	21%	21%
Strongly disagree	48%	53%	47%	51%	48%	46%	51%	44%	39%
Don't know	9%	6%	10%	8%	7%	5%	9%	12%	14%
Net: Agree	11%	7%	10%	12%	11%	12%	8%	13%	16%
Net: Disagree	70%	78%	69%	71%	72%	70%	73%	65%	61%

Page 91 of 293

UK Sample: 11th - 12th March 2019

What the world thinks				
	Total	Facebook Messenger	WhatsApp	Skype
/LN_Q1_1. The NHS should continue to provide free healthcare to everyone in the UK				
/LN_Q1_9. I would be happy for the analysis of monymised NHS patient data to be undertaken by a nultinational 'big tech' company who do not pay tax in the JK				
Unweighted base	2081	1099	1021	193
Base: All UK Adults	2081	1100	1020	193
Strongly agree	3%	3%	4%	2%
Tend to agree	7%	8%	7%	7%
Neither agree nor disagree	11%	10%	11%	13%
Tend to disagree	22%	23%	21%	24%
Strongly disagree	48%	47%	46%	48%
Don't know	9%	10%	11%	6%
Net: Agree	11%	11%	11%	9%

Page 92 of 293

UK Sample: 11th - 12th March 2019

YouGov [®] What the world thinks		Ge	nder	Age					Soci	
	Total	Male	Female	18-24	25-34	35-44	45-54	55+	ABC1	
LN_Q1_1. The NHS should continue to provide free ealthcare to everyone in the UK										
/LN_Q1_10. Multinational 'big tech' companies can be rusted to handle anonymised NHS patient data in a confidential manner										
Unweighted base	2081	961	1120	170	318	379	367	847	1241	
Base: All UK Adults	2081	1009	1072	231	315	364	364	807	1186	
Strongly agree	3%	4%	3%	5%	6%	4%	4%	2%	4%	
Tend to agree	9%	11%	8%	11%	14%	11%	7%	8%	10%	
Neither agree nor disagree	20%	18%	22%	20%	19%	21%	23%	19%	19%	
Tend to disagree	27%	29%	26%	28%	27%	25%	26%	29%	28%	
Strongly disagree	30%	33%	27%	20%	23%	29%	30%	35%	31%	
Don't know	10%	6%	14%	16%	10%	10%	12%	7%	8%	
Net: Agree	13%	15%	11%	15%	20%	15%	10%	9%	14%	
Net: Disagree	57%	62%	53%	49%	50%	54%	55%	65%	59%	

Page 93 of 293

UK Sample: 11th - 12th March 2019

YouGov What the world thinks		Grade					Region		
	Total	C2DE	North	Midlands	East	London	South	England (NET)	Wales
/LN_Q1_1. The NHS should continue to provide free nealthcare to everyone in the UK									
/LN_Q1_10. Multinational 'big tech' companies can be rusted to handle anonymised NHS patient data in a confidential manner									
Unweighted base	2081	840	488	333	191	220	511	1743	96
Base: All UK Adults	2081	895	485	335	179	273	478	1750	100
Strongly agree	3%	3%	4%	4%	3%	6%	3%	4%	2%
Tend to agree	9%	8%	10%	9%	4%	10%	11%	10%	9%
Neither agree nor disagree	20%	22%	16%	23%	22%	24%	22%	21%	17%
Tend to disagree	27%	27%	27%	27%	31%	20%	28%	27%	31%
Strongly disagree	30%	29%	32%	26%	31%	28%	27%	29%	36%
Don't know	10%	12%	11%	11%	9%	12%	8%	10%	6%
Net: Agree	13%	11%	14%	13%	7%	16%	14%	13%	10%
Net: Disagree	57%	55%	59%	53%	62%	48%	55%	56%	67%

Page 94 of 293



YouGov What the world thinks										
	Total	Scotland	Northern Ireland	North East	North West	Yorkshire and the Humber	East Midlands	West Midlands	East of England	
VLN_Q1_1. The NHS should continue to provide free healthcare to everyone in the UK										
VLN_Q1_10. Multinational 'big tech' companies can be rusted to handle anonymised NHS patient data in a confidential manner										
Unweighted base	2081	184	58	85	213	190	159	174	191	
Base: All UK Adults	2081	175	56	85	208	191	162	173	179	
Strongly agree	3%	2%	3%	7%	4%	2%	4%	3%	3%	
Tend to agree	9%	6%	8%	9%	10%	11%	11%	8%	4%	
Neither agree nor disagree	20%	16%	15%	12%	18%	16%	26%	21%	22%	
Tend to disagree	27%	31%	31%	22%	33%	24%	25%	29%	31%	
Strongly disagree	30%	34%	37%	36%	27%	34%	24%	28%	31%	
Don't know	10%	10%	6%	13%	8%	13%	10%	12%	9%	
Net: Agree	13%	9%	11%	16%	13%	14%	15%	10%	7%	
Net: Disagree	57%	65%	68%	59%	60%	58%	49%	57%	62%	

Page 95 of 293

UK Sample: 11th - 12th March 2019

YouGov What the world thinks		overnment Region									
	Total	London	South East	South West	England (NET)	Wales	Scotland	Northern Ireland	Working full time		
VLN_Q1_1. The NHS should continue to provide free healthcare to everyone in the UK											
VLN_Q1_10. Multinational 'big tech' companies can be trusted to handle anonymised NHS patient data in a confidential manner											
Unweighted base	2081	220	298	213	1743	96	184	58	834		
Base: All UK Adults	2081	273	277	202	1750	100	175	56	841		
Strongly agree	3%	6%	3%	3%	4%	2%	2%	3%	4%		
Tend to agree	9%	10%	10%	12%	10%	9%	6%	8%	11%		
Neither agree nor disagree	20%	24%	20%	25%	21%	17%	16%	15%	21%		
Tend to disagree	27%	20%	31%	25%	27%	31%	31%	31%	27%		
Strongly disagree	30%	28%	28%	26%	29%	36%	34%	37%	28%		
Don't know	10%	12%	8%	9%	10%	6%	10%	6%	9%		
Net: Agree	13%	16%	14%	15%	13%	10%	9%	11%	15%		
Net: Disagree	57%	48%	59%	51%	56%	67%	65%	68%	55%		

Page 96 of 293

Lexington Comms NHS

UK Sample: 11th - 12th March 2019

YouGov What the world thinks Working status Total ALL Married/ Civil Working part Full time Not working/ Living as WORKERS Retired Unemployed student Other time Partnership married (NET) VLN_Q1_1. The NHS should continue to provide free healthcare to everyone in the UK VLN_Q1_10. Multinational 'big tech' companies can be trusted to handle anonymised NHS patient data in a confidential manner Unweighted base 2081 302 1136 97 564 83 201 940 263 Base: All UK Adults 2081 306 1146 127 515 88 205 905 262 Strongly agree 3% 3% 4% 4% 2% 8% 2% 3% 2% 10% Tend to agree 9% 10% 11% 14% 7% 6% 7% 10% Neither agree nor disagree 20% 22% 21% 19% 20% 15% 19% 24% 17% Tend to disagree 27% 26% 27% 29% 31% 26% 23% 27% 33% Strongly disagree 30% 27% 28% 20% 34% 30% 33% 27% 31% Don't know 10% 6% 15% 7% 10% 12% 13% 14% 9% 12% Net: Agree 13% 13% 15% 18% 9% 14% 9% 13% Net: Disagree 56% 57% 53% 54% 50% 66% 56% 54% 64%

Page 97 of 293



YouGov What the world thinks		Marital Status			Children in Household					
	Total	Separated/ Divorced	Widowed	Never Married	0	1	2	3+	ALL WITH CHILDREN IN HOUSEHOLD (NET)	
VLN_Q1_1. The NHS should continue to provide free healthcare to everyone in the UK										
VLN_Q1_10. Multinational 'big tech' companies can be trusted to handle anonymised NHS patient data in a confidential manner										
Unweighted base	2081	218	73	560	1472	208	180	70	458	
Base: All UK Adults	2081	209	67	607	1452	219	171	72	463	
Strongly agree	3%	3%	-	6%	3%	4%	3%	6%	4%	
Tend to agree	9%	6%	8%	9%	8%	10%	15%	11%	12%	
Neither agree nor disagree	20%	17%	29%	16%	20%	24%	22%	22%	23%	
Tend to disagree	27%	27%	23%	26%	28%	25%	28%	27%	27%	
Strongly disagree	30%	36%	33%	31%	32%	23%	22%	21%	22%	
Don't know	10%	11%	7%	12%	9%	13%	10%	12%	12%	
Net: Agree	13%	10%	8%	15%	11%	14%	18%	17%	16%	
Net: Disagree	57%	63%	56%	57%	60%	48%	50%	48%	49%	

Page 98 of 293



YouGov What the world thinks			Parent/ Guardian									
	Total	Refused	Parent/ guardian (any age)	Not parent/ guardian	4 years and under	5 to 11 years	12 to 16 years	17 to 18 years	18 years and under			
VLN_Q1_1. The NHS should continue to provide free healthcare to everyone in the UK												
VLN_Q1_10. Multinational 'big tech' companies can be trusted to handle anonymised NHS patient data in a confidential manner												
Unweighted base	2081	151	1203	882	189	276	177	77	517			
Base: All UK Adults	2081	166	1160	926	184	271	175	77	511			
Strongly agree	3%	8%	3%	4%	8%	4%	3%	3%	4%			
Tend to agree	9%	9%	9%	9%	10%	12%	12%	14%	12%			
Neither agree nor disagree	20%	17%	22%	18%	23%	23%	21%	22%	22%			
Tend to disagree	27%	24%	27%	28%	27%	25%	22%	21%	27%			
Strongly disagree	30%	32%	30%	29%	22%	25%	28%	31%	24%			
Don't know	10%	10%	9%	11%	10%	11%	15%	9%	11%			
Net: Agree	13%	17%	12%	14%	18%	16%	15%	17%	16%			
Net: Disagree	57%	56%	57%	57%	50%	50%	50%	52%	51%			

Page 99 of 293

UK Sample: 11th - 12th March 2019

YouGov What the world thinks			Social Media/ Messaging service (within the last month)								
	Total	Over 18 years	Facebook	Twitter	LinkedIn	Google+	Pinterest	Instagram	Snapchat		
VLN_Q1_1. The NHS should continue to provide free healthcare to everyone in the UK											
VLN_Q1_10. Multinational 'big tech' companies can be trusted to handle anonymised NHS patient data in a confidential manner											
Unweighted base	2081	753	1399	623	303	177	265	532	250		
Base: All UK Adults	2081	713	1403	637	301	183	265	551	277		
Strongly agree	3%	2%	3%	4%	5%	7%	3%	4%	4%		
Tend to agree	9%	7%	10%	9%	11%	10%	9%	9%	14%		
Neither agree nor disagree	20%	21%	20%	19%	21%	22%	19%	21%	19%		
Tend to disagree	27%	28%	28%	29%	26%	25%	26%	29%	26%		
Strongly disagree	30%	35%	28%	30%	27%	28%	33%	25%	19%		
Don't know	10%	8%	11%	9%	9%	7%	10%	13%	18%		
Net: Agree	13%	9%	13%	13%	17%	17%	12%	13%	18%		
Net: Disagree	57%	63%	56%	59%	53%	54%	58%	54%	45%		

Page 100 of 293

UK Sample: 11th - 12th March 2019

YouGov What the world thinks	Total	Facebook Messenger	WhatsApp	Skype
VLN_Q1_1. The NHS should continue to provide free healthcare to everyone in the UK				
VLN_Q1_10. Multinational 'big tech' companies can be trusted to handle anonymised NHS patient data in a confidential manner				
Unweighted base	2081	1099	1021	193
Base: All UK Adults	2081	1100	1020	193
Strongly agree	3%	3%	3%	4%
Tend to agree	9%	11%	10%	10%
Neither agree nor disagree	20%	20%	21%	19%
Tend to disagree	27%	29%	28%	28%
Strongly disagree	30%	27%	27%	28%
Don't know	10%	10%	11%	10%
Net: Agree	13%	14%	13%	14%
Net: Disagree	57%	56%	55%	57%

Page 101 of 293

UK Sample: 11th - 12th March 2019

YouGov [®] What the world thinks	Tatal	Ge	nder		Socia				
	Total	Male	Female	18-24	25-34	35-44	45-54	55+	ABC1
VLN_Q1_1. The NHS should continue to provide free healthcare to everyone in the UK									
VLN_Q1_11. I do not support anonymised UK patient data being analysed in countries which may have different laws governing data security and confidentiality to the UK									
Unweighted base	2081	961	1120	170	318	379	367	847	1241
Base: All UK Adults	2081	1009	1072	231	315	364	364	807	1186
Strongly agree	41%	43%	39%	29%	37%	39%	40%	48%	41%
Tend to agree	28%	28%	29%	28%	28%	28%	31%	28%	30%
Neither agree nor disagree	11%	11%	11%	16%	13%	11%	9%	10%	11%
Tend to disagree	6%	7%	6%	10%	7%	7%	7%	4%	6%
Strongly disagree	4%	4%	4%	1%	3%	4%	3%	5%	4%
Don't know	9%	7%	12%	15%	12%	12%	11%	5%	8%
Net: Agree	69%	71%	68%	57%	65%	67%	71%	75%	71%
Net: Disagree	10%	11%	9%	11%	10%	11%	10%	9%	10%

Page 102 of 293

UK Sample: 11th - 12th March 2019

YouGov What the world thinks		Grade					Region				
	Total	C2DE	North	Midlands	East	London	South	England (NET)	Wales		
VLN_Q1_1. The NHS should continue to provide free healthcare to everyone in the UK											
VLN_Q1_11. I do not support anonymised UK patient data being analysed in countries which may have different laws governing data security and confidentiality to the UK											
Unweighted base	2081	840	488	333	191	220	511	1743	96		
Base: All UK Adults	2081	895	485	335	179	273	478	1750	100		
Strongly agree	41%	41%	41%	38%	37%	34%	44%	40%	51%		
Tend to agree	28%	26%	25%	31%	28%	30%	30%	29%	19%		
Neither agree nor disagree	11%	12%	13%	11%	12%	13%	10%	12%	13%		
Tend to disagree	6%	6%	6%	8%	6%	7%	6%	6%	8%		
Strongly disagree	4%	4%	6%	3%	7%	2%	2%	4%	3%		
Don't know	9%	11%	10%	9%	11%	14%	8%	10%	6%		
Net: Agree	69%	67%	66%	69%	65%	64%	74%	68%	70%		
Net: Disagree	10%	10%	11%	11%	12%	10%	8%	10%	11%		

Page 103 of 293

UK Sample: 11th - 12th March 2019

YouGov What the world thinks	Total										
		Scotland	Northern Ireland	North East	North West	Yorkshire and the Humber	East Midlands	West Midlands	East of England		
VLN_Q1_1. The NHS should continue to provide free healthcare to everyone in the UK											
VLN_Q1_11. I do not support anonymised UK patient data being analysed in countries which may have different laws governing data security and confidentiality to the UK											
Unweighted base	2081	184	58	85	213	190	159	174	191		
Base: All UK Adults	2081	175	56	85	208	191	162	173	179		
Strongly agree	41%	46%	49%	47%	36%	43%	39%	36%	37%		
Tend to agree	28%	30%	33%	26%	30%	19%	29%	34%	28%		
Neither agree nor disagree	11%	6%	9%	11%	14%	13%	12%	10%	12%		
Tend to disagree	6%	4%	2%	3%	8%	5%	10%	6%	6%		
Strongly disagree	4%	5%	3%	4%	6%	6%	2%	4%	7%		
Don't know	9%	10%	5%	9%	6%	14%	7%	11%	11%		
Net: Agree	69%	76%	82%	73%	66%	63%	68%	70%	65%		
Net: Disagree	10%	8%	5%	7%	14%	10%	12%	10%	12%		

Page 104 of 293

UK Sample: 11th - 12th March 2019



YouGov What the world thinks		overnment Region								
	Total	London	South East	South West	England (NET)	Wales	Scotland	Northern Ireland	Working full time	
VLN_Q1_1. The NHS should continue to provide free healthcare to everyone in the UK										
VLN_Q1_11. I do not support anonymised UK patient data being analysed in countries which may have different laws governing data security and confidentiality to the UK										
Unweighted base	2081	220	298	213	1743	96	184	58	834	
Base: All UK Adults	2081	273	277	202	1750	100	175	56	841	
Strongly agree	41%	34%	46%	41%	40%	51%	46%	49%	40%	
Tend to agree	28%	30%	29%	30%	29%	19%	30%	33%	30%	
Neither agree nor disagree	11%	13%	11%	10%	12%	13%	6%	9%	11%	
Tend to disagree	6%	7%	4%	8%	6%	8%	4%	2%	6%	
Strongly disagree	4%	2%	2%	3%	4%	3%	5%	3%	4%	
Don't know	9%	14%	7%	8%	10%	6%	10%	5%	8%	
Net: Agree	69%	64%	76%	71%	68%	70%	76%	82%	71%	

11%

10%

11%

8%

5%

10%

10%

Net: Disagree

10%

6%

Page 105 of 293

UK Sample: 11th - 12th March 2019



YouGov What the world thinks			Working status							
	Total	Working part time	ALL WORKERS (NET)	Full time student	Retired	Unemployed	Not working/ Other	Married/ Civil Partnership	Living as married	
VLN_Q1_1. The NHS should continue to provide free healthcare to everyone in the UK										
VLN_Q1_11. I do not support anonymised UK patient data being analysed in countries which may have different laws governing data security and confidentiality to the UK										
Unweighted base	2081	302	1136	97	564	83	201	940	263	
Base: All UK Adults	2081	306	1146	127	515	88	205	905	262	
Strongly agree	41%	38%	40%	27%	47%	41%	41%	41%	41%	
Tend to agree	28%	24%	29%	31%	30%	19%	25%	29%	28%	
Neither agree nor disagree	11%	16%	12%	17%	8%	10%	8%	11%	11%	
Tend to disagree	6%	6%	6%	8%	5%	11%	6%	6%	7%	
Strongly disagree	4%	1%	3%	2%	5%	3%	5%	4%	4%	
Don't know	9%	15%	10%	15%	4%	16%	14%	8%	10%	
Net: Agree	69%	62%	68%	58%	77%	59%	67%	70%	69%	
Net: Disagree	10%	8%	9%	10%	10%	14%	11%	10%	11%	

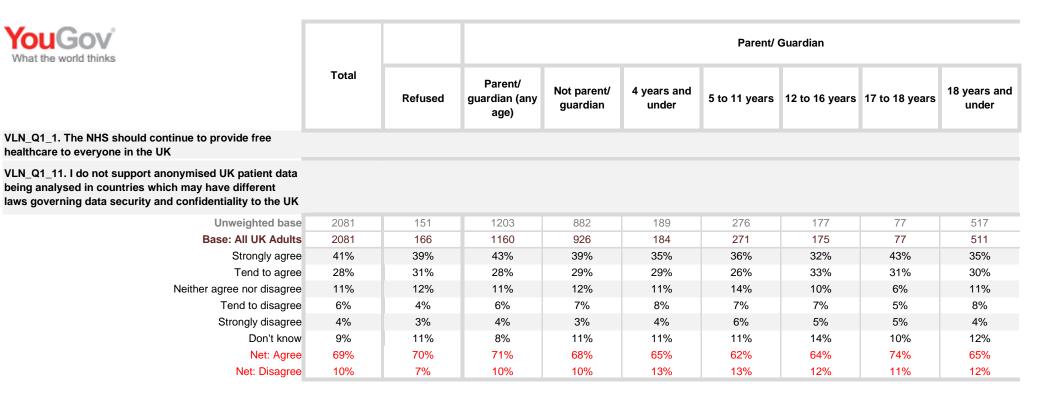
Page 106 of 293



YouGov What the world thinks		Marital Status			Children in Household					
	Total	Separated/ Divorced	Widowed	Never Married	0	1	2	3+	ALL WITH CHILDREN IN HOUSEHOLD (NET)	
VLN_Q1_1. The NHS should continue to provide free healthcare to everyone in the UK										
VLN_Q1_11. I do not support anonymised UK patient data being analysed in countries which may have different laws governing data security and confidentiality to the UK										
Unweighted base	2081	218	73	560	1472	208	180	70	458	
Base: All UK Adults	2081	209	67	607	1452	219	171	72	463	
Strongly agree	41%	49%	39%	38%	44%	31%	35%	28%	32%	
Tend to agree	28%	24%	36%	29%	27%	35%	24%	37%	31%	
Neither agree nor disagree	11%	9%	12%	12%	11%	10%	12%	14%	11%	
Tend to disagree	6%	5%	7%	7%	6%	11%	6%	7%	9%	
Strongly disagree	4%	5%	2%	3%	4%	2%	7%	3%	4%	
Don't know	9%	9%	4%	12%	8%	11%	14%	12%	12%	
Net: Agree	69%	72%	75%	67%	71%	66%	60%	65%	63%	
Net: Disagree	10%	9%	9%	9%	9%	13%	14%	10%	13%	

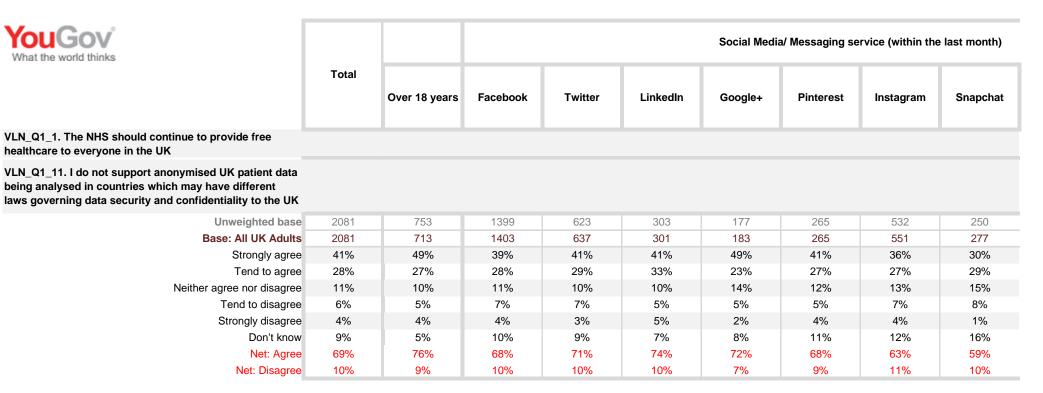
Page 107 of 293

UK Sample: 11th - 12th March 2019



Page 108 of 293

UK Sample: 11th - 12th March 2019



Page 109 of 293

YouGov What the world thinks

UK Sample: 11th - 12th March 2019



VLN_Q1_1. The NHS should continue to provide free healthcare to everyone in the UK

VLN_Q1_11. I do not support anonymised UK patient data being analysed in countries which may have different laws governing data security and confidentiality to the UK

Unweighted base	2081	1099	1021	193
Base: All UK Adults	2081	1100	1020	193
Strongly agree	41%	38%	38%	45%
Tend to agree	28%	29%	29%	26%
Neither agree nor disagree	11%	11%	11%	16%
Tend to disagree	6%	7%	7%	4%
Strongly disagree	4%	4%	4%	3%
Don't know	9%	11%	11%	5%
Net: Agree	69%	67%	67%	71%
Net: Disagree	10%	11%	11%	8%

Page 110 of 293



YouGov [®] What the world thinks	Gender			Age					
	Total	Male	Female	18-24	25-34	35-44	45-54	55+	ABC1
LN_Q1_1. The NHS should continue to provide free ealthcare to everyone in the UK									
LN_Q1_12. I would prefer UK patient data to only be nalysed by organisations such as universities and ompanies, regulated and residing in the UK									
Unweighted base	2081	961	1120	170	318	379	367	847	1241
Base: All UK Adults	2081	1009	1072	231	315	364	364	807	1186
Strongly agree	36%	38%	33%	27%	35%	34%	38%	38%	37%
Tend to agree	36%	34%	37%	43%	33%	33%	32%	37%	37%
Neither agree nor disagree	14%	13%	15%	12%	14%	14%	14%	14%	13%
Tend to disagree	4%	5%	4%	3%	6%	5%	3%	4%	4%
Strongly disagree	2%	3%	1%	3%	3%	2%	3%	2%	2%
Don't know	8%	6%	10%	12%	10%	11%	9%	5%	7%
Net: Agree	71%	73%	70%	70%	67%	68%	71%	75%	74%
Net: Disagree	7%	8%	5%	6%	9%	7%	6%	6%	6%

Page 111 of 293

UK Sample: 11th - 12th March 2019

YouGov What the world thinks		Grade		Region	ion				
	Total	C2DE	North	Midlands	East	London	South	England (NET)	Wales
LN_Q1_1. The NHS should continue to provide free ealthcare to everyone in the UK									
/LN_Q1_12. I would prefer UK patient data to only be nalysed by organisations such as universities and ompanies, regulated and residing in the UK									
Unweighted base	2081	840	488	333	191	220	511	1743	96
Base: All UK Adults	2081	895	485	335	179	273	478	1750	100
Strongly agree	36%	34%	37%	32%	37%	30%	36%	34%	44%
Tend to agree	36%	34%	33%	38%	39%	37%	35%	36%	37%
Neither agree nor disagree	14%	14%	14%	16%	10%	15%	16%	15%	6%
Tend to disagree	4%	5%	4%	4%	4%	4%	4%	4%	6%
Strongly disagree	2%	3%	4%	1%	2%	4%	1%	3%	1%
Don't know	8%	10%	8%	9%	8%	11%	8%	9%	6%
Net: Agree	71%	68%	70%	70%	76%	66%	71%	70%	81%
Net: Disagree	7%	7%	8%	5%	6%	8%	6%	6%	7%

Page 112 of 293



YouGov [®] What the world thinks										
	Total	Scotland	Northern Ireland	North East	North West	Yorkshire and the Humber	East Midlands	West Midlands	East of England	
LN_Q1_1. The NHS should continue to provide free ealthcare to everyone in the UK										
LN_Q1_12. I would prefer UK patient data to only be nalysed by organisations such as universities and ompanies, regulated and residing in the UK										
Unweighted base	2081	184	58	85	213	190	159	174	191	
Base: All UK Adults	2081	175	56	85	208	191	162	173	179	
Strongly agree	36%	43%	39%	46%	36%	34%	31%	33%	37%	
Tend to agree	36%	31%	38%	28%	36%	32%	35%	41%	39%	
Neither agree nor disagree	14%	10%	7%	12%	15%	14%	21%	12%	10%	
Tend to disagree	4%	5%	8%	5%	4%	3%	5%	3%	4%	
Strongly disagree	2%	2%	3%	1%	4%	5%	1%	2%	2%	
Don't know	8%	8%	6%	8%	5%	12%	8%	10%	8%	
Net: Agree	71%	75%	76%	74%	72%	66%	66%	74%	76%	
Net: Disagree	7%	7%	11%	7%	8%	8%	6%	5%	6%	

Page 113 of 293

UK Sample: 11th - 12th March 2019

YouGov What the world thinks		overnment Region							
	Total	London	South East	South West	England (NET)	Wales	Scotland	Northern Ireland	Working full time
VLN_Q1_1. The NHS should continue to provide free healthcare to everyone in the UK									
VLN_Q1_12. I would prefer UK patient data to only be analysed by organisations such as universities and companies, regulated and residing in the UK									
Unweighted base	2081	220	298	213	1743	96	184	58	834
Base: All UK Adults	2081	273	277	202	1750	100	175	56	841
Strongly agree	36%	30%	39%	31%	34%	44%	43%	39%	38%
Tend to agree	36%	37%	33%	38%	36%	37%	31%	38%	34%
Neither agree nor disagree	14%	15%	15%	17%	15%	6%	10%	7%	13%
Tend to disagree	4%	4%	4%	5%	4%	6%	5%	8%	5%
Strongly disagree	2%	4%	2%	1%	3%	1%	2%	3%	2%
Don't know	8%	11%	8%	7%	9%	6%	8%	6%	8%
Net: Agree	71%	66%	72%	69%	70%	81%	75%	76%	72%
Net: Disagree	7%	8%	5%	6%	6%	7%	7%	11%	8%

Page 114 of 293

Lexington Comms NHS

UK Sample: 11th - 12th March 2019

YouGov [®] What the world thinks									
	Total	Working part time	ALL WORKERS (NET)	Full time student	Retired	Unemployed	Not working/ Other	Married/ Civil Partnership	Living as married
/LN_Q1_1. The NHS should continue to provide free nealthcare to everyone in the UK									
VLN_Q1_12. I would prefer UK patient data to only be analysed by organisations such as universities and companies, regulated and residing in the UK									
Unweighted base	2081	302	1136	97	564	83	201	940	263
Base: All UK Adults	2081	306	1146	127	515	88	205	905	262
Strongly agree	36%	35%	37%	29%	36%	36%	32%	35%	37%
Tend to agree	36%	33%	34%	43%	39%	30%	35%	36%	35%
Neither agree nor disagree	14%	14%	13%	12%	14%	16%	16%	15%	11%
Tend to disagree	4%	4%	5%	4%	4%	4%	2%	5%	4%
Strongly disagree	2%	3%	2%	1%	2%	4%	3%	2%	3%
Don't know	8%	12%	9%	10%	5%	10%	12%	7%	11%
Net: Agree	71%	68%	71%	72%	75%	67%	67%	71%	71%
Net: Disagree	7%	6%	7%	6%	6%	8%	5%	7%	7%

Page 115 of 293



YouGov What the world thinks		Marital Status			Children in Household					
	Total	Separated/ Divorced	Widowed	Never Married	0	1	2	3+	ALL WITH CHILDREN IN HOUSEHOLD (NET)	
VLN_Q1_1. The NHS should continue to provide free healthcare to everyone in the UK										
VLN_Q1_12. I would prefer UK patient data to only be analysed by organisations such as universities and companies, regulated and residing in the UK										
Unweighted base	2081	218	73	560	1472	208	180	70	458	
Base: All UK Adults	2081	209	67	607	1452	219	171	72	463	
Strongly agree	36%	41%	30%	36%	37%	35%	34%	20%	32%	
Tend to agree	36%	32%	37%	36%	36%	39%	31%	47%	37%	
Neither agree nor disagree	14%	11%	16%	14%	13%	13%	16%	15%	14%	
Tend to disagree	4%	4%	7%	4%	4%	4%	6%	5%	5%	
Strongly disagree	2%	3%	3%	2%	2%	4%	2%	3%	3%	
Don't know	8%	9%	7%	9%	8%	6%	11%	10%	9%	
Net: Agree	71%	73%	67%	72%	72%	74%	65%	68%	70%	
Net: Disagree	7%	7%	10%	5%	6%	7%	8%	8%	8%	

Page 116 of 293



YouGov [®] What the world thinks		Parent/ Guardian										
	Total	Refused	Parent/ guardian (any age)	Not parent/ guardian	4 years and under	5 to 11 years	12 to 16 years	17 to 18 years	18 years and under			
VLN_Q1_1. The NHS should continue to provide free healthcare to everyone in the UK												
VLN_Q1_12. I would prefer UK patient data to only be analysed by organisations such as universities and companies, regulated and residing in the UK												
Unweighted base	2081	151	1203	882	189	276	177	77	517			
Base: All UK Adults	2081	166	1160	926	184	271	175	77	511			
Strongly agree	36%	38%	37%	34%	34%	34%	37%	51%	38%			
Tend to agree	36%	30%	35%	36%	35%	33%	33%	35%	33%			
Neither agree nor disagree	14%	15%	14%	14%	11%	15%	12%	7%	13%			
Tend to disagree	4%	2%	5%	4%	9%	6%	4%	-	5%			
Strongly disagree	2%	4%	2%	3%	2%	2%	3%	4%	2%			
Don't know	8%	11%	7%	11%	8%	11%	11%	3%	9%			
Net: Agree	71%	68%	73%	70%	69%	67%	69%	86%	71%			
Net: Disagree	7%	6%	7%	6%	11%	7%	7%	4%	7%			

Page 117 of 293

UK Sample: 11th - 12th March 2019

YouGov What the world thinks			Social Media/ Messaging service (within the last mo								
	Total	Over 18 years	Facebook	Twitter	LinkedIn	Google+	Pinterest	Instagram	Snapchat		
VLN_Q1_1. The NHS should continue to provide free healthcare to everyone in the UK											
VLN_Q1_12. I would prefer UK patient data to only be analysed by organisations such as universities and companies, regulated and residing in the UK											
Unweighted base	2081	753	1399	623	303	177	265	532	250		
Base: All UK Adults	2081	713	1403	637	301	183	265	551	277		
Strongly agree	36%	38%	36%	38%	43%	46%	38%	34%	30%		
Tend to agree	36%	37%	36%	38%	35%	31%	39%	36%	39%		
Neither agree nor disagree	14%	14%	14%	11%	11%	13%	10%	14%	13%		
Tend to disagree	4%	5%	4%	3%	5%	4%	3%	3%	3%		
Strongly disagree	2%	2%	2%	3%	2%	1%	2%	3%	2%		
Don't know	8%	5%	9%	8%	5%	5%	8%	10%	14%		
Net: Agree	71%	75%	72%	76%	77%	77%	76%	70%	69%		
Net: Disagree	7%	7%	6%	5%	7%	5%	5%	6%	5%		

Page 118 of 293

UK Sample: 11th - 12th March 2019

YouGov What the world thinks	Total	Facebook Messenger	WhatsApp	Skype
VLN_Q1_1. The NHS should continue to provide free healthcare to everyone in the UK				
VLN_Q1_12. I would prefer UK patient data to only be analysed by organisations such as universities and companies, regulated and residing in the UK				
Unweighted base	2081	1099	1021	193
Base: All UK Adults	2081	1100	1020	193
Strongly agree	36%	36%	35%	43%
Tend to agree	36%	35%	35%	32%
Neither agree nor disagree	14%	14%	14%	15%
Tend to disagree	4%	4%	5%	3%
Strongly disagree	2%	2%	2%	2%
Don't know	8%	9%	9%	6%
Net: Agree	71%	71%	71%	75%
Net: Disagree	7%	6%	7%	5%

Page 119 of 293

UK Sample: 11th - 12th March 2019

YouGov What the world thinks	Gender			Age					
	Total	Male	Female	18-24	25-34	35-44	45-54	55+	ABC1
/LN_Q1_1. The NHS should continue to provide free mealthcare to everyone in the UK									
'LN_Q1_13. I consider NHS patient data to be a national esource and an asset that should benefit UK patients, the IHS and the UK as a whole									
Unweighted base	2081	961	1120	170	318	379	367	847	1241
Base: All UK Adults	2081	1009	1072	231	315	364	364	807	1186
Strongly agree	36%	40%	32%	33%	38%	32%	35%	37%	39%
Tend to agree	38%	38%	38%	42%	32%	37%	37%	39%	35%
Neither agree nor disagree	11%	10%	13%	7%	13%	12%	13%	11%	11%
Tend to disagree	5%	5%	5%	5%	5%	7%	4%	4%	5%
Strongly disagree	2%	2%	2%	1%	2%	2%	2%	2%	2%
Don't know	8%	6%	11%	12%	9%	11%	8%	6%	7%
Net: Agree	73%	77%	70%	75%	70%	68%	72%	77%	74%
Net: Disagree	7%	7%	7%	6%	7%	8%	7%	7%	7%

Page 120 of 293

UK Sample: 11th - 12th March 2019

YouGov What the world thinks		Grade					Region		
	Total	C2DE	North	Midlands	East	London	South	England (NET)	Wales
LN_Q1_1. The NHS should continue to provide free ealthcare to everyone in the UK									
LN_Q1_13. I consider NHS patient data to be a national esource and an asset that should benefit UK patients, the IHS and the UK as a whole									
Unweighted base	2081	840	488	333	191	220	511	1743	96
Base: All UK Adults	2081	895	485	335	179	273	478	1750	100
Strongly agree	36%	32%	37%	33%	31%	35%	37%	35%	38%
Tend to agree	38%	41%	37%	40%	42%	35%	37%	38%	37%
Neither agree nor disagree	11%	11%	12%	11%	13%	12%	11%	12%	6%
Tend to disagree	5%	5%	5%	3%	6%	5%	4%	5%	7%
Strongly disagree	2%	2%	3%	2%	1%	2%	1%	2%	6%
Don't know	8%	10%	7%	12%	7%	11%	8%	9%	6%
Net: Agree	73%	72%	74%	73%	72%	70%	75%	73%	75%
Net: Disagree	7%	7%	8%	4%	8%	7%	6%	6%	13%

Page 121 of 293

UK Sample: 11th - 12th March 2019

YouGov What the world thinks									G
	Total	Scotland	Northern Ireland	North East	North West	Yorkshire and the Humber	East Midlands	West Midlands	East of England
VLN_Q1_1. The NHS should continue to provide free healthcare to everyone in the UK									
VLN_Q1_13. I consider NHS patient data to be a national resource and an asset that should benefit UK patients, the NHS and the UK as a whole									
Unweighted base	2081	184	58	85	213	190	159	174	191
Base: All UK Adults	2081	175	56	85	208	191	162	173	179
Strongly agree	36%	38%	33%	52%	34%	34%	31%	34%	31%
Tend to agree	38%	35%	44%	32%	36%	39%	46%	35%	42%
Neither agree nor disagree	11%	11%	12%	6%	15%	11%	12%	10%	13%
Tend to disagree	5%	8%	8%	2%	6%	6%	3%	2%	6%
Strongly disagree	2%	2%	-	1%	3%	2%	1%	3%	1%
Don't know	8%	6%	3%	7%	5%	8%	6%	16%	7%
Net: Agree	73%	73%	76%	84%	71%	73%	77%	69%	72%
Net: Disagree	7%	10%	8%	3%	9%	8%	4%	5%	8%

Page 122 of 293

UK Sample: 11th - 12th March 2019

YouGov [®] What the world thinks		overnment Reg	overnment Region									
	Total	London	South East	South West	England (NET)	Wales	Scotland	Northern Ireland	Working full time			
VLN_Q1_1. The NHS should continue to provide free healthcare to everyone in the UK												
VLN_Q1_13. I consider NHS patient data to be a national resource and an asset that should benefit UK patients, the NHS and the UK as a whole												
Unweighted base	2081	220	298	213	1743	96	184	58	834			
Base: All UK Adults	2081	273	277	202	1750	100	175	56	841			
Strongly agree	36%	35%	37%	38%	35%	38%	38%	33%	38%			
Tend to agree	38%	35%	34%	41%	38%	37%	35%	44%	36%			
Neither agree nor disagree	11%	12%	11%	10%	12%	6%	11%	12%	11%			
Tend to disagree	5%	5%	5%	4%	5%	7%	8%	8%	6%			
Strongly disagree	2%	2%	2%	1%	2%	6%	2%	-	2%			
Don't know	8%	11%	10%	6%	9%	6%	6%	3%	7%			
Net: Agree	73%	70%	71%	79%	73%	75%	73%	76%	73%			
Net: Disagree	7%	7%	7%	5%	6%	13%	10%	8%	8%			

Page 123 of 293

UK Sample: 11th - 12th March 2019

What the world thinks									
	Total	Working part time	ALL WORKERS (NET)	Full time student	Retired	Unemployed	Not working/ Other	Married/ Civil Partnership	Living as married
LN_Q1_1. The NHS should continue to provide free ealthcare to everyone in the UK									
/LN_Q1_13. I consider NHS patient data to be a national esource and an asset that should benefit UK patients, the IHS and the UK as a whole									
Unweighted base	2081	302	1136	97	564	83	201	940	263
Base: All UK Adults	2081	306	1146	127	515	88	205	905	262
Strongly agree	36%	33%	36%	35%	36%	32%	32%	35%	37%
Tend to agree	38%	35%	35%	42%	40%	46%	37%	39%	36%
Neither agree nor disagree	11%	14%	12%	5%	12%	7%	12%	12%	14%
Tend to disagree	5%	4%	6%	7%	4%	3%	4%	5%	3%
Strongly disagree	2%	2%	2%	1%	2%	-	4%	2%	2%
Don't know	8%	13%	9%	10%	5%	13%	11%	7%	8%
Net: Agree	73%	68%	72%	77%	77%	78%	69%	75%	73%
Net: Disagree	7%	5%	8%	8%	6%	3%	8%	6%	5%

Page 124 of 293

UK Sample: 11th - 12th March 2019

YouGov What the world thinks	Marital Status				Children in Household						
	Total	Separated/ Divorced	Widowed	Never Married	0	1	2	3+	ALL WITH CHILDREN IN HOUSEHOLD (NET)		
VLN_Q1_1. The NHS should continue to provide free healthcare to everyone in the UK											
VLN_Q1_13. I consider NHS patient data to be a national resource and an asset that should benefit UK patients, the NHS and the UK as a whole											
Unweighted base	2081	218	73	560	1472	208	180	70	458		
Base: All UK Adults	2081	209	67	607	1452	219	171	72	463		
Strongly agree	36%	39%	26%	35%	36%	32%	36%	31%	33%		
Tend to agree	38%	34%	53%	36%	38%	45%	34%	42%	40%		
Neither agree nor disagree	11%	12%	7%	9%	11%	11%	13%	12%	12%		
Tend to disagree	5%	4%	4%	6%	4%	1%	6%	10%	4%		
Strongly disagree	2%	3%	-	3%	2%	2%	1%	-	1%		
Don't know	8%	7%	10%	11%	8%	9%	10%	5%	9%		
Net: Agree	73%	74%	79%	71%	74%	77%	70%	73%	73%		
Net: Disagree	7%	7%	4%	9%	7%	3%	7%	10%	6%		

Page 125 of 293

UK Sample: 11th - 12th March 2019

YouGov What the world thinks						Parent/	Guardian		
	Total	Refused	Parent/ guardian (any age)	Not parent/ guardian	4 years and under	5 to 11 years	12 to 16 years	17 to 18 years	18 years and under
VLN_Q1_1. The NHS should continue to provide free healthcare to everyone in the UK									
VLN_Q1_13. I consider NHS patient data to be a national resource and an asset that should benefit UK patients, the NHS and the UK as a whole									
Unweighted base	2081	151	1203	882	189	276	177	77	517
Base: All UK Adults	2081	166	1160	926	184	271	175	77	511
Strongly agree	36%	35%	37%	34%	38%	33%	33%	42%	35%
Tend to agree	38%	32%	37%	38%	34%	36%	41%	38%	37%
Neither agree nor disagree	11%	10%	11%	11%	11%	14%	10%	6%	11%
Tend to disagree	5%	11%	5%	5%	6%	7%	6%	8%	6%
Strongly disagree	2%	1%	2%	2%	1%	1%	0%	2%	1%
Don't know	8%	10%	7%	10%	10%	10%	10%	4%	9%
Net: Agree	73%	67%	74%	72%	72%	69%	74%	79%	72%
Net: Disagree	7%	13%	7%	7%	7%	8%	6%	10%	7%

Page 126 of 293

UK Sample: 11th - 12th March 2019

YouGov° What the world thinks						Social Media	a/ Messaging se	rvice (within the	last month)
	Total	Over 18 years	Facebook	Twitter	LinkedIn	Google+	Pinterest	Instagram	Snapchat
VLN_Q1_1. The NHS should continue to provide free healthcare to everyone in the UK									
VLN_Q1_13. I consider NHS patient data to be a national resource and an asset that should benefit UK patients, the NHS and the UK as a whole									
Unweighted base	2081	753	1399	623	303	177	265	532	250
Base: All UK Adults	2081	713	1403	637	301	183	265	551	277
Strongly agree	36%	38%	36%	40%	42%	42%	38%	35%	33%
Tend to agree	38%	38%	39%	36%	36%	34%	37%	40%	39%
Neither agree nor disagree	11%	11%	11%	10%	8%	12%	9%	9%	9%
Tend to disagree	5%	4%	4%	5%	7%	4%	7%	4%	5%
Strongly disagree	2%	2%	2%	2%	1%	2%	1%	2%	1%
Don't know	8%	6%	9%	8%	6%	5%	9%	10%	13%
Net: Agree	73%	76%	74%	76%	78%	76%	74%	75%	72%
Net: Disagree	7%	7%	6%	7%	8%	6%	8%	6%	6%

Page 127 of 293

UK Sample: 11th - 12th March 2019

YouGov What the world thinks	Total	Facebook Messenger	WhatsApp	Skype
VLN_Q1_1. The NHS should continue to provide free healthcare to everyone in the UK				
VLN_Q1_13. I consider NHS patient data to be a national resource and an asset that should benefit UK patients, the NHS and the UK as a whole				
Unweighted base	2081	1099	1021	193
Base: All UK Adults	2081	1100	1020	193
Strongly agree	36%	35%	36%	42%
Tend to agree	38%	38%	38%	36%
Neither agree nor disagree	11%	11%	11%	10%
Tend to disagree	5%	5%	4%	3%
Strongly disagree	2%	2%	2%	2%
Don't know	8%	9%	9%	6%
Net: Agree	73%	74%	74%	79%
Net: Disagree	7%	7%	6%	5%

Page 128 of 293



YouGov [®] What the world thinks		Gei	nder			Age			Socia
	Total	Male	Female	18-24	25-34	35-44	45-54	55+	ABC1
VLN_Q1_1. The NHS should continue to provide free healthcare to everyone in the UK									
VLN_Q1_14. I would be happy for anonymised NHS patient data to be used for purposes that do not provide medical benefit (e.g. advertising, life insurance pricing, etc.)									
Unweighted base	2081	961	1120	170	318	379	367	847	1241
Base: All UK Adults	2081	1009	1072	231	315	364	364	807	1186
Strongly agree	6%	7%	6%	8%	8%	8%	4%	5%	6%
Tend to agree	10%	11%	9%	12%	14%	10%	10%	9%	11%
Neither agree nor disagree	12%	12%	11%	10%	14%	11%	12%	12%	11%
Tend to disagree	23%	22%	24%	21%	16%	23%	23%	26%	24%
Strongly disagree	40%	42%	38%	36%	39%	38%	42%	43%	42%
Don't know	8%	6%	11%	14%	10%	10%	9%	6%	7%
Net: Agree	16%	18%	15%	19%	21%	17%	15%	14%	17%
Net: Disagree	63%	64%	62%	57%	55%	61%	65%	69%	66%

Page 129 of 293

UK Sample: 11th - 12th March 2019

YouGov [®] What the world thinks		Grade					Region		
	Total	C2DE	North	Midlands	East	London	South	England (NET)	Wales
LN_Q1_1. The NHS should continue to provide free ealthcare to everyone in the UK									
/LN_Q1_14. I would be happy for anonymised NHS patient data to be used for purposes that do not provide nedical benefit (e.g. advertising, life insurance pricing, etc.)	2004	040	400	222	404	220	544	4740	00
Unweighted base Base: All UK Adults	2081	840 895	488	333 335	191 179	220 273	511 478	1743 1750	96 100
Strongly agree	2081 6%	6%	400	6%	4%	6%	6%	6%	8%
Tend to agree	10%	10%	11%	10%	4 % 9%	12%	10%	10%	10%
Neither agree nor disagree	12%	13%	11%	12%	13%	14%	12%	12%	9%
Tend to disagree	23%	21%	21%	25%	21%	24%	24%	23%	27%
Strongly disagree	40%	39%	41%	38%	45%	33%	41%	40%	40%
Don't know	8%	11%	8%	9%	8%	10%	7%	9%	7%
Net: Agree	16%	16%	18%	16%	13%	18%	16%	17%	17%
Net: Disagree	63%	60%	63%	63%	66%	58%	64%	63%	67%

Page 130 of 293



YouGov What the world thinks									
	Total	Scotland	Northern Ireland	North East	North West	Yorkshire and the Humber	East Midlands	West Midlands	East of England
VLN_Q1_1. The NHS should continue to provide free healthcare to everyone in the UK									
VLN_Q1_14. I would be happy for anonymised NHS patient data to be used for purposes that do not provide medical benefit (e.g. advertising, life insurance pricing, etc.)									
Unweighted base	2081	184	58	85	213	190	159	174	191
Base: All UK Adults	2081	175	56	85	208	191	162	173	179
Strongly agree	6%	6%	7%	6%	7%	7%	6%	5%	4%
Tend to agree	10%	9%	9%	12%	11%	10%	9%	12%	9%
Neither agree nor disagree	12%	10%	10%	11%	13%	9%	13%	11%	13%
Tend to disagree	23%	21%	15%	22%	21%	21%	30%	21%	21%
Strongly disagree	40%	45%	49%	40%	43%	41%	37%	39%	45%
Don't know	8%	9%	11%	9%	5%	12%	5%	12%	8%
Net: Agree	16%	15%	15%	18%	18%	17%	15%	17%	13%
Net: Disagree	63%	66%	64%	62%	64%	61%	67%	60%	66%

Page 131 of 293



YouGov What the world thinks		overnment Regi	overnment Region									
	Total	London	South East	South West	England (NET)	Wales	Scotland	Northern Ireland	Working full time			
VLN_Q1_1. The NHS should continue to provide free healthcare to everyone in the UK												
VLN_Q1_14. I would be happy for anonymised NHS patient data to be used for purposes that do not provide medical benefit (e.g. advertising, life insurance pricing, etc.)												
Unweighted base	2081	220	298	213	1743	96	184	58	834			
Base: All UK Adults	2081	273	277	202	1750	100	175	56	841			
Strongly agree	6%	6%	8%	4%	6%	8%	6%	7%	6%			
Tend to agree	10%	12%	7%	14%	10%	10%	9%	9%	11%			
Neither agree nor disagree	12%	14%	13%	11%	12%	9%	10%	10%	11%			
Tend to disagree	23%	24%	24%	24%	23%	27%	21%	15%	24%			
Strongly disagree	40%	33%	42%	38%	40%	40%	45%	49%	40%			
Don't know	8%	10%	6%	9%	9%	7%	9%	11%	8%			
Net: Agree	16%	18%	15%	18%	17%	17%	15%	15%	17%			
Net: Disagree	63%	58%	66%	62%	63%	67%	66%	64%	64%			

Page 132 of 293



YouGov What the world thinks									
	Total	Working part time	ALL WORKERS (NET)	Full time student	Retired	Unemployed	Not working/ Other	Married/ Civil Partnership	Living as married
VLN_Q1_1. The NHS should continue to provide free healthcare to everyone in the UK									
VLN_Q1_14. I would be happy for anonymised NHS patient data to be used for purposes that do not provide medical benefit (e.g. advertising, life insurance pricing, etc.)									
Unweighted base	2081	302	1136	97	564	83	201	940	263
Base: All UK Adults	2081	306	1146	127	515	88	205	905	262
Strongly agree	6%	8%	7%	7%	4%	12%	5%	6%	5%
Tend to agree	10%	10%	11%	14%	9%	12%	8%	12%	10%
Neither agree nor disagree	12%	16%	13%	10%	11%	15%	10%	11%	15%
Tend to disagree	23%	21%	23%	20%	28%	10%	17%	26%	19%
Strongly disagree	40%	34%	39%	39%	43%	41%	44%	38%	43%
Don't know	8%	12%	9%	10%	5%	10%	15%	7%	9%
Net: Agree	16%	18%	17%	20%	13%	24%	14%	18%	15%
Net: Disagree	63%	55%	62%	60%	71%	51%	61%	64%	62%

Page 133 of 293



YouGov What the world thinks		Marital Status			Children in Household						
	Total	Separated/ Divorced	Widowed	Never Married	0	1	2	3+	ALL WITH CHILDREN IN HOUSEHOLD (NET)		
VLN_Q1_1. The NHS should continue to provide free healthcare to everyone in the UK											
VLN_Q1_14. I would be happy for anonymised NHS patient data to be used for purposes that do not provide medical benefit (e.g. advertising, life insurance pricing, etc.)											
Unweighted base	2081	218	73	560	1472	208	180	70	458		
Base: All UK Adults	2081	209	67	607	1452	219	171	72	463		
Strongly agree	6%	6%	4%	7%	5%	6%	8%	9%	7%		
Tend to agree	10%	7%	12%	9%	9%	13%	9%	16%	12%		
Neither agree nor disagree	12%	12%	19%	9%	11%	16%	15%	17%	16%		
Tend to disagree	23%	19%	27%	23%	24%	20%	24%	24%	22%		
Strongly disagree	40%	46%	34%	41%	43%	38%	30%	25%	33%		
Don't know	8%	10%	4%	11%	8%	7%	14%	9%	10%		
Net: Agree	16%	13%	16%	16%	14%	19%	17%	25%	19%		
Net: Disagree	63%	65%	61%	64%	67%	58%	54%	49%	55%		

Page 134 of 293



YouGov What the world thinks				Parent/	nt/ Guardian				
	Total	Refused	Parent/ guardian (any age)	Not parent/ guardian	4 years and under	5 to 11 years	12 to 16 years	17 to 18 years	18 years and under
VLN_Q1_1. The NHS should continue to provide free healthcare to everyone in the UK									
VLN_Q1_14. I would be happy for anonymised NHS patient data to be used for purposes that do not provide medical benefit (e.g. advertising, life insurance pricing, etc.)									
Unweighted base	2081	151	1203	882	189	276	177	77	517
Base: All UK Adults	2081	166	1160	926	184	271	175	77	511
Strongly agree	6%	15%	7%	6%	8%	10%	7%	8%	9%
Tend to agree	10%	12%	10%	10%	13%	11%	10%	13%	11%
Neither agree nor disagree	12%	10%	13%	10%	15%	16%	15%	12%	16%
Tend to disagree	23%	12%	24%	21%	24%	20%	20%	19%	21%
Strongly disagree	40%	41%	39%	42%	30%	34%	36%	39%	34%
Don't know	8%	10%	7%	10%	10%	9%	12%	8%	10%
Net: Agree	16%	27%	17%	16%	21%	21%	18%	22%	20%
Net: Disagree	63%	53%	63%	63%	54%	54%	56%	58%	55%

Page 135 of 293



YouGov What the world thinks						Social Media/ Messaging service (within						
	Total	Over 18 years	Facebook	Twitter	LinkedIn	Google+	Pinterest	Instagram	Snapchat			
VLN_Q1_1. The NHS should continue to provide free healthcare to everyone in the UK												
VLN_Q1_14. I would be happy for anonymised NHS patient data to be used for purposes that do not provide medical benefit (e.g. advertising, life insurance pricing, etc.)												
Unweighted base	2081	753	1399	623	303	177	265	532	250			
Base: All UK Adults	2081	713	1403	637	301	183	265	551	277			
Strongly agree	6%	5%	6%	6%	8%	8%	7%	7%	6%			
Tend to agree	10%	9%	10%	10%	13%	11%	9%	10%	13%			
Neither agree nor disagree	12%	11%	11%	9%	9%	15%	14%	12%	12%			
Tend to disagree	23%	26%	24%	23%	20%	19%	19%	21%	23%			
Strongly disagree	40%	43%	40%	45%	46%	38%	41%	39%	32%			
Don't know	8%	5%	9%	6%	4%	9%	10%	11%	14%			
Net: Agree	16%	15%	16%	16%	21%	19%	16%	17%	19%			
Net: Disagree	63%	69%	63%	68%	65%	57%	61%	60%	54%			

Page 136 of 293

UK Sample: 11th - 12th March 2019

YouGov What the world thinks	Total	Facebook Messenger	WhatsApp	Skype
/LN_Q1_1. The NHS should continue to provide free nealthcare to everyone in the UK				
/LN_Q1_14. I would be happy for anonymised NHS patient data to be used for purposes that do not provide medical benefit (e.g. advertising, life insurance pricing, etc.)				
Unweighted base	2081	1099	1021	193
Base: All UK Adults	2081	1100	1020	193
Strongly agree	6%	6%	6%	8%
Tend to agree	10%	10%	9%	8%
Tend to agree	12%	12%	12%	
Neither agree nor disagree	12%	12/0	1270	12%
	23%	24%	24%	12% 22%
Neither agree nor disagree	/ .			
Neither agree nor disagree Tend to disagree	23%	24%	24%	22%
Neither agree nor disagree Tend to disagree Strongly disagree	23% 40%	24% 39%	24% 40%	22% 46%

Page 137 of 293

UK Sample: 11th - 12th March 2019

YouGov What the world thinks		Ge	nder			Age			Soc
	Total	Male	Female	18-24	25-34	35-44	45-54	55+	ABC1
/LN_Q1_1. The NHS should continue to provide free nealthcare to everyone in the UK									
VLN_Q1_15. It is important that the UK has its own domestic capability in AI (artificial intelligence) and health data analysis so we don't have to outsource it to other countries/ multinational companies									
Unweighted base	2081	961	1120	170	318	379	367	847	1241
Base: All UK Adults	2081	1009	1072	231	315	364	364	807	1186
Strongly agree	37%	41%	33%	26%	34%	30%	36%	44%	38%
Tend to agree	40%	40%	40%	39%	36%	41%	41%	40%	39%
Neither agree nor disagree	12%	11%	13%	20%	14%	15%	11%	9%	12%
Tend to disagree	2%	1%	2%	3%	2%	2%	1%	1%	2%
Strongly disagree	1%	1%	1%	1%	2%	1%	2%	0%	1%
Don't know	9%	6%	12%	11%	13%	11%	9%	5%	8%
Net: Agree	76%	80%	72%	65%	70%	71%	77%	84%	78%
Net: Disagree	3%	3%	3%	4%	3%	4%	3%	2%	3%

Cell Contents (Column Percentages)

Page 138 of 293

UK Sample: 11th - 12th March 2019

YouGov What the world thinks		Grade				Region						
	Total	C2DE	North	Midlands	East	London	South	England (NET)	Wales			
N_Q1_1. The NHS should continue to provide free althcare to everyone in the UK												
LN_Q1_15. It is important that the UK has its own omestic capability in AI (artificial intelligence) and health ata analysis so we don't have to outsource it to other ountries/ multinational companies												
Unweighted base	2081	840	488	333	191	220	511	1743	96			
Base: All UK Adults	2081	895	485	335	179	273	478	1750	100			
Strongly agree	37%	34%	39%	32%	37%	32%	38%	36%	44%			
Tend to agree	40%	40%	39%	44%	43%	39%	38%	40%	38%			
Neither agree nor disagree	12%	13%	11%	12%	13%	12%	15%	13%	10%			
Tend to disagree	2%	1%	1%	2%	1%	4%	1%	2%	1%			
Strongly disagree	1%	1%	2%	1%	1%	1%	1%	1%	-			
Don't know	9%	10%	8%	10%	6%	12%	7%	9%	8%			
Net: Agree	76%	74%	77%	76%	80%	71%	76%	76%	82%			
3 1												

Cell Contents (C

Page 139 of 293



YouGov What the world thinks											
	Total	Scotland	Northern Ireland	North East	North West	Yorkshire and the Humber	East Midlands	West Midlands	East of England		
/LN_Q1_1. The NHS should continue to provide free mealthcare to everyone in the UK											
/LN_Q1_15. It is important that the UK has its own domestic capability in AI (artificial intelligence) and health data analysis so we don't have to outsource it to other countries/ multinational companies											
Unweighted base	2081	184	58	85	213	190	159	174	191		
Base: All UK Adults	2081	175	56	85	208	191	162	173	179		
Strongly agree	37%	39%	32%	49%	38%	35%	30%	34%	37%		
Tend to agree	40%	38%	39%	36%	40%	39%	43%	44%	43%		
Neither agree nor disagree	12%	9%	19%	5%	13%	10%	14%	10%	13%		
Tend to disagree	2%	1%	2%	-	2%	2%	3%	1%	1%		
Strongly disagree	1%	1%	2%	-	3%	1%	1%	-	1%		
Don't know	9%	12%	7%	10%	4%	12%	9%	11%	6%		
Net: Agree	76%	77%	71%	85%	77%	74%	74%	78%	80%		
Net: Disagree	3%	2%	4%		5%	3%	4%	1%	2%		

Cell Contents (C

Page 140 of 293



YouGov What the world thinks		overnment Reg	ion						
	Total	London	South East	South West	England (NET)	Wales	Scotland	Northern Ireland	Working ful time
VLN_Q1_1. The NHS should continue to provide free healthcare to everyone in the UK									-
VLN_Q1_15. It is important that the UK has its own domestic capability in AI (artificial intelligence) and health data analysis so we don't have to outsource it to other countries/ multinational companies									
Unweighted base	2081	220	298	213	1743	96	184	58	834
Base: All UK Adults	2081	273	277	202	1750	100	175	56	841
Strongly agree	37%	32%	39%	37%	36%	44%	39%	32%	35%
Tend to agree	40%	39%	35%	41%	40%	38%	38%	39%	41%
Neither agree nor disagree	12%	12%	15%	15%	13%	10%	9%	19%	13%
Tend to disagree	2%	4%	2%	1%	2%	1%	1%	2%	2%
Strongly disagree	1%	1%	1%	0%	1%	-	1%	2%	1%
Don't know	9%	12%	7%	6%	9%	8%	12%	7%	8%
Net: Agree	76%	71%	75%	77%	76%	82%	77%	71%	76%
Net: Disagree	3%	5%	3%	1%	3%	1%	2%	4%	3%

Cell Contents (C

Page 141 of 293

UK Sample: 11th - 12th March 2019

YouGov [®] What the world thinks									
	Total	Working part time	ALL WORKERS (NET)	Full time student	Retired	Unemployed	Not working/ Other	Married/ Civil Partnership	Living as married
/LN_Q1_1. The NHS should continue to provide free ealthcare to everyone in the UK									
/LN_Q1_15. It is important that the UK has its own domestic capability in AI (artificial intelligence) and health data analysis so we don't have to outsource it to other countries/ multinational companies									
Unweighted base	2081	302	1136	97	564	83	201	940	263
Base: All UK Adults	2081	306	1146	127	515	88	205	905	262
Strongly agree	37%	32%	34%	22%	44%	30%	42%	39%	38%
Tend to agree	40%	36%	40%	46%	42%	38%	32%	41%	38%
Neither agree nor disagree	12%	16%	14%	21%	8%	11%	10%	11%	11%
Tend to disagree	2%	2%	2%	1%	1%	6%	1%	1%	2%
Strongly disagree	1%	2%	1%	-	1%	1%	2%	1%	1%
Don't know	9%	12%	9%	10%	5%	14%	12%	7%	9%
Net: Agree	76%	68%	74%	68%	86%	68%	74%	80%	76%
Net: Disagree	3%	4%	3%	1%	1%	7%	3%	2%	4%

Cell Contents (C

Page 142 of 293



YouGov What the world thinks		Marital Status			Children in Household						
	Total	Separated/ Divorced	Widowed	Never Married	0	1	2	3+	ALL WITH CHILDREN IN HOUSEHOLD (NET)		
VLN_Q1_1. The NHS should continue to provide free healthcare to everyone in the UK											
VLN_Q1_15. It is important that the UK has its own domestic capability in AI (artificial intelligence) and health data analysis so we don't have to outsource it to other countries/ multinational companies											
Unweighted base	2081	218	73	560	1472	208	180	70	458		
Base: All UK Adults	2081	209	67	607	1452	219	171	72	463		
Strongly agree	37%	40%	30%	33%	37%	34%	31%	31%	33%		
Tend to agree	40%	41%	46%	38%	41%	39%	40%	40%	39%		
Neither agree nor disagree	12%	8%	15%	15%	11%	14%	14%	15%	14%		
Tend to disagree	2%	1%	1%	2%	1%	2%	2%	6%	2%		
Strongly disagree	1%	1%	-	1%	1%	1%	2%	1%	1%		
Don't know	9%	9%	8%	10%	8%	10%	12%	7%	10%		
Net: Agree	76%	80%	76%	71%	78%	73%	71%	71%	72%		
Net: Disagree	3%	2%	1%	3%	2%	3%	3%	7%	4%		

Cell Contents (C

Page 143 of 293



YouGov What the world thinks					Parent/ Guardian						
	Total	Refused	Parent/ guardian (any age)	Not parent/ guardian	4 years and under	5 to 11 years	12 to 16 years	17 to 18 years	18 years and under		
VLN_Q1_1. The NHS should continue to provide free healthcare to everyone in the UK											
VLN_Q1_15. It is important that the UK has its own domestic capability in AI (artificial intelligence) and health data analysis so we don't have to outsource it to other countries/ multinational companies											
Unweighted base	2081	151	1203	882	189	276	177	77	517		
Base: All UK Adults	2081	166	1160	926	184	271	175	77	511		
Strongly agree	37%	42%	40%	33%	37%	31%	31%	45%	33%		
Tend to agree	40%	28%	39%	40%	35%	38%	40%	39%	38%		
Neither agree nor disagree	12%	16%	11%	14%	14%	16%	12%	7%	14%		
Tend to disagree	2%	1%	1%	2%	3%	1%	3%	-	2%		
Strongly disagree	1%	1%	1%	1%	2%	2%	0%	1%	2%		
Don't know	9%	13%	7%	10%	10%	11%	14%	7%	11%		
Net: Agree	76%	69%	79%	73%	71%	70%	71%	85%	72%		
Net: Disagree	3%	2%	2%	3%	5%	4%	3%	1%	4%		

Cell Contents (C

Page 144 of 293

UK Sample: 11th - 12th March 2019

YouGov [®] What the world thinks						Social Media	a/ Messaging se	rvice (within the	last month)
	Total	Over 18 years	Facebook	Twitter	LinkedIn	Google+	Pinterest	Instagram	Snapcha
VLN_Q1_1. The NHS should continue to provide free nealthcare to everyone in the UK									
VLN_Q1_15. It is important that the UK has its own domestic capability in AI (artificial intelligence) and health data analysis so we don't have to outsource it to other countries/ multinational companies									
Unweighted base	2081	753	1399	623	303	177	265	532	250
Base: All UK Adults	2081	713	1403	637	301	183	265	551	277
Strongly agree	37%	45%	35%	36%	39%	41%	35%	32%	25%
Tend to agree	40%	40%	41%	41%	38%	42%	39%	39%	43%
Neither agree nor disagree	12%	8%	13%	12%	15%	11%	14%	14%	17%
Tend to disagree	2%	1%	1%	2%	1%	2%	1%	1%	1%
Strongly disagree	1%	0%	1%	1%	1%	1%	0%	1%	0%
Don't know	9%	5%	10%	8%	6%	4%	10%	12%	14%
Net: Agree	76%	86%	75%	77%	77%	83%	74%	72%	68%
Net: Disagree	3%	1%	2%	3%	2%	3%	1%	3%	1%

Cell Contents (C

Page 145 of 293

UK Sample: 11th - 12th March 2019

YouGov What the world thinks	Total			
		Facebook Messenger	WhatsApp	Skype
/LN_Q1_1. The NHS should continue to provide free healthcare to everyone in the UK				
/LN_Q1_15. It is important that the UK has its own lomestic capability in AI (artificial intelligence) and health lata analysis so we don't have to outsource it to other countries/ multinational companies				
Unweighted base	2081	1099	1021	193
	2081	1100	1020	400
Base: All UK Adults	2001			193
Base: All UK Adults Strongly agree	37%	35%	34%	193 37%
		35% 40%		
Strongly agree	37%		34%	37%
Strongly agree Tend to agree	37% 40%	40%	34% 40%	37% 40%
Strongly agree Tend to agree Neither agree nor disagree	37% 40% 12%	40% 13%	34% 40% 13%	37% 40% 12%
Strongly agree Tend to agree Neither agree nor disagree Tend to disagree	37% 40% 12% 2%	40% 13% 1%	34% 40% 13% 2%	37% 40% 12% 2%
Strongly agree Tend to agree Neither agree nor disagree Tend to disagree Strongly disagree	37% 40% 12% 2% 1%	40% 13% 1% 1%	34% 40% 13% 2% 1%	37% 40% 12% 2% 2%

Cell Contents (C

Page 146 of 293

UK Sample: 11th - 12th March 2019



	Ger	nder			Age			Social
Total	Male	Female	18-24	25-34	35-44	45-54	55+	ABC1

To what extent do you agree or disagree with the following statements? (Please select one option on each row)

Page 147 of 293

UK Sample: 11th - 12th March 2019



	Grade					Region		
Total	C2DE	North	Midlands	East	London	South	England (NET)	Wales

To what extent do you agree or disagree with the following statements? (Please select one option on each row)

Page 148 of 293

UK Sample: 11th - 12th March 2019



								G
Total	Scotland	Northern Ireland	North East	North West	Yorkshire and the Humber	East Midlands	West Midlands	East of England

To what extent do you agree or disagree with the following statements? (Please select one option on each row)

Page 149 of 293

UK Sample: 11th - 12th March 2019



Total	overnment Region									
Total	London	South East	South West	England (NET)	Wales	Scotland	Northern Ireland	Working full time		

To what extent do you agree or disagree with the following statements? (Please select one option on each row)

Page 150 of 293

UK Sample: 11th - 12th March 2019



Total	Working part time	ALL WORKERS (NET)	Full time student	Retired	Unemployed	Not working/ Other	Married/ Civil Partnership	Living as married

To what extent do you agree or disagree with the following statements? (Please select one option on each row)

Page 151 of 293

UK Sample: 11th - 12th March 2019



	Marital Status			Children in Household					
Total	Separated/ Divorced	Widowed	Never Married	0	1	2	3+	ALL WITH CHILDREN IN HOUSEHOLD (NET)	

To what extent do you agree or disagree with the following statements? (Please select one option on each row)

Page 152 of 293

UK Sample: 11th - 12th March 2019



					Parent/	Guardian		
Total	Refused	Parent/ guardian (any age)	Not parent/ guardian	4 years and under	5 to 11 years	12 to 16 years	17 to 18 years	18 years and under

To what extent do you agree or disagree with the following statements? (Please select one option on each row)

Page 153 of 293

UK Sample: 11th - 12th March 2019



					Social Media	a/ Messaging se	rvice (within the	last month)
Total	Over 18 years	Facebook	Twitter	LinkedIn	Google+	Pinterest	Instagram	Snapchat

To what extent do you agree or disagree with the following statements? (Please select one option on each row)

Page 154 of 293

UK Sample: 11th - 12th March 2019



Total	Facebook Messenger	WhatsApp	Skype

To what extent do you agree or disagree with the following statements? (Please select one option on each row)

Page 155 of 293

UK Sample: 11th - 12th March 2019

YouGov What the world thinks		Gender			Age				
	Total	Male	Female	18-24	25-34	35-44	45-54	55+	ABC1
To what extent do you agree or disagree with the following statements? (Please select one option on each									

To what exter following state ' (H e opt

row) VLN_Q1_1. The NHS should continue to provide free healthcare to everyone in the UK

UK									
Unweighted base	2081	961	1120	170	318	379	367	847	1241
Base: All UK Adults	2081	1009	1072	231	315	364	364	807	1186
Strongly agree	1237	634	603	144	208	221	218	446	733
Tend to agree	492	221	271	55	59	92	80	206	274
Neither agree nor disagree	105	33	72	11	15	19	20	42	56
Tend to disagree	162	76	86	11	20	22	32	78	76
Strongly disagree	62	38	24	6	8	5	10	33	32
Don't know	23	7	16	4	6	5	5	3	14
Net: Agree	1729	855	874	199	267	313	298	652	1008
Net: Disagree	224	114	109	17	28	27	42	111	108

Page 156 of 293

UK Sample: 11th - 12th March 2019

What the world thinks		Grade					Region		
	Total	C2DE	North	Midlands	East	London	South	England (NET)	Wales
o what extent do you agree or disagree with the ollowing statements? (Please select one option on each ow)									
LN_Q1_1. The NHS should continue to provide free ealthcare to everyone in the UK									
Unweighted base	2081	840	488	333	191	220	511	1743	96
Base: All UK Adults	2081	895	485	335	179	273	478	1750	100
Strongly agree	1237	504	296	187	94	161	279	1016	64
Tend to agree	492	218	111	83	48	71	117	430	16
Neither agree nor disagree	105	49	23	28	14	11	23	99	4
Tend to disagree	162	86	34	25	17	17	44	137	11
Strongly disagree	62	29	19	7	4	8	11	48	4
Don't know	23	8	3	4	1	5	5	19	1
Net: Agree	1729	722	406	270	142	232	396	1446	80
Net: Disagree	224	116	53	32	22	24	55	185	15

Page 157 of 293

UK Sample: 11th - 12th March 2019



								G
Total	Scotland	Northern Ireland	North East	North West	Yorkshire and the Humber	East Midlands	West Midlands	East of England

To what extent do you agree or disagree with the following statements? (Please select one option on each

row) VLN_Q1_1. The NHS should continue to provide free healthcare to everyone in the UK

K									
Unweighted base	2081	184	58	85	213	190	159	174	191
Base: All UK Adults	2081	175	56	85	208	191	162	173	179
Strongly agree	1237	120	37	57	116	122	86	101	94
Tend to agree	492	32	13	21	51	38	43	40	48
Neither agree nor disagree	105	2	-	1	12	10	18	11	14
Tend to disagree	162	9	5	5	16	13	10	16	17
Strongly disagree	62	8	1	1	12	5	3	3	4
Don't know	23	3	-	-	1	2	2	2	1
Net: Agree	1729	152	50	78	167	160	129	142	142
Net: Disagree	224	17	6	6	28	19	13	19	22

Page 158 of 293

UK Sample: 11th - 12th March 2019



	overnment Regi	on						
Total	London	South East	South West	England (NET)	Wales	Scotland	Northern Ireland	Working full time

To what extent do you agree or disagree with the following statements? (Please select one option on each

row) VLN_Q1_1. The NHS should continue to provide free healthcare to everyone in the UK

JK									
Unweighted base	2081	220	298	213	1743	96	184	58	834
Base: All UK Adults	2081	273	277	202	1750	100	175	56	841
Strongly agree	1237	161	157	122	1016	64	120	37	515
Tend to agree	492	71	64	53	430	16	32	13	197
Neither agree nor disagree	105	11	16	7	99	4	2	-	40
Tend to disagree	162	17	28	15	137	11	9	5	51
Strongly disagree	62	8	8	3	48	4	8	1	30
Don't know	23	5	4	1	19	1	3	-	8
Net: Agree	1729	232	221	175	1446	80	152	50	711
Net: Disagree	224	24	36	18	185	15	17	6	81

Page 159 of 293

UK Sample: 11th - 12th March 2019



YouGov [®] What the world thinks									
	Total	Working part time	ALL WORKERS (NET)	Full time student	Retired	Unemployed	Not working/ Other	Married/ Civil Partnership	Living as married
Γο what extent do you agree or disagree with the									
following statements? (Please select one option on each									
row) /LN_Q1_1. The NHS should continue to provide free nealthcare to everyone in the UK									
Unweighted base	2081	302	1136	97	564	83	201	940	263
Base: All UK Adults	2081	306	1146	127	515	88	205	905	262
Strongly agree	1237	170	685	86	278	59	129	506	150
Tend to agree	492	78	274	26	130	19	43	228	64
Neither agree nor disagree	105	15	55	4	27	4	15	48	23
Tend to disagree	162	31	82	9	58	3	11	83	17
Strongly disagree	62	9	39	-	18	1	4	29	8
Don't know	23	3	11	2	3	2	4	11	1
Net: Agree	1729	248	959	112	409	78	172	734	214
Net: Disagree	224	40	121	9	76	4	15	112	25

Page 160 of 293

UK Sample: 11th - 12th March 2019

YouGov [®] What the world thinks	Marital Status					Children in Household						
	Total	Separated/ Divorced	Widowed	Never Married	0	1	2	3+	ALL WITH CHILDREN II HOUSEHOLI (NET)			
o what extent do you agree or disagree with the												
ollowing statements? (Please select one option on each ow)												
/LN_Q1_1. The NHS should continue to provide free nealthcare to everyone in the UK												
Unweighted base	2081	218	73	560	1472	208	180	70	458			
Base: All UK Adults	2081	209	67	607	1452	219	171	72	463			
Strongly agree	1237	126	29	401	864	123	106	35	265			
Tend to agree	492	48	24	123	340	52	43	23	118			
Neither agree nor disagree	105	9	4	21	75	14	4	3	21			
Tend to disagree	162	17	7	39	114	20	12	10	42			
Strongly disagree	62	6	1	17	49	4	3	-	8			
Don't know	23	3	1	7	10	5	3	1	10			
Net: Agree	1729	174	53	523	1204	175	149	58	382			
Net: Disagree	224	23	8	55	163	25	15	10	49			

Page 161 of 293

UK Sample: 11th - 12th March 2019

YouGov [°] What the world thinks			Parent/ Guardian									
	Total	Refused	Parent/ guardian (any age)	Not parent/ guardian	4 years and under	5 to 11 years	12 to 16 years	17 to 18 years	18 years and under			
To what extent do you agree or disagree with the following statements? (Please select one option on each row)												

row) VLN_Q1_1. The NHS should continue to provide free healthcare to everyone in the UK

UK									
Unweighted base	2081	151	1203	882	189	276	177	77	517
Base: All UK Adults	2081	166	1160	926	184	271	175	77	511
Strongly agree	1237	108	659	581	102	150	100	46	288
Tend to agree	492	35	288	205	45	71	45	18	132
Neither agree nor disagree	105	9	64	42	12	14	9	3	29
Tend to disagree	162	7	101	61	17	25	13	6	41
Strongly disagree	62	5	35	26	4	4	3	3	10
Don't know	23	3	12	10	3	6	4	1	12
Net: Agree	1729	143	947	786	148	222	146	64	420
Net: Disagree	224	12	136	88	21	29	16	9	51

Page 162 of 293

UK Sample: 11th - 12th March 2019



					Social Media	a/ Messaging se	rvice (within the	alast month)
Total	Over 18 years	Facebook	Twitter	LinkedIn	Google+	Pinterest	Instagram	Snapchat

To what extent do you agree or disagree with the following statements? (Please select one option on each

row) VLN_Q1_1. The NHS should continue to provide free healthcare to everyone in the UK

JK									
Unweighted base	2081	753	1399	623	303	177	265	532	250
Base: All UK Adults	2081	713	1403	637	301	183	265	551	277
Strongly agree	1237	405	844	438	180	106	164	335	174
Tend to agree	492	174	340	131	79	37	61	124	59
Neither agree nor disagree	105	40	70	15	10	9	7	27	11
Tend to disagree	162	65	98	34	20	21	25	44	23
Strongly disagree	62	27	34	13	10	8	3	13	6
Don't know	23	2	15	5	3	2	5	8	4
Net: Agree	1729	579	1185	569	259	143	225	459	233
Net: Disagree	224	92	132	48	30	29	28	57	29

Page 163 of 293

YouGov What the world thinks

UK Sample: 11th - 12th March 2019



To what extent do you agree or disagree with the following statements? (Please select one option on each row)

row) VLN_Q1_1. The NHS should continue to provide free healthcare to everyone in the UK

K				
Unweighted base	2081	1099	1021	193
Base: All UK Adults	2081	1100	1020	193
Strongly agree	1237	680	619	132
Tend to agree	492	261	240	44
Neither agree nor disagree	105	53	55	7
Tend to disagree	162	74	70	6
Strongly disagree	62	19	26	2
Don't know	23	13	10	1
Net: Agree	1729	941	859	176
Net: Disagree	224	93	96	8

Page 164 of 293

UK Sample: 11th - 12th March 2019

YouGov What the world thinks	Total	Ger	nder			Age			Social
	Total	Male	Female	18-24	25-34	35-44	45-54	55+	ABC1
To what extent do you agree or disagree with the following statements? (Please select one option on each row)									
VLN_Q1_1. The NHS should continue to provide free healthcare to everyone in the UK VLN_Q1_2. Financial pressure on the NHS is likely to increase in the future									
Unweighted base	2081	961	1120	170	318	379	367	847	1241
Base: All UK Adults	2081	1009	1072	231	315	364	364	807	1186
Strongly agree	1146	560	587	114	178	222	198	433	690
Tend to agree	746	372	374	78	101	105	136	326	402
Neither agree nor disagree	95	46	49	10	20	20	15	29	45
Tend to disagree	25	12	12	9	6	3	3	3	11
Strongly disagree	16	8	9	2	2	1	3	8	8
Don't know	52	12	41	16	8	12	8	8	31
Net: Agree	1892	932	961	193	279	327	334	759	1092
Net: Disagree	41	20	21	11	8	5	7	11	18

Page 165 of 293

UK Sample: 11th - 12th March 2019

YouGov° What the world thinks		Grade Region							
	Total	C2DE	North	Midlands	East	London	South	England (NET)	Wales
To what extent do you agree or disagree with the following statements? (Please select one option on each row)									
VLN_Q1_1. The NHS should continue to provide free healthcare to everyone in the UK VLN_Q1_2. Financial pressure on the NHS is likely to increase in the future									
Unweighted base	2081	840	488	333	191	220	511	1743	96
Base: All UK Adults	2081	895	485	335	179	273	478	1750	100
Strongly agree	1146	457	271	181	103	131	271	957	61
Tend to agree	746	344	172	128	54	110	169	633	33
Neither agree nor disagree	95	50	28	16	9	12	20	85	2
Tend to disagree	25	14	4	3	3	8	3	21	1
Strongly disagree	16	9	3	-	5	1	2	11	1
Don't know	52	22	7	8	5	11	13	43	2
Net: Agree	1892	800	443	309	158	241	440	1590	94
Net: Disagree	41	23	7	3	8	9	6	33	2

Page 166 of 293

UK Sample: 11th - 12th March 2019

You	Gov
What the	world thinks

YouGov What the world thinks									G
	Total	Scotland	Northern Ireland	North East	North West	Yorkshire and the Humber	East Midlands	West Midlands	East of England
To what extent do you agree or disagree with the following statements? (Please select one option on each row)									
VLN_Q1_1. The NHS should continue to provide free healthcare to everyone in the UK VLN_Q1_2. Financial pressure on the NHS is likely to increase in the future									
Unweighted base	2081	184	58	85	213	190	159	174	191
Base: All UK Adults	2081	175	56	85	208	191	162	173	179
Strongly agree	1146	96	32	46	115	110	91	90	103
Tend to agree	746	58	22	33	75	64	61	67	54
Neither agree nor disagree	95	7	1	4	11	13	7	8	9
Tend to disagree	25	2	1	1	1	2	1	2	3
Strongly disagree	16	4	-	-	3	-	-	-	5
Don't know	52	8	-	1	3	3	2	6	5
Net: Agree	1892	154	54	79	191	174	151	157	158
Net: Disagree	41	6	1	1	4	2	1	2	8

Page 167 of 293

UK Sample: 11th - 12th March 2019

YouGov What the world thinks		overnment Region							
	Total	London	South East	South West	England (NET)	Wales	Scotland	Northern Ireland	Working full time
To what extent do you agree or disagree with the following statements? (Please select one option on each row)									
VLN_Q1_1. The NHS should continue to provide free healthcare to everyone in the UK VLN_Q1_2. Financial pressure on the NHS is likely to increase in the future									
Unweighted base	2081	220	298	213	1743	96	184	58	834
Base: All UK Adults	2081	273	277	202	1750	100	175	56	841
Strongly agree	1146	131	153	118	957	61	96	32	479
Tend to agree	746	110	99	70	633	33	58	22	285
Neither agree nor disagree	95	12	10	11	85	2	7	1	42
Tend to disagree	25	8	3	-	21	1	2	1	8
Strongly disagree	16	1	1	1	11	1	4	-	8
Don't know	52	11	11	2	43	2	8	-	20
Net: Agree	1892	241	252	188	1590	94	154	54	764
Net: Disagree	41	9	4	1	33	2	6	1	16

Page 168 of 293

UK Sample: 11th - 12th March 2019

YouGov What the world thinks Working status Total ALL Working part Living as Full time Married/ Civil Not working/ WORKERS Retired Unemployed student Other Partnership married time (NET) To what extent do you agree or disagree with the following statements? (Please select one option on each row) VLN_Q1_1. The NHS should continue to provide free healthcare to everyone in the UK VLN_Q1_2. Financial pressure on the NHS is likely to increase in the future Unweighted base Base: All UK Adults Strongly agree Tend to agree Neither agree nor disagree Tend to disagree Strongly disagree -Don't know Net: Agree Net: Disagree

Page 169 of 293

UK Sample: 11th - 12th March 2019

YouGov What the world thinks		Marital Status			Children in Household					
	Total	Separated/ Divorced	Widowed	Never Married	0	1	2	3+	ALL WITH CHILDREN IN HOUSEHOLD (NET)	
To what extent do you agree or disagree with the following statements? (Please select one option on each row)										
VLN_Q1_1. The NHS should continue to provide free healthcare to everyone in the UK VLN_Q1_2. Financial pressure on the NHS is likely to increase in the future										
Unweighted base	2081	218	73	560	1472	208	180	70	458	
Base: All UK Adults	2081	209	67	607	1452	219	171	72	463	
Strongly agree	1146	110	35	349	795	126	94	37	257	
Tend to agree	746	80	28	196	547	79	57	14	150	
Neither agree nor disagree	95	7	2	24	56	6	13	12	31	
Tend to disagree	25	3	-	9	10	1	3	4	8	
Strongly disagree	16	1	-	6	12	1	-	3	4	
Don't know	52	7	2	22	33	6	4	3	13	
Net: Agree	1892	190	63	545	1342	205	151	51	407	
Net: Disagree	41	4	-	15	22	2	3	7	12	

Page 170 of 293

UK Sample: 11th - 12th March 2019

YouGov What the world thinks						Parent/	Guardian		
	Total	Refused	Parent/ guardian (any age)	Not parent/ guardian	4 years and under	5 to 11 years	12 to 16 years	17 to 18 years	18 years and under
To what extent do you agree or disagree with the following statements? (Please select one option on each row)									
VLN_Q1_1. The NHS should continue to provide free healthcare to everyone in the UK VLN_Q1_2. Financial pressure on the NHS is likely to increase in the future									
Unweighted base	2081	151	1203	882	189	276	177	77	517
Base: All UK Adults	2081	166	1160	926	184	271	175	77	511
Strongly agree	1146	94	623	526	101	146	100	45	287
Tend to agree	746	50	428	318	53	82	54	22	157
Neither agree nor disagree	95	9	60	35	14	21	11	2	32
Tend to disagree	25	7	14	11	7	7	3	5	13
Strongly disagree	16	-	13	5	3	7	2	2	7
Don't know	52	7	21	32	6	8	5	1	14
Net: Agree	1892	143	1052	844	154	228	154	67	444
Net: Disagree	41	7	28	16	11	13	5	7	21

Page 171 of 293

UK Sample: 11th - 12th March 2019

YouGov° What the world thinks	Total					Social Media	a/ Messaging se	rvice (within the	last month)
		Over 18 years	Facebook	Twitter	LinkedIn	Google+	Pinterest	Instagram	Snapchat
To what extent do you agree or disagree with the following statements? (Please select one option on each row)									
VLN_Q1_1. The NHS should continue to provide free healthcare to everyone in the UK VLN_Q1_2. Financial pressure on the NHS is likely to increase in the future									
Unweighted base	2081	753	1399	623	303	177	265	532	250
Base: All UK Adults	2081	713	1403	637	301	183	265	551	277
Strongly agree	1146	373	756	352	185	108	139	313	134
Tend to agree	746	295	523	235	98	63	98	189	105
Neither agree nor disagree	95	29	55	24	9	5	14	22	15
Tend to disagree	25	2	14	4	2	3	1	6	8
Strongly disagree	16	7	12	4	1	1	1	2	-
Don't know	52	8	41	20	5	3	12	20	15
Net: Agree	1892	668	1279	586	283	172	237	501	239
Net: Disagree	41	9	27	8	3	4	2	8	8

Page 172 of 293

YouGov What the world thinks

UK Sample: 11th - 12th March 2019

Total	Facebook Messenger	WhatsApp	Skype

To what extent do you agree or disagree with the following statements? (Please select one option on each row)

row) VLN_Q1_1. The NHS should continue to provide free healthcare to everyone in the UK VLN_Q1_2. Financial pressure on the NHS is likely to increase in the future

Unweighted base	2081	1099	1021	193
Base: All UK Adults	2081	1100	1020	193
Strongly agree	1146	599	563	106
Tend to agree	746	406	362	71
Neither agree nor disagree	95	44	44	8
Tend to disagree	25	14	15	5
Strongly disagree	16	8	6	1
Don't know	52	30	29	3
Net: Agree	1892	1004	925	177
Net: Disagree	41	22	22	5

Page 173 of 293

UK Sample: 11th - 12th March 2019

YouGov What the world thinks		Gei	Gender		Age				
	Total	Male	Female	18-24	25-34	35-44	45-54	55+	ABC1
To what extent do you agree or disagree with the following statements? (Please select one option on each row)									
VLN_Q1_1. The NHS should continue to provide free healthcare to everyone in the UK VLN_Q1_3. I would be happy to have my personal health data anonymised, combined with that of other people, and used to improve healthcare for my community									
Unweighted base	2081	961	1120	170	318	379	367	847	1241
Base: All UK Adults	2081	1009	1072	231	315	364	364	807	1186
Strongly agree	716	369	347	78	127	115	122	273	448
Tend to agree	767	392	375	96	98	129	135	309	433
Neither agree nor disagree	263	112	151	18	43	52	48	103	135
Tend to disagree	113	47	67	12	13	19	18	51	54
Strongly disagree	83	44	39	9	9	14	15	36	42
	139	46	92	18	25	35	26	34	74
Don't know	155								74
Don't know Net: Agree	1483	761	723	175	225	244	257	583	880

Page 174 of 293

UK Sample: 11th - 12th March 2019

YouGov [®] What the world thinks		Grade	Region							
	Total	C2DE	North	Midlands	East	London	South	England (NET)	Wales	
o what extent do you agree or disagree with the ollowing statements? (Please select one option on each ow)										
/LN_Q1_1. The NHS should continue to provide free nealthcare to everyone in the UK /LN_Q1_3. I would be happy to have my personal health lata anonymised, combined with that of other people, and used to improve healthcare for my community										
Unweighted base	2081	840	488	333	191	220	511	1743	96	
Base: All UK Adults	2081	895	485	335	179	273	478	1750	100	
Strongly agree	716	269	168	102	57	96	179	602	35	
Tend to agree	767	334	173	132	73	93	181	652	37	
Neither agree nor disagree	263	127	70	37	23	37	52	218	10	
Tend to disagree	113	60	23	26	11	14	22	97	6	
	83	41	19	15	8	9	15	66	4	
Strongly disagree				0.1	7	23	29	445		
Strongly disagree Don't know	139	64	31	24	/	25	29	115	7	
	139 1483	64 603	31 341	24 234	131	189	360	1255	7 72	

Page 175 of 293



UK Sample: 11th - 12th March 2019

What the world thinks											
	Total	Scotland	Northern Ireland	North East	North West	Yorkshire and the Humber	East Midlands	West Midlands	East of England		
what extent do you agree or disagree with the llowing statements? (Please select one option on each w)											
.N_Q1_1. The NHS should continue to provide free althcare to everyone in the UK .N_Q1_3. I would be happy to have my personal health											
a anonymised, combined with that of other people, and ed to improve healthcare for my community	2081	184	58	85	213	190	159	174	101		
d to improve healthcare for my community Unweighted base	2081	184	58	85	213	190	159	174 173	191 179		
d to improve healthcare for my community Unweighted base Base: All UK Adults	2081	175	56	85	208	191	162	173	179		
d to improve healthcare for my community Unweighted base Base: All UK Adults Strongly agree					-				-		
d to improve healthcare for my community Unweighted base Base: All UK Adults	2081 716	175 60	56 19	85 42	208 70	191 56	162 51	173 51	179 57		
d to improve healthcare for my community Unweighted base Base: All UK Adults Strongly agree Tend to agree	2081 716 767	175 60 60	56 19 17	85 42 23	208 70 76	191 56 73	162 51 64	173 51 68	179 57 73		
d to improve healthcare for my community Unweighted base Base: All UK Adults Strongly agree Tend to agree Neither agree nor disagree	2081 716 767 263	175 60 60 22	56 19 17 12	85 42 23 10	208 70 76 34	191 56 73 27	162 51 64 22	173 51 68 14	179 57 73 23		
d to improve healthcare for my community Unweighted base Base: All UK Adults Strongly agree Tend to agree Neither agree nor disagree Tend to disagree	2081 716 767 263 113	175 60 60 22 6	56 19 17 12 5	85 42 23 10 4	208 70 76 34 13	191 56 73 27 6	162 51 64 22 13	173 51 68 14 13	179 57 73 23 11		
d to improve healthcare for my community Unweighted base Base: All UK Adults Strongly agree Tend to agree Neither agree nor disagree Tend to disagree Strongly disagree	2081 716 767 263 113 83	175 60 60 22 6 11	56 19 17 12 5 1	85 42 23 10 4 2	208 70 76 34 13 8	191 56 73 27 6 9	162 51 64 22 13 4	173 51 68 14 13 11	179 57 73 23 11 8		

Page 176 of 293

UK Sample: 11th - 12th March 2019

YouGov What the world thinks	Total	overnment Region							
		London	South East	South West	England (NET)	Wales	Scotland	Northern Ireland	Working ful time
To what extent do you agree or disagree with the following statements? (Please select one option on each row)									
VLN_Q1_1. The NHS should continue to provide free healthcare to everyone in the UK VLN_Q1_3. I would be happy to have my personal health data anonymised, combined with that of other people, and used to improve healthcare for my community									
Unweighted base	2081	220	298	213	1743	96	184	58	834
Base: All UK Adults	2081	273	277	202	1750	100	175	56	841
Strongly agree	716	96	97	82	602	35	60	19	292
Tend to agree	767	93	112	70	652	37	60	17	311
Neither agree nor disagree	263	37	28	24	218	10	22	12	117
Tend to disagree	113	14	11	12	97	6	6	5	40
Strongly disagree	83	9	10	5	66	4	11	1	38
Don't know	139	23	19	10	115	7	15	2	42
Net: Agree	1483	189	208	152	1255	72	120	36	603
Net: Disagree	196	24	21	16	163	10	18	5	78

Page 177 of 293

YouGov What the world thinks

UK Sample: 11th - 12th March 2019

Working status Total ALL Married/ Civil Working part Full time Not working/ Living as WORKERS Retired Unemployed student Other married time Partnership (NET) To what extent do you agree or disagree with the following statements? (Please select one option on each row) VLN_Q1_1. The NHS should continue to provide free healthcare to everyone in the UK VLN_Q1_3. I would be happy to have my personal health data anonymised, combined with that of other people, and used to improve healthcare for my community Unweighted base Base: All UK Adults Strongly agree Tend to agree Neither agree nor disagree Tend to disagree Strongly disagree Don't know Net: Agree Net: Disagree

Page 178 of 293



UK Sample: 11th - 12th March 2019

YouGov [®] What the world thinks		Marital Status			Children in Household					
	Total	Separated/ Divorced	Widowed	Never Married	0	1	2	3+	ALL WITH CHILDREN IN HOUSEHOLD (NET)	
To what extent do you agree or disagree with the following statements? (Please select one option on each row)										
VLN_Q1_1. The NHS should continue to provide free healthcare to everyone in the UK VLN_Q1_3. I would be happy to have my personal health data anonymised, combined with that of other people, and used to improve healthcare for my community										
Unweighted base	2081	218	73	560	1472	208	180	70	458	
Base: All UK Adults	2081	209	67	607	1452	219	171	72	463	
Strongly agree	716	76	15	215	502	82	57	18	157	
Tend to agree	767	66	30	219	545	82	51	27	160	
Neither agree nor disagree	263	22	9	75	179	21	30	13	64	
Tend to disagree	113	14	5	31	74	13	13	7	33	
Strongly disagree	83	17	2	25	65	5	5	3	13	
Don't know	139	14	5	41	87	16	16	3	36	
Net: Agree	1483	142	45	435	1047	164	108	46	318	
Net: Disagree	196	31	8	56	139	18	17	10	45	

Page 179 of 293

UK Sample: 11th - 12th March 2019



			Parent/ Guardian										
	Total	Total Refused		Not parent/ guardian	4 years and under	5 to 11 years	12 to 16 years	17 to 18 years	18 years and under				
lisagree with the lect one option on each													
inue to provide free													
ave my personal health that of other people, and y community													
Unweighted base	2081	151	1203	882	189	276	177	77	517				
Base: All UK Adults	2081	166	1160	926	184	271	175	77	511				
Strongly agree	716	57	399	319	71	92	56	30	178				
Tend to agree	767	61	424	347	52	95	59	30	178				
Neither agree nor disagree	263	20	163	100	30	46	18	7	74				

To what extent do you agree or disa following statements? (Please select

row) VLN_Q1_1. The NHS should continu healthcare to everyone in the UK VLN_Q1_3. I would be happy to hav data anonymised, combined with th

used to improve healthcare for my

r my community									
Unweighted base	2081	151	1203	882	189	276	177	77	517
Base: All UK Adults	2081	166	1160	926	184	271	175	77	511
Strongly agree	716	57	399	319	71	92	56	30	178
Tend to agree	767	61	424	347	52	95	59	30	178
Neither agree nor disagree	263	20	163	100	30	46	18	7	74
Tend to disagree	113	7	71	42	12	14	16	3	32
Strongly disagree	83	5	39	44	3	7	7	2	12
Don't know	139	16	64	75	16	16	19	5	38
Net: Agree	1483	118	822	666	123	188	115	60	356
Net: Disagree	196	12	110	86	15	21	23	5	44

Page 180 of 293

UK Sample: 11th - 12th March 2019

YouGov° What the world thinks						Social Media	a/ Messaging se	rvice (within the	last month)
	Total	Over 18 years	Facebook	Twitter	LinkedIn	Google+	Pinterest	Instagram	Snapchat
To what extent do you agree or disagree with the following statements? (Please select one option on each row)									
VLN_Q1_1. The NHS should continue to provide free healthcare to everyone in the UK VLN_Q1_3. I would be happy to have my personal health data anonymised, combined with that of other people, and used to improve healthcare for my community									
Unweighted base	2081	753	1399	623	303	177	265	532	250
Base: All UK Adults	2081	713	1403	637	301	183	265	551	277
Strongly agree	716	248	496	258	132	65	90	209	100
Tend to agree	767	266	501	221	105	57	92	189	96
Neither agree nor disagree	263	93	176	66	33	26	41	64	38
Tend to disagree	113	47	79	31	14	14	6	26	13
Strongly disagree	83	30	50	23	9	11	10	15	9
Don't know	139	29	101	39	9	11	26	46	22
Net: Agree	1483	515	997	479	237	122	182	399	196
Net: Disagree	196	77	129	54	22	25	16	41	22

Page 181 of 293

YouGov What the world thinks

UK Sample: 11th - 12th March 2019

Total	Facebook Messenger	WhatsApp	Skype

To what extent do you agree or disagree with the following statements? (Please select one option on each

row) VLN_Q1_1. The NHS should continue to provide free healthcare to everyone in the UK VLN_Q1_3. I would be happy to have my personal health data anonymised, combined with that of other people, and used to improve healthcare for my community

Unweighted base 2081 1099 1021 193 Base: All UK Adults 2081 1100 1020 193 Strongly agree 716 384 378 83 Tend to agree 767 402 360 67 Neither agree nor disagree 263 138 128 23	mmunity				
Strongly agree 716 384 378 83 Tend to agree 767 402 360 67	Unweighted base	2081	1099	1021	193
Tend to agree 767 402 360 67	Base: All UK Adults	2081	1100	1020	193
	Strongly agree	716	384	378	83
Neither agree nor disagree 263 138 128 23	Tend to agree	767	402	360	67
	her agree nor disagree	263	138	128	23
Tend to disagree 113 60 52 10	Tend to disagree	113	60	52	10
Strongly disagree 83 36 31 5	Strongly disagree	83	36	31	5
Don't know 139 80 70 6	Don't know	139	80	70	6
Net: Agree 1483 786 739 150	Net: Agree	1483	786	739	150
Net: Disagree 196 95 83 15	Net: Disagree	196	95	83	15

Page 182 of 293

UK Sample: 11th - 12th March 2019



	Ger	nder		Age						
Total	Male	Female	18-24	25-34	35-44	45-54	55+	ABC1		

To what extent do you agree or disagree with the following statements? (Please select one option on each row)

row) VLN_Q1_1. The NHS should continue to provide free healthcare to everyone in the UK VLN_Q1_4. I support the analysis of anonymised NHS patient data by medical researchers in order to develop better treatments and improve diagnosis, prevention and patient care for all NHS patients

s									
Unweighted base	2081	961	1120	170	318	379	367	847	1241
Base: All UK Adults	2081	1009	1072	231	315	364	364	807	1186
Strongly agree	802	437	365	89	139	136	132	306	495
Tend to agree	774	366	408	85	98	123	141	327	432
Neither agree nor disagree	244	109	135	21	40	47	49	86	120
Tend to disagree	49	18	31	2	6	8	8	26	28
Strongly disagree	31	17	15	2	5	4	5	16	18
Don't know	181	63	118	32	27	46	30	46	93
Net: Agree	1576	803	773	174	237	259	273	633	927
Net: Disagree	80	35	45	4	11	11	13	42	46

Page 183 of 293

UK Sample: 11th - 12th March 2019

YouGov What the world thinks		Grade					Region		
	Total	C2DE	North	Midlands	East	London	South	England (NET)	Wales
To what extent do you agree or disagree with the following statements? (Please select one option on each row)									
VLN_Q1_1. The NHS should continue to provide free nealthcare to everyone in the UK VLN_Q1_4. I support the analysis of anonymised NHS patient data by medical researchers in order to develop petter treatments and improve diagnosis, prevention and									
patient care for all NHS patients	20.94	940	400	222	101	220	511	17/2	06
Unweighted base Base: All UK Adults	2081 2081	840 895	488	333 335	191 179	220 273	478	1743 1750	96 100
Base: All OK Adults	2061	695	400	330	179	213	470	1750	100

Unweighted base	2081	840	488	333	191	220	511	1743	96
Base: All UK Adults	2081	895	485	335	179	273	478	1750	100
Strongly agree	802	307	182	128	62	112	194	679	40
Tend to agree	774	342	182	120	75	84	187	648	37
Neither agree nor disagree	244	124	63	40	24	34	44	204	12
Tend to disagree	49	21	9	8	3	6	15	41	2
Strongly disagree	31	13	11	6	3	3	4	26	1
Don't know	181	88	38	34	12	34	34	153	9
Net: Agree	1576	649	365	247	137	196	381	1326	77
Net: Disagree	80	34	19	14	6	9	19	67	3

Page 184 of 293

UK Sample: 11th - 12th March 2019



								G
Total	Scotland	Northern Ireland	North East	North West	Yorkshire and the Humber	East Midlands	West Midlands	East of England

To what extent do you agree or disagree with the following statements? (Please select one option on each

row) VLN_Q1_1. The NHS should continue to provide free healthcare to everyone in the UK VLN_Q1_4. I support the analysis of anonymised NHS patient data by medical researchers in order to develop better treatments and improve diagnosis, prevention and patient care for all NHS patients

s									
Unweighted base	2081	184	58	85	213	190	159	174	191
Base: All UK Adults	2081	175	56	85	208	191	162	173	179
Strongly agree	802	66	17	46	74	63	60	68	62
Tend to agree	774	64	26	25	79	79	62	57	75
Neither agree nor disagree	244	19	9	6	31	27	26	14	24
Tend to disagree	49	4	2	1	6	2	2	6	3
Strongly disagree	31	5	-	2	5	3	1	5	3
Don't know	181	17	3	6	14	18	11	23	12
Net: Agree	1576	130	43	71	153	142	122	125	137
Net: Disagree	80	9	2	3	11	5	3	11	6

Page 185 of 293

UK Sample: 11th - 12th March 2019

YouGov What the world thinks		vernment Regi	on						
	Total	London	South East	South West	England (NET)	Wales	Scotland	Northern Ireland	Working full time
To what extent do you agree or disagree with the following statements? (Please select one option on each row)									
VLN_Q1_1. The NHS should continue to provide free healthcare to everyone in the UK VLN_Q1_4. I support the analysis of anonymised NHS patient data by medical researchers in order to develop better treatments and improve diagnosis, prevention and patient care for all NHS patients									
Unweighted base	2081	220	298	213	1743	96	184	58	834
Base: All UK Adults	2081	273	277	202	1750	100	175	56	841
Strongly agree	802	112	115	79	679	40	66	17	332
Tend to agree	774	84	110	77	648	37	64	26	310
Neither agree nor disagree	244	34	20	24	204	12	19	9	105
Tend to disagree	49	6	6	9	41	2	4	2	16
Strongly disagree	31	3	3	1	26	1	5	-	13
Don't know	181	34	23	11	153	9	17	3	65
Net: Agree	1576	196	225	156	1326	77	130	43	642
Net: Disagree	80	9	9	10	67	3	9	2	29

Page 186 of 293

UK Sample: 11th - 12th March 2019



			Working status					
Total	Working part time	ALL WORKERS (NET)	Full time student	Retired	Unemployed	Not working/ Other	Married/ Civil Partnership	Living as married

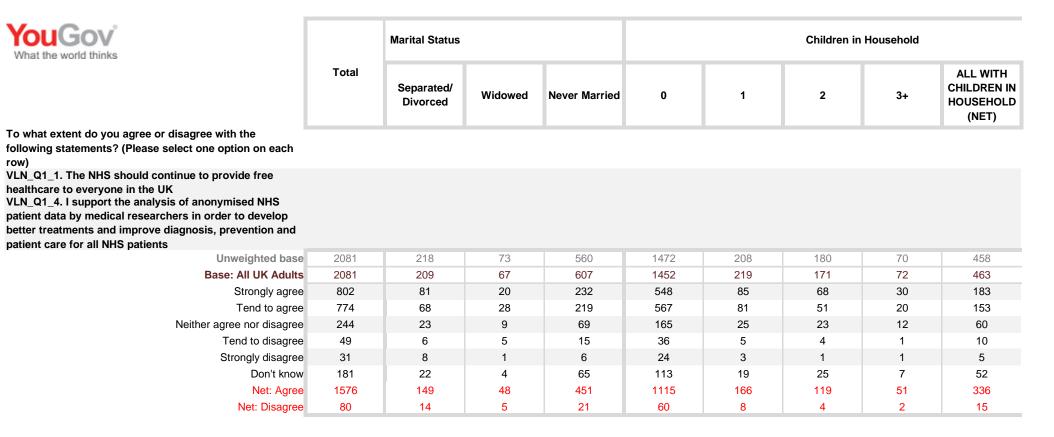
To what extent do you agree or disagree with the following statements? (Please select one option on each

row) VLN_Q1_1. The NHS should continue to provide free healthcare to everyone in the UK VLN_Q1_4. I support the analysis of anonymised NHS patient data by medical researchers in order to develop better treatments and improve diagnosis, prevention and patient care for all NHS patients

S									
Unweighted base	2081	302	1136	97	564	83	201	940	263
Base: All UK Adults	2081	306	1146	127	515	88	205	905	262
Strongly agree	802	103	435	58	202	32	75	355	101
Tend to agree	774	110	420	44	210	27	72	358	94
Neither agree nor disagree	244	45	150	11	49	11	23	101	35
Tend to disagree	49	8	24	1	16	3	5	22	2
Strongly disagree	31	1	14	1	12	1	4	10	4
Don't know	181	39	104	12	25	13	27	58	27
Net: Agree	1576	212	854	102	413	60	147	713	195
Net: Disagree	80	9	38	2	28	4	8	32	6

Page 187 of 293

UK Sample: 11th - 12th March 2019



Page 188 of 293

UK Sample: 11th - 12th March 2019



			Parent/ Guardian									
Total	Refused	Parent/ guardian (any age)	Not parent/ guardian	4 years and under	5 to 11 years	12 to 16 years	17 to 18 years	18 years and under				

To what extent do you agree or disagree with the following statements? (Please select one option on each row)

row) VLN_Q1_1. The NHS should continue to provide free healthcare to everyone in the UK VLN_Q1_4. I support the analysis of anonymised NHS patient data by medical researchers in order to develop better treatments and improve diagnosis, prevention and patient care for all NHS patients

s									
Unweighted base	2081	151	1203	882	189	276	177	77	517
Base: All UK Adults	2081	166	1160	926	184	271	175	77	511
Strongly agree	802	71	444	358	77	107	61	39	201
Tend to agree	774	54	431	348	50	89	65	23	172
Neither agree nor disagree	244	19	146	98	24	43	21	8	69
Tend to disagree	49	3	31	18	8	3	4	-	12
Strongly disagree	31	2	15	16	3	1	-	1	3
Don't know	181	17	92	89	22	28	24	7	55
Net: Agree	1576	125	876	706	127	196	126	62	373
Net: Disagree	80	5	47	34	11	4	4	1	15

Page 189 of 293

UK Sample: 11th - 12th March 2019



			Social Media/ Messaging service (within the last month)									
Total	Over 18 years	Facebook	Twitter	LinkedIn	Google+	Pinterest	Instagram	Snapchat				

To what extent do you agree or disagree with the following statements? (Please select one option on each row)

row) VLN_Q1_1. The NHS should continue to provide free healthcare to everyone in the UK VLN_Q1_4. I support the analysis of anonymised NHS patient data by medical researchers in order to develop better treatments and improve diagnosis, prevention and patient care for all NHS patients

S									
Unweighted base	2081	753	1399	623	303	177	265	532	250
Base: All UK Adults	2081	713	1403	637	301	183	265	551	277
Strongly agree	802	274	541	279	141	68	103	224	110
Tend to agree	774	282	516	231	110	65	97	190	83
Neither agree nor disagree	244	82	165	64	28	32	28	59	34
Tend to disagree	49	22	38	12	4	3	7	10	4
Strongly disagree	31	13	13	6	1	2	3	7	4
Don't know	181	41	129	46	17	13	26	61	43
Net: Agree	1576	556	1057	509	251	133	200	414	192
Net: Disagree	80	35	51	18	5	5	9	17	8

Page 190 of 293

UK Sample: 11th - 12th March 2019



Total	Facebook Messenger	WhatsApp	Skype

To what extent do you agree or disagree with the following statements? (Please select one option on each row)

row) VLN_Q1_1. The NHS should continue to provide free healthcare to everyone in the UK VLN_Q1_4. I support the analysis of anonymised NHS patient data by medical researchers in order to develop better treatments and improve diagnosis, prevention and patient care for all NHS patients

Unweighted base	2081	1099	1021	193
Base: All UK Adults	2081	1100	1020	193
Strongly agree	802	418	409	98
Tend to agree	774	405	365	63
Neither agree nor disagree	244	132	111	17
Tend to disagree	49	29	23	3
Strongly disagree	31	11	11	2
Don't know	181	104	100	11
Net: Agree	1576	824	774	161
Net: Disagree	80	40	34	4

Page 191 of 293

UK Sample: 11th - 12th March 2019



	Ger	nder		Social				
Total	Male	Female	18-24	25-34	35-44	45-54	55+	ABC1

To what extent do you agree or disagree with the following statements? (Please select one option on each

row) VLN_Q1_1. The NHS should continue to provide free healthcare to everyone in the UK

VLN_Q1_5. If analysis of anonymised NHS patient data leads to quicker diagnosis and more effective treatments, it would reduce the workload of doctors and nurses

of doctors and nurses									
Unweighted base	2081	961	1120	170	318	379	367	847	1241
Base: All UK Adults	2081	1009	1072	231	315	364	364	807	1186
Strongly agree	399	224	175	57	80	69	59	133	232
Tend to agree	859	448	411	102	126	134	153	345	499
Neither agree nor disagree	377	165	212	27	45	71	81	154	193
Tend to disagree	132	59	73	11	13	40	19	49	82
Strongly disagree	32	19	13	6	4	4	3	15	20
Don't know	281	94	187	28	47	45	50	111	161
Net: Agree	1259	672	586	160	206	203	212	478	731
Net: Disagree	164	78	86	17	17	44	22	64	102

Page 192 of 293

YouGov What the world thinks

UK Sample: 11th - 12th March 2019

		Grade					Region		
	Total	C2DE	North	Midlands	East	London	South	England (NET)	Wales
ree with the one option on each									
e to provide free									

To what extent do you agree or disagree with the following statements? (Please select one option on eac row) VLN_Q1_1. The NHS should continue to provide free healthcare to everyone in the UK

VLN_Q1_5. If analysis of anonymised NHS patient data leads to quicker diagnosis and more effective treatments, it would reduce the workload of doctors and nurses

Unweighted base	2081	840	488	333	191	220	511	1743	96
Base: All UK Adults	2081	895	485	335	179	273	478	1750	100
Strongly agree	399	168	104	61	34	44	94	337	20
Tend to agree	859	360	189	140	78	110	204	722	41
Neither agree nor disagree	377	184	85	60	39	55	80	320	17
Tend to disagree	132	50	35	21	8	14	33	111	4
Strongly disagree	32	12	12	5	2	3	7	28	-
Don't know	281	120	59	48	18	47	59	231	19
Net: Agree	1259	528	294	202	112	154	299	1060	60
Net: Disagree	164	63	47	26	10	17	41	140	4

Page 193 of 293

UK Sample: 11th - 12th March 2019



								Gı
Total	Scotland	Northern Ireland	North East	North West	Yorkshire and the Humber	East Midlands	West Midlands	East of England

To what extent do you agree or disagree with the following statements? (Please select one option on each

row) VLN_Q1_1. The NHS should continue to provide free healthcare to everyone in the UK

VLN_Q1_5. If analysis of anonymised NHS patient data leads to quicker diagnosis and more effective treatments, it would reduce the workload of doctors and nurses

f doctors and nurses									
Unweighted base	2081	184	58	85	213	190	159	174	191
Base: All UK Adults	2081	175	56	85	208	191	162	173	179
Strongly agree	399	34	9	18	49	38	28	34	34
Tend to agree	859	68	28	39	76	74	77	63	78
Neither agree nor disagree	377	29	10	9	41	36	32	28	39
Tend to disagree	132	13	5	8	15	12	5	16	8
Strongly disagree	32	4	-	1	6	4	4	1	2
Don't know	281	27	5	11	21	27	17	31	18
Net: Agree	1259	102	37	57	125	112	105	97	112
Net: Disagree	164	16	5	9	21	17	8	17	10

Page 194 of 293

UK Sample: 11th - 12th March 2019

YouGov What the world thinks		overnment Regi	on						
	Total	London	South East	South West	England (NET)	Wales	Scotland	Northern Ireland	Working full time
To what extent do you agree or disagree with the following statements? (Please select one option on each row)									
VLN_Q1_1. The NHS should continue to provide free healthcare to everyone in the UK									
VLN_Q1_5. If analysis of anonymised NHS patient data leads to quicker diagnosis and more effective treatments, it would reduce the workload of doctors and nurses									
Unweighted base	2081	220	298	213	1743	96	184	58	834
Base: All UK Adults	2081	273	277	202	1750	100	175	56	841
Strongly agree	399	44	59	36	337	20	34	9	187
Tend to agree	859	110	105	99	722	41	68	28	346
Neither agree nor disagree	377	55	54	26	320	17	29	10	129
Tend to disagree	132	14	18	15	111	4	13	5	67
Strongly disagree	32	3	6	2	28	-	4	-	16
Don't know	281	47	35	24	231	19	27	5	95
Net: Agree	1259	154	164	135	1060	60	102	37	534
Net: Disagree	164	17	23	17	140	4	16	5	83

Page 195 of 293

UK Sample: 11th - 12th March 2019



Total	Working part time	ALL WORKERS (NET)	Full time student	Retired	Unemployed	Not working/ Other	Married/ Civil Partnership	Living as married

To what extent do you agree or disagree with the following statements? (Please select one option on each

row) VLN_Q1_1. The NHS should continue to provide free healthcare to everyone in the UK

VLN_Q1_5. If analysis of anonymised NHS patient data leads to quicker diagnosis and more effective treatments, it would reduce the workload of doctors and nurses

of doctors and nurses									
Unweighted base	2081	302	1136	97	564	83	201	940	263
Base: All UK Adults	2081	306	1146	127	515	88	205	905	262
Strongly agree	399	55	242	23	82	14	39	160	55
Tend to agree	859	115	462	59	231	36	71	395	100
Neither agree nor disagree	377	63	192	21	103	19	41	179	52
Tend to disagree	132	22	89	5	22	8	9	61	15
Strongly disagree	32	3	19	3	7	1	2	9	2
Don't know	281	48	143	16	69	10	42	102	38
Net: Agree	1259	170	704	82	313	50	110	554	154
Net: Disagree	164	25	108	8	29	8	11	70	17

Page 196 of 293

UK Sample: 11th - 12th March 2019

YouGov What the world thinks		Marital Status			Children in Household					
	Total	Separated/ Divorced	Widowed	Never Married	0	1	2	3+	ALL WITH CHILDREN IN HOUSEHOLD (NET)	
To what extent do you agree or disagree with the following statements? (Please select one option on each row)										
VLN_Q1_1. The NHS should continue to provide free healthcare to everyone in the UK										
VLN_Q1_5. If analysis of anonymised NHS patient data leads to quicker diagnosis and more effective treatments, it would reduce the workload of doctors and nurses										
Unweighted base	2081	218	73	560	1472	208	180	70	458	
Base: All UK Adults	2081	209	67	607	1452	219	171	72	463	
Strongly agree	399	42	9	126	254	45	36	17	98	
Tend to agree	859	79	27	252	620	101	60	24	184	
Neither agree nor disagree	377	32	12	94	267	32	32	16	80	
Tend to disagree	132	15	4	35	86	16	14	8	37	
Strongly disagree	32	7	1	11	23	2	3	-	5	
Don't know	281	34	14	89	202	23	27	8	58	
Net: Agree	1259	121	36	378	874	146	95	41	282	
Net: Disagree	164	22	5	46	109	18	16	8	43	

Page 197 of 293

UK Sample: 11th - 12th March 2019



			Parent/ Guardian										
Total	Refused	Parent/ guardian (any age)	Not parent/ guardian	4 years and under	5 to 11 years	12 to 16 years	17 to 18 years	18 years and under					

To what extent do you agree or disagree with the following statements? (Please select one option on each

row) VLN_Q1_1. The NHS should continue to provide free healthcare to everyone in the UK

VLN_Q1_5. If analysis of anonymised NHS patient data leads to quicker diagnosis and more effective treatments, it would reduce the workload of doctors and nurses

or doctors and nurses									
Unweighted base	2081	151	1203	882	189	276	177	77	517
Base: All UK Adults	2081	166	1160	926	184	271	175	77	511
Strongly agree	399	48	220	179	51	58	33	17	111
Tend to agree	859	55	466	395	56	107	78	31	197
Neither agree nor disagree	377	30	226	152	37	50	22	11	89
Tend to disagree	132	9	83	51	21	23	9	6	43
Strongly disagree	32	4	19	13	3	-	1	4	7
Don't know	281	21	146	135	17	33	30	9	65
Net: Agree	1259	103	686	574	107	165	112	48	308
Net: Disagree	164	13	102	64	24	23	10	10	50

Page 198 of 293

UK Sample: 11th - 12th March 2019



		Social Media/ Messaging service (within the last month)										
Total	Over 18 years	Facebook	Twitter	LinkedIn	Google+	Pinterest	Instagram	Snapchat				

To what extent do you agree or disagree with the following statements? (Please select one option on each

row) VLN_Q1_1. The NHS should continue to provide free healthcare to everyone in the UK

VLN_Q1_5. If analysis of anonymised NHS patient data leads to quicker diagnosis and more effective treatments, it would reduce the workload of doctors and nurses

of doctors and nurses									
Unweighted base	2081	753	1399	623	303	177	265	532	250
Base: All UK Adults	2081	713	1403	637	301	183	265	551	277
Strongly agree	399	119	271	137	71	37	50	116	71
Tend to agree	859	304	563	268	122	74	113	224	111
Neither agree nor disagree	377	148	265	106	57	44	45	98	39
Tend to disagree	132	45	83	39	17	8	12	29	12
Strongly disagree	32	13	21	8	6	3	2	8	3
Don't know	281	84	200	79	28	17	42	77	42
Net: Agree	1259	423	834	405	192	111	164	340	181
Net: Disagree	164	58	104	48	24	11	14	36	15

Page 199 of 293

YouGov What the world thinks

UK Sample: 11th - 12th March 2019



To what extent do you agree or disagree with the following statements? (Please select one option on each row)

row) VLN_Q1_1. The NHS should continue to provide free healthcare to everyone in the UK

VLN_Q1_5. If analysis of anonymised NHS patient data leads to quicker diagnosis and more effective treatments, it would reduce the workload of doctors and nurses

Unweighted base	2081	1099	1021	193
Base: All UK Adults	2081	1100	1020	193
Strongly agree	399	207	206	41
Tend to agree	859	441	403	81
Neither agree nor disagree	377	203	181	40
Tend to disagree	132	58	72	16
Strongly disagree	32	18	15	2
Don't know	281	173	143	14
Net: Agree	1259	648	609	122
Net: Disagree	164	76	87	18

Page 200 of 293

UK Sample: 11th - 12th March 2019



	Ger	nder			Age			Social
Total	Male	Female	18-24	25-34	35-44	45-54	55+	ABC1

To what extent do you agree or disagree with the following statements? (Please select one option on each

row) VLN_Q1_1. The NHS should continue to provide free healthcare to everyone in the UK

VLN_Q1_6. If analysis of anonymised NHS patient data leads to quicker diagnosis and more effective treatments, it would reduce the financial pressure on the NHS

essure on the NHS									
Unweighted base	2081	961	1120	170	318	379	367	847	1241
Base: All UK Adults	2081	1009	1072	231	315	364	364	807	1186
Strongly agree	425	243	183	54	86	68	73	144	252
Tend to agree	846	420	426	91	121	142	163	329	497
Neither agree nor disagree	363	163	200	24	44	69	63	163	182
Tend to disagree	108	58	50	19	20	20	11	39	68
Strongly disagree	32	15	17	2	2	2	5	21	18
Don't know	306	109	197	42	42	63	49	111	169
Net: Agree	1272	663	608	145	207	211	236	473	749
Net: Disagree	141	74	67	21	22	21	16	60	86

Page 201 of 293

UK Sample: 11th - 12th March 2019

YouGov What the world thinks		Grade					Region		
	Total	C2DE	North	Midlands	East	London	South	England (NET)	Wales
To what extent do you agree or disagree with the following statements? (Please select one option on each row)									

following statements? (Please select one row) VLN_Q1_1. The NHS should continue to provide free healthcare to everyone in the UK

VLN_Q1_6. If analysis of anonymised NHS patient data leads to quicker diagnosis and more effective treatments, it would reduce the financial pressure on the NHS

Unweighted base	2081	840	488	333	191	220	511	1743	96
Base: All UK Adults	2081	895	485	335	179	273	478	1750	100
Strongly agree	425	174	99	68	32	55	99	352	25
Tend to agree	846	349	198	143	79	104	195	719	41
Neither agree nor disagree	363	181	84	49	34	55	79	301	18
Tend to disagree	108	40	25	16	10	17	26	94	1
Strongly disagree	32	15	8	6	3	1	7	25	1
Don't know	306	137	72	53	22	40	72	260	15
Net: Agree	1272	522	297	211	110	159	294	1071	65
Net: Disagree	141	54	33	22	13	18	33	118	2

Page 202 of 293

UK Sample: 11th - 12th March 2019



								Gı
Total	Scotland	Northern Ireland	North East	North West	Yorkshire and the Humber	East Midlands	West Midlands	East of England

To what extent do you agree or disagree with the following statements? (Please select one option on each

row) VLN_Q1_1. The NHS should continue to provide free healthcare to everyone in the UK

VLN_Q1_6. If analysis of anonymised NHS patient data leads to quicker diagnosis and more effective treatments, it would reduce the financial pressure on the NHS

ssure on the NHS									
Unweighted base	2081	184	58	85	213	190	159	174	191
Base: All UK Adults	2081	175	56	85	208	191	162	173	179
Strongly agree	425	35	14	22	51	26	29	38	32
Tend to agree	846	67	20	36	77	85	73	70	79
Neither agree nor disagree	363	31	13	11	38	35	25	24	34
Tend to disagree	108	12	2	3	13	10	10	6	10
Strongly disagree	32	5	2	1	4	3	2	4	3
Don't know	306	25	6	13	26	33	23	30	22
Net: Agree	1272	102	34	58	128	110	103	109	110
Net: Disagree	141	17	3	3	17	13	12	10	13

Page 203 of 293

UK Sample: 11th - 12th March 2019

YouGov What the world thinks		overnment Regi	overnment Region							
	Total	London	South East	South West	England (NET)	Wales	Scotland	Northern Ireland	Working full time	
To what extent do you agree or disagree with the following statements? (Please select one option on each row)										
VLN_Q1_1. The NHS should continue to provide free healthcare to everyone in the UK										
VLN_Q1_6. If analysis of anonymised NHS patient data leads to quicker diagnosis and more effective treatments, it would reduce the financial pressure on the NHS										
Unweighted base	2081	220	298	213	1743	96	184	58	834	
Base: All UK Adults	2081	273	277	202	1750	100	175	56	841	
Strongly agree	425	55	60	38	352	25	35	14	183	
Tend to agree	846	104	107	88	719	41	67	20	362	
Neither agree nor disagree	363	55	43	37	301	18	31	13	132	
Tend to disagree	108	17	15	11	94	1	12	2	51	
Strongly disagree	32	1	5	2	25	1	5	2	13	
Don't know	306	40	46	26	260	15	25	6	100	
Net: Agree	1272	159	167	126	1071	65	102	34	544	
Net: Disagree	141	18	20	13	118	2	17	3	64	

Page 204 of 293

UK Sample: 11th - 12th March 2019



Total	Working part time	ALL WORKERS (NET)	Full time student	Retired	Unemployed	Not working/ Other	Married/ Civil Partnership	Living as married

To what extent do you agree or disagree with the following statements? (Please select one option on each

row) VLN_Q1_1. The NHS should continue to provide free healthcare to everyone in the UK

VLN_Q1_6. If analysis of anonymised NHS patient data leads to quicker diagnosis and more effective treatments, it would reduce the financial pressure on the NHS

ressure on the NHS									
Unweighted base	2081	302	1136	97	564	83	201	940	263
Base: All UK Adults	2081	306	1146	127	515	88	205	905	262
Strongly agree	425	62	245	32	86	20	43	166	57
Tend to agree	846	101	463	57	220	25	82	399	104
Neither agree nor disagree	363	68	200	10	99	18	35	168	51
Tend to disagree	108	13	64	4	27	5	8	45	14
Strongly disagree	32	4	17	1	12	1	1	9	2
Don't know	306	57	157	24	71	18	35	118	34
Net: Agree	1272	163	707	89	306	45	125	565	162
Net: Disagree	141	17	81	4	39	6	9	54	16

Page 205 of 293

UK Sample: 11th - 12th March 2019

YouGov What the world thinks		Marital Status			Children in Household				
	Total	Separated/ Divorced	Widowed	Never Married	0	1	2	3+	ALL WITH CHILDREN IN HOUSEHOLD (NET)
To what extent do you agree or disagree with the following statements? (Please select one option on each row)									
VLN_Q1_1. The NHS should continue to provide free healthcare to everyone in the UK									
VLN_Q1_6. If analysis of anonymised NHS patient data leads to quicker diagnosis and more effective treatments, it would reduce the financial pressure on the NHS									
Unweighted base	2081	218	73	560	1472	208	180	70	458
Base: All UK Adults	2081	209	67	607	1452	219	171	72	463
Strongly agree	425	43	10	143	285	51	36	14	100
Tend to agree	846	78	26	230	597	100	62	23	185
Neither agree nor disagree	363	33	16	85	259	29	31	19	79
Tend to disagree	108	8	1	37	66	12	13	4	29
Strongly disagree	32	12	2	7	27	3	-	1	4
Don't know	306	33	12	105	217	25	29	12	66
Net: Agree	1272	121	36	372	883	151	98	37	285
Net: Disagree	141	21	3	44	94	15	13	5	32

Page 206 of 293

UK Sample: 11th - 12th March 2019



		Parent/ Guardian										
Total	Refused	Parent/ guardian (any age)	Not parent/ guardian	4 years and under	5 to 11 years	12 to 16 years	17 to 18 years	18 years and under				

To what extent do you agree or disagree with the following statements? (Please select one option on each

row) VLN_Q1_1. The NHS should continue to provide free healthcare to everyone in the UK

VLN_Q1_6. If analysis of anonymised NHS patient data leads to quicker diagnosis and more effective treatments, it would reduce the financial pressure on the NHS

ssure on the NHS									
Unweighted base	2081	151	1203	882	189	276	177	77	517
Base: All UK Adults	2081	166	1160	926	184	271	175	77	511
Strongly agree	425	40	225	202	41	56	36	19	110
Tend to agree	846	64	473	376	70	106	71	30	204
Neither agree nor disagree	363	25	225	138	34	51	25	12	85
Tend to disagree	108	13	62	47	15	14	9	5	34
Strongly disagree	32	1	20	12	2	5	1	1	7
Don't know	306	23	155	153	21	39	32	10	72
Net: Agree	1272	104	698	577	111	163	108	49	315
Net: Disagree	141	15	82	59	17	18	10	6	40

Page 207 of 293

UK Sample: 11th - 12th March 2019



					Social Media	a/ Messaging se	rvice (within the	last month)
Total	Over 18 years	Facebook	Twitter	LinkedIn	Google+	Pinterest	Instagram	Snapchat

To what extent do you agree or disagree with the following statements? (Please select one option on each

row) VLN_Q1_1. The NHS should continue to provide free healthcare to everyone in the UK

VLN_Q1_6. If analysis of anonymised NHS patient data leads to quicker diagnosis and more effective treatments, it would reduce the financial pressure on the NHS

ssure on the NHS									
Unweighted base	2081	753	1399	623	303	177	265	532	250
Base: All UK Adults	2081	713	1403	637	301	183	265	551	277
Strongly agree	425	130	279	147	82	39	56	110	66
Tend to agree	846	296	559	258	132	68	111	226	101
Neither agree nor disagree	363	149	251	103	31	42	46	93	38
Tend to disagree	108	30	69	31	23	7	9	24	12
Strongly disagree	32	17	20	11	5	6	2	8	3
Don't know	306	91	224	87	28	20	40	91	56
Net: Agree	1272	426	838	405	214	108	167	335	168
Net: Disagree	141	47	89	42	28	14	11	32	15

Page 208 of 293

YouGov What the world thinks

UK Sample: 11th - 12th March 2019



To what extent do you agree or disagree with the following statements? (Please select one option on each row)

row) VLN_Q1_1. The NHS should continue to provide free healthcare to everyone in the UK

VLN_Q1_6. If analysis of anonymised NHS patient data leads to quicker diagnosis and more effective treatments, it would reduce the financial pressure on the NHS

Unweighted base	2081	1099	1021	193
Base: All UK Adults	2081	1100	1020	193
Strongly agree	425	223	217	43
Tend to agree	846	443	404	81
Neither agree nor disagree	363	189	176	34
Tend to disagree	108	48	51	13
Strongly disagree	32	17	13	1
Don't know	306	180	160	21
Net: Agree	1272	666	620	125
Net: Disagree	141	64	63	14

Page 209 of 293



UK Sample: 11th - 12th March 2019

YouGov What the world thinks		Gender		Age					
	Total	Male	Female	18-24	25-34	35-44	45-54	55+	ABC1
o what extent do you agree or disagree with the ollowing statements? (Please select one option on each ow)									
LN_Q1_1. The NHS should continue to provide free ealthcare to everyone in the UK LN_Q1_7. The NHS should receive a fair share of any nancial gains made from medical discoveries resulting									
om analysis of anonymised NHS patient data									
	2081	961	1120	170	318	379	367	847	1241
om analysis of anonymised NHS patient data	2081 2081	961 1009	1120 1072	170 231	318 315	379 364	367 364	847 807	1241 1186
om analysis of anonymised NHS patient data Unweighted base									
om analysis of anonymised NHS patient data Unweighted base Base: All UK Adults	2081	1009	1072	231	315	364	364	807	1186
om analysis of anonymised NHS patient data Unweighted base Base: All UK Adults Strongly agree	2081 1055	1009 565	1072 490	231 115	315 166	364 184	364 180	807 409	1186 633
om analysis of anonymised NHS patient data Unweighted base Base: All UK Adults Strongly agree Tend to agree	2081 1055 725	1009 565 329	1072 490 396	231 115 73	315 166 94	364 184 117	364 180 128	807 409 313	1186 633 396
om analysis of anonymised NHS patient data Unweighted base Base: All UK Adults Strongly agree Tend to agree Neither agree nor disagree	2081 1055 725 133	1009 565 329 56	1072 490 396 77	231 115 73 11	315 166 94 26	364 184 117 30	364 180 128 25	807 409 313 41	1186 633 396 72
om analysis of anonymised NHS patient data Unweighted base Base: All UK Adults Strongly agree Tend to agree Neither agree nor disagree Tend to disagree	2081 1055 725 133 27	1009 565 329 56 8	1072 490 396 77 19	231 115 73 11 6	315 166 94 26 7	364 184 117 30 2	364 180 128 25 3	807 409 313 41 10	1186 633 396 72 14
om analysis of anonymised NHS patient data Unweighted base Base: All UK Adults Strongly agree Tend to agree Neither agree nor disagree Tend to disagree Strongly disagree	2081 1055 725 133 27 15	1009 565 329 56 8 11	1072 490 396 77 19 3	231 115 73 11 6 6	315 166 94 26 7 1	364 184 117 30 2 1	364 180 128 25 3 4	807 409 313 41 10 3	1186 633 396 72 14 12

Page 210 of 293



UK Sample: 11th - 12th March 2019

YouGov What the world thinks		Grade Region							
	Total	C2DE	North	Midlands	East	London	South	England (NET)	Wales
To what extent do you agree or disagree with the following statements? (Please select one option on each row)									
VLN_Q1_1. The NHS should continue to provide free healthcare to everyone in the UK VLN_Q1_7. The NHS should receive a fair share of any financial gains made from medical discoveries resulting from analysis of anonymised NHS patient data									
Unweighted base	2081	840	488	333	191	220	511	1743	96
Base: All UK Adults	2081	895	485	335	179	273	478	1750	100
Strongly agree	1055	422	261	156	87	134	250	889	55
Tend to agree	725	329	162	123	73	81	166	604	35
Neither agree nor disagree	133	61	32	31	14	18	24	120	3
Tend to disagree	27	13	4	1	2	8	10	25	-
Strongly disagree	15	3	4	1	-	4	2	11	-
Don't know	126	66	22	23	3	27	27	102	7
Net: Agree	1780	751	423	279	160	215	416	1493	90
	42	17	9	2	2	12	11	36	

Page 211 of 293



UK Sample: 11th - 12th March 2019

What the world thinks										
	Total	Scotland	Northern Ireland	North East	North West	Yorkshire and the Humber	East Midlands	West Midlands	East of England	
o what extent do you agree or disagree with the llowing statements? (Please select one option on each w)										
LN_Q1_1. The NHS should continue to provide free ealthcare to everyone in the UK LN_Q1_7. The NHS should receive a fair share of any										
ancial gains made from medical discoveries resulting om analysis of anonymised NHS patient data	2004	404	50	05	010	100	450	474	404	
ancial gains made from medical discoveries resulting om analysis of anonymised NHS patient data Unweighted base	2081	184	58	85	213	190	159	174	191	
ancial gains made from medical discoveries resulting m analysis of anonymised NHS patient data Unweighted base Base: All UK Adults	2081	175	56	85	208	191	162	173	179	
ncial gains made from medical discoveries resulting n analysis of anonymised NHS patient data Unweighted base Base: All UK Adults Strongly agree	2081 1055	175 87	56 24	85 51	208 117	191 93	162 84	173 72	179 87	
ancial gains made from medical discoveries resulting m analysis of anonymised NHS patient data Unweighted base Base: All UK Adults Strongly agree Tend to agree	2081 1055 725	175 87 61	56 24 25	85 51 27	208 117 62	191 93 73	162 84 55	173 72 67	179 87 73	
ncial gains made from medical discoveries resulting n analysis of anonymised NHS patient data Unweighted base Base: All UK Adults Strongly agree Tend to agree Neither agree nor disagree	2081 1055 725 133	175 87	56 24 25 1	85 51	208 117 62 19	191 93 73 9	162 84 55 16	173 72	179 87 73 14	
ncial gains made from medical discoveries resulting n analysis of anonymised NHS patient data Unweighted base Base: All UK Adults Strongly agree Tend to agree Neither agree nor disagree Tend to disagree	2081 1055 725 133 27	175 87 61 9 -	56 24 25	85 51 27 3	208 117 62 19 1	191 93 73 9 2	162 84 55	173 72 67 16 -	179 87 73	
ncial gains made from medical discoveries resulting n analysis of anonymised NHS patient data Unweighted base Base: All UK Adults Strongly agree Tend to agree Neither agree nor disagree Tend to disagree Strongly disagree	2081 1055 725 133 27 15	175 87 61 9 - 4	56 24 25 1 2 -	85 51 27 3 1 -	208 117 62 19 1 2	191 93 73 9 2 2 2	162 84 55 16 1 -	173 72 67 16 - 1	179 87 73 14 2 -	
ancial gains made from medical discoveries resulting m analysis of anonymised NHS patient data Unweighted base Base: All UK Adults Strongly agree Tend to agree Neither agree nor disagree Tend to disagree	2081 1055 725 133 27	175 87 61 9 -	56 24 25 1 2	85 51 27 3 1	208 117 62 19 1	191 93 73 9 2	162 84 55 16 1	173 72 67 16 -	179 87 73 14 2	

Page 212 of 293



UK Sample: 11th - 12th March 2019

YouGov What the world thinks		overnment Region								
	Total	London	South East	South West	England (NET)	Wales	Scotland	Northern Ireland	Working ful time	
To what extent do you agree or disagree with the following statements? (Please select one option on each row)										
VLN_Q1_1. The NHS should continue to provide free healthcare to everyone in the UK VLN_Q1_7. The NHS should receive a fair share of any financial gains made from medical discoveries resulting from analysis of anonymised NHS patient data										
Unweighted base	2081	220	298	213	1743	96	184	58	834	
Base: All UK Adults	2081	273	277	202	1750	100	175	56	841	
Strongly agree	1055	134	152	98	889	55	87	24	443	
Tend to agree	725	81	83	83	604	35	61	25	283	
Neither agree nor disagree	133	18	14	10	120	3	9	1	58	
Tend to disagree	27	8	7	3	25	-	-	2	4	
Strongly disagree	15	4	2	-	11	-	4	-	5	
Don't know	126	27	19	8	102	7	14	4	47	
Net: Agree	1780	215	235	181	1493	90	148	50	727	
Net: Disagree	42	12	8	3	36	_	4	2	9	

Page 213 of 293

YouGov What the world thinks

UK Sample: 11th - 12th March 2019

Working status Total ALL Married/ Civil Living as Full time Working part Not working/ WORKERS Retired Unemployed student Other Partnership married time (NET) To what extent do you agree or disagree with the following statements? (Please select one option on each row) VLN_Q1_1. The NHS should continue to provide free healthcare to everyone in the UK VLN_Q1_7. The NHS should receive a fair share of any financial gains made from medical discoveries resulting from analysis of anonymised NHS patient data Unweighted base Base: All UK Adults Strongly agree Tend to agree Neither agree nor disagree Tend to disagree -Strongly disagree -Don't know Net: Agree Net: Disagree

Page 214 of 293



UK Sample: 11th - 12th March 2019

YouGov What the world thinks		Marital Status			Children in Household					
	Total	Separated/ Divorced	Widowed	Never Married	0	1	2	3+	ALL WITH CHILDREN IN HOUSEHOLD (NET)	
To what extent do you agree or disagree with the following statements? (Please select one option on each row)										
VLN_Q1_1. The NHS should continue to provide free healthcare to everyone in the UK VLN_Q1_7. The NHS should receive a fair share of any financial gains made from medical discoveries resulting from analysis of anonymised NHS patient data										
Unweighted base	2081	218	73	560	1472	208	180	70	458	
Base: All UK Adults	2081	209	67	607	1452	219	171	72	463	
Strongly agree	1055	99	31	308	720	111	101	28	241	
Tend to agree	725	78	25	197	537	76	45	28	150	
Neither agree nor disagree	133	12	6	38	90	8	10	10	29	
Tend to disagree	27	2	1	15	18	2	2	1	5	
Strongly disagree	15	3	-	3	7	6	-	-	6	
Don't know	126	15	4	45	80	15	13	4	32	
Net: Agree	1780	176	56	505	1257	187	147	56	390	
Net: Disagree	42	5	1	19	26	9	2	1	12	

Page 215 of 293



UK Sample: 11th - 12th March 2019



YouGov What the world thinks		Parent/ Guardian									
	Total	Refused	Parent/ guardian (any age)	Not parent/ guardian	4 years and under	5 to 11 years	12 to 16 years	17 to 18 years	18 years and under		
To what extent do you agree or disagree with the following statements? (Please select one option on each row)											
VLN_Q1_1. The NHS should continue to provide free healthcare to everyone in the UK VLN_Q1_7. The NHS should receive a fair share of any financial gains made from medical discoveries resulting from analysis of anonymised NHS patient data											
Unweighted base	2081	151	1203	882	189	276	177	77	517		
Base: All UK Adults	2081	166	1160	926	184	271	175	77	511		
Strongly agree	1055	94	605	453	103	151	82	46	273		
Tend to agree	725	39	399	328	47	74	62	21	156		
Neither agree nor disagree	133	14	77	56	18	26	9	5	39		
Tend to disagree	27	3	13	14	2	2	2	1	5		
Strongly disagree	15	1	8	6	-	-	4	-	4		
Don't know	126	15	58	69	13	18	17	3	34		
Net: Agree	1780	133	1004	781	150	225	143	68	429		
Net: Disagree	42	4	21	20	2	2	5	1	9		

Page 216 of 293

UK Sample: 11th - 12th March 2019

YouGov [®] What the world thinks						Social Media	a/ Messaging se	rvice (within the	last month)
	Total	Over 18 years	Facebook	Twitter	LinkedIn	Google+	Pinterest	Instagram	Snapchat
To what extent do you agree or disagree with the following statements? (Please select one option on each row)									
VLN_Q1_1. The NHS should continue to provide free healthcare to everyone in the UK VLN_Q1_7. The NHS should receive a fair share of any financial gains made from medical discoveries resulting from analysis of anonymised NHS patient data									
Unweighted base	2081	753	1399	623	303	177	265	532	250
Base: All UK Adults	2081	713	1403	637	301	183	265	551	277
Strongly agree	1055	368	706	344	173	95	138	286	135
Tend to agree	725	263	499	215	102	60	92	180	91
Neither agree nor disagree	133	43	79	37	12	13	12	27	13
Tend to disagree	27	9	17	5	3	3	4	7	5
Strongly disagree	15	5	11	3	2	1	1	5	3
Don't know	126	25	91	33	10	11	19	45	29
Net: Agree	1780	631	1205	559	275	155	230	466	227
Net: Disagree	42	14	27	8	5	4	4	12	8

Page 217 of 293

YouGov What the world thinks

UK Sample: 11th - 12th March 2019

Total	Facebook Messenger	WhatsApp	Skype

To what extent do you agree or disagree with the following statements? (Please select one option on each row)

row) VLN_Q1_1. The NHS should continue to provide free healthcare to everyone in the UK VLN_Q1_7. The NHS should receive a fair share of any financial gains made from medical discoveries resulting from analysis of anonymised NHS patient data

S patient data				
Unweighted base	2081	1099	1021	193
Base: All UK Adults	2081	1100	1020	193
Strongly agree	1055	563	535	110
Tend to agree	725	383	342	60
Neither agree nor disagree	133	62	52	12
Tend to disagree	27	15	15	2
Strongly disagree	15	6	9	-
Don't know	126	70	66	10
Net: Agree	1780	946	878	169
Net: Disagree	42	22	24	2

Page 218 of 293

UK Sample: 11th - 12th March 2019



	Ger	nder		Social				
Total	Male	Female	18-24	25-34	35-44	45-54	55+	ABC1

To what extent do you agree or disagree with the following statements? (Please select one option on each

row) VLN_Q1_1. The NHS should continue to provide free healthcare to everyone in the UK VLN_Q1_8. The Government should ensure that both the NHS and UK taxpayers benefit from medical discoveries and financial gains resulting from analysis of anonymised

NHS patient data

om analysis of anonymised									
Unweighted base	2081	961	1120	170	318	379	367	847	1241
Base: All UK Adults	2081	1009	1072	231	315	364	364	807	1186
Strongly agree	943	532	411	96	148	157	160	382	552
Tend to agree	750	346	404	90	94	128	133	306	428
Neither agree nor disagree	176	68	108	14	31	31	30	70	98
Tend to disagree	32	11	21	3	6	5	6	12	16
Strongly disagree	16	11	5	3	4	1	3	5	8
Don't know	164	42	123	26	32	41	33	32	84
Net: Agree	1693	877	815	185	242	285	293	688	980
Net: Disagree	48	22	26	6	10	6	9	17	25

Page 219 of 293

YouGov What the world thinks

UK Sample: 11th - 12th March 2019

	Grade					Region		
Total	C2DE	North	Midlands	East	London	South	England (NET)	Wales

To what extent do you agree or disagree with the following statements? (Please select one option on each row)

row) VLN_Q1_1. The NHS should continue to provide free healthcare to everyone in the UK VLN_Q1_8. The Government should ensure that both the NHS and UK taxpayers benefit from medical discoveries and financial gains resulting from analysis of anonymised

NHS patient data

Unweighted base	2081	840	488	333	191	220	511	1743	96
Base: All UK Adults	2081	895	485	335	179	273	478	1750	100
Strongly agree	943	391	225	151	79	120	216	790	43
Tend to agree	750	322	168	121	69	96	178	631	40
Neither agree nor disagree	176	78	37	35	17	24	33	146	7
Tend to disagree	32	16	9	3	2	4	10	28	1
Strongly disagree	16	8	4	1	-	-	8	13	-
Don't know	164	81	43	24	12	29	34	142	9
Net: Agree	1693	713	392	272	148	216	393	1421	84
Net: Disagree	48	24	12	4	2	4	19	40	1

Page 220 of 293

UK Sample: 11th - 12th March 2019



								G
Total	Scotland	Northern Ireland	North East	North West	Yorkshire and the Humber	East Midlands	West Midlands	East of England

To what extent do you agree or disagree with the following statements? (Please select one option on each

row) VLN_Q1_1. The NHS should continue to provide free healthcare to everyone in the UK VLN_Q1_8. The Government should ensure that both the NHS and UK taxpayers benefit from medical discoveries and financial gains resulting from analysis of anonymised NHS patient data

Unweighted base Base: All UK Adults Strongly agree Tend to agree Neither agree nor disagree Tend to disagree -Strongly disagree ----Don't know Net: Agree Net: Disagree

Page 221 of 293

UK Sample: 11th - 12th March 2019

YouGov What the world thinks		overnment Regi	on						
	Total	London	South East	South West	England (NET)	Wales	Scotland	Northern Ireland	Working full time
To what extent do you agree or disagree with the following statements? (Please select one option on each row)									
VLN_Q1_1. The NHS should continue to provide free healthcare to everyone in the UK VLN_Q1_8. The Government should ensure that both the NHS and UK taxpayers benefit from medical discoveries and financial gains resulting from analysis of anonymised NHS patient data									
Unweighted base	2081	220	298	213	1743	96	184	58	834
Base: All UK Adults	2081	273	277	202	1750	100	175	56	841
Strongly agree	943	120	132	84	790	43	85	24	394
Tend to agree	750	96	87	90	631	40	58	20	288
Neither agree nor disagree	176	24	20	13	146	7	16	7	69
Tend to disagree	32	4	7	3	28	1	3	1	13
Strongly disagree	16	-	6	2	13	-	3	-	7
Don't know	164	29	25	9	142	9	9	4	70
Net: Agree	1693	216	219	174	1421	84	143	45	681
Net: Disagree	48	4	13	5	40	1	6	1	20

Page 222 of 293

UK Sample: 11th - 12th March 2019



NHS patient data

Total	Working part time	ALL WORKERS (NET)	Full time student	Retired	Unemployed	Not working/ Other	Married/ Civil Partnership	Living as married

To what extent do you agree or disagree with the following statements? (Please select one option on each

row) VLN_Q1_1. The NHS should continue to provide free healthcare to everyone in the UK VLN_Q1_8. The Government should ensure that both the NHS and UK taxpayers benefit from medical discoveries and financial gains resulting from analysis of anonymised

Unweighted base Base: All UK Adults Strongly agree Tend to agree Neither agree nor disagree Tend to disagree Strongly disagree -Don't know Net: Agree Net: Disagree

Page 223 of 293

UK Sample: 11th - 12th March 2019

YouGov What the world thinks		Marital Status	Marital Status			Children in Household				
	Total	Separated/ Divorced	Widowed	Never Married	0	1	2	3+	ALL WITH CHILDREN IN HOUSEHOLD (NET)	
To what extent do you agree or disagree with the following statements? (Please select one option on each row)										
VLN_Q1_1. The NHS should continue to provide free healthcare to everyone in the UK VLN_Q1_8. The Government should ensure that both the NHS and UK taxpayers benefit from medical discoveries and financial gains resulting from analysis of anonymised NHS patient data										
Unweighted base	2081	218	73	560	1472	208	180	70	458	
Base: All UK Adults	2081	209	67	607	1452	219	171	72	463	
Strongly agree	943	106	22	289	676	92	71	29	192	
Tend to agree	750	63	32	210	525	88	59	25	173	
Neither agree nor disagree	176	15	11	39	118	18	14	8	40	
Tend to disagree	32	3	-	6	18	3	5	4	12	
Strongly disagree	16	4	-	5	10	2	2	-	4	
Don't know	164	18	2	59	105	16	21	5	43	
Net: Agree	1693	169	54	499	1200	180	130	55	365	
Net: Disagree	48	7	-	11	29	5	7	4	15	

Page 224 of 293

UK Sample: 11th - 12th March 2019



					Parent/	Guardian		
Total	Refused	Parent/ guardian (any age)	Not parent/ guardian	4 years and under	5 to 11 years	12 to 16 years	17 to 18 years	18 years and under

To what extent do you agree or disagree with the following statements? (Please select one option on each row)

row) VLN_Q1_1. The NHS should continue to provide free healthcare to everyone in the UK VLN_Q1_8. The Government should ensure that both the NHS and UK taxpayers benefit from medical discoveries and financial gains resulting from analysis of anonymised NHS patient data

Unweighted base Base: All UK Adults Strongly agree Tend to agree Neither agree nor disagree Tend to disagree Strongly disagree -Don't know Net: Agree Net: Disagree

Page 225 of 293

UK Sample: 11th - 12th March 2019



					Social Media	a/ Messaging se	rvice (within the	last month)
Total	Over 18 years	Facebook	Twitter	LinkedIn	Google+	Pinterest	Instagram	Snapchat

To what extent do you agree or disagree with the following statements? (Please select one option on each row)

row) VLN_Q1_1. The NHS should continue to provide free healthcare to everyone in the UK VLN_Q1_8. The Government should ensure that both the NHS and UK taxpayers benefit from medical discoveries and financial gains resulting from analysis of anonymised NHS patient data

Unweighted base Base: All UK Adults Strongly agree Tend to agree Neither agree nor disagree Tend to disagree Strongly disagree Don't know Net: Agree Net: Disagree

Page 226 of 293

YouGov What the world thinks

UK Sample: 11th - 12th March 2019



To what extent do you agree or disagree with the following statements? (Please select one option on each row)

row) VLN_Q1_1. The NHS should continue to provide free healthcare to everyone in the UK VLN_Q1_8. The Government should ensure that both the NHS and UK taxpayers benefit from medical discoveries and financial gains resulting from analysis of anonymised NHS patient data

Unweighted base	2081	1099	1021	193
Base: All UK Adults	2081	1100	1020	193
Strongly agree	943	484	469	103
Tend to agree	750	412	352	66
Neither agree nor disagree	176	89	82	13
Tend to disagree	32	17	18	1
Strongly disagree	16	7	5	2
Don't know	164	89	95	9
Net: Agree	1693	897	821	168
Net: Disagree	48	24	22	3

Page 227 of 293

UK Sample: 11th - 12th March 2019

What the world thinks	Gen		nder		Age					
	Total	Male	Female	18-24	25-34	35-44	45-54	55+	ABC1	
o what extent do you agree or disagree with the ollowing statements? (Please select one option on each										
DW)										
nonymised NHS patient data to be undertaken by a nultinational 'big tech' company who do not pay tax in the										
	2021	061	1120	170	219	270	367	947	12/1	
Unweighted base	2081	961	1120 1072	170	318	379	367	847	1241	
Unweighted base Base: All UK Adults	2081	1009	1072	231	315	364	364	807	1186	
Unweighted base Base: All UK Adults Strongly agree				-				-		
Unweighted base Base: All UK Adults	2081 71	1009 42	1072 29	231 7	315 23	364 20	364 8	807 14	1186 40	
Unweighted base Base: All UK Adults Strongly agree Tend to agree	2081 71 148	1009 42 89	1072 29 59	231 7 25	315 23 30	364 20 34	364 8 20	807 14 40	1186 40 86	
Unweighted base Base: All UK Adults Strongly agree Tend to agree Neither agree nor disagree	2081 71 148 226	1009 42 89 97	1072 29 59 128	231 7 25 19	315 23 30 39	364 20 34 48	364 8 20 50	807 14 40 70	1186 40 86 122	
Unweighted base Base: All UK Adults Strongly agree Tend to agree Neither agree nor disagree Tend to disagree	2081 71 148 226 458	1009 42 89 97 209	1072 29 59 128 249	231 7 25 19 49	315 23 30 39 59	364 20 34 48 63	364 8 20 50 86	807 14 40 70 201	1186 40 86 122 264	
Unweighted base Base: All UK Adults Strongly agree Tend to agree Neither agree nor disagree Tend to disagree Strongly disagree	2081 71 148 226 458 992	1009 42 89 97 209 503	1072 29 59 128 249 489	231 7 25 19 49 92	315 23 30 39 59 130	364 20 34 48 63 164	364 8 20 50 86 170	807 14 40 70 201 436	1186 40 86 122 264 584	

Page 228 of 293

UK Sample: 11th - 12th March 2019

YouGov [®] What the world thinks		Grade					Region		
	Total	C2DE	North	Midlands	East	London	South	England (NET)	Wales
To what extent do you agree or disagree with the following statements? (Please select one option on each row)									
VLN_Q1_1. The NHS should continue to provide free healthcare to everyone in the UK VLN_Q1_9. I would be happy for the analysis of anonymised NHS patient data to be undertaken by a multinational 'big tech' company who do not pay tax in the UK									
Unweighted base	2081	840	488	333	191	220	511	1743	96
Base: All UK Adults	2081	895	485	335	179	273	478	1750	100
Strongly agree	71	31	21	10	5	11	19	66	1
Tend to agree	148	62	40	18	10	22	39	129	7
Neither agree nor disagree	226	104	49	41	18	38	47	194	11
Tend to disagree	458	194	103	82	48	45	115	394	19
Strongly disagree	992	408	227	158	85	119	215	804	60
Don't know	186	95	44	26	13	37	45	164	3
Net: Agree	219	93	61	29	15	33	57	195	7
Net: Disagree	1450	602	331	239	134	164	329	1197	79

Page 229 of 293

UK Sample: 11th - 12th March 2019

You	Gov
What the	world thinks

								G
Total	Scotland	Northern Ireland	North East	North West	Yorkshire and the Humber	East Midlands	West Midlands	East of England

To what extent do you agree or disagree with the following statements? (Please select one option on each

row) VLN_Q1_1. The NHS should continue to provide free healthcare to everyone in the UK VLN_Q1_9. I would be happy for the analysis of anonymised NHS patient data to be undertaken by a multinational 'big tech' company who do not pay tax in the

UK

Unweighted base	2081	184	58	85	213	190	159	174	191
Base: All UK Adults	2081	175	56	85	208	191	162	173	179
Strongly agree	71	3	1	4	9	8	4	6	5
Tend to agree	148	8	4	7	17	16	10	8	10
Neither agree nor disagree	226	16	6	10	22	17	23	18	18
Tend to disagree	458	33	12	15	51	37	41	41	48
Strongly disagree	992	100	28	42	94	91	74	83	85
Don't know	186	15	4	8	15	21	10	16	13
Net: Agree	219	11	5	11	26	24	14	15	15
Net: Disagree	1450	133	41	57	145	128	115	124	134

Page 230 of 293

UK Sample: 11th - 12th March 2019

YouGov What the world thinks		vernment Regi	on						
	Total	London	South East	South West	England (NET)	Wales	Scotland	Northern Ireland	Working full time
To what extent do you agree or disagree with the following statements? (Please select one option on each row)									
VLN_Q1_1. The NHS should continue to provide free healthcare to everyone in the UK VLN_Q1_9. I would be happy for the analysis of anonymised NHS patient data to be undertaken by a multinational 'big tech' company who do not pay tax in the UK									
Unweighted base	2081	220	298	213	1743	96	184	58	834
Base: All UK Adults	2081	273	277	202	1750	100	175	56	841
Strongly agree	71	11	12	6	66	1	3	1	36
Tend to agree	148	22	21	18	129	7	8	4	77
Neither agree nor disagree	226	38	30	17	194	11	16	6	95
Tend to disagree	458	45	64	51	394	19	33	12	171
Strongly disagree	992	119	126	88	804	60	100	28	400
Don't know	186	37	24	21	164	3	15	4	62
Net: Agree	219	33	33	24	195	7	11	5	113
Net: Disagree	1450	164	190	139	1197	79	133	41	571

Page 231 of 293

UK Sample: 11th - 12th March 2019

Yo	u	G	Ĵ۷
What	the	world	thinks

YouGov [®] What the world thinks				Working status	i				
	Total	Working part time	ALL WORKERS (NET)	Full time student	Retired	Unemployed	Not working/ Other	Married/ Civil Partnership	Living as married
To what extent do you agree or disagree with the following statements? (Please select one option on each row)									
VLN_Q1_1. The NHS should continue to provide free healthcare to everyone in the UK VLN_Q1_9. I would be happy for the analysis of anonymised NHS patient data to be undertaken by a multinational 'big tech' company who do not pay tax in the UK									
Unweighted base	2081	302	1136	97	564	83	201	940	263
Base: All UK Adults	2081	306	1146	127	515	88	205	905	262
Strongly agree	71	10	46	2	11	7	6	33	5
Tend to agree	148	18	94	14	24	10	5	75	19
Neither agree nor disagree	226	48	143	8	45	9	20	92	31
Tend to disagree	458	72	243	27	139	8	41	216	49
Strongly disagree	992	121	520	57	267	39	108	414	130
Don't know	186	38	99	19	30	14	25	75	28
Net: Agree	219	28	141	16	35	17	11	107	24
Net: Disagree	1450	192	763	84	405	48	149	630	179

Page 232 of 293

UK Sample: 11th - 12th March 2019

YouGov What the world thinks		Marital Status			Children in Household					
	Total	Separated/ Divorced	Widowed	Never Married	0	1	2	3+	ALL WITH CHILDREN IN HOUSEHOLD (NET)	
To what extent do you agree or disagree with the following statements? (Please select one option on each row)									. ,	
VLN_Q1_1. The NHS should continue to provide free healthcare to everyone in the UK VLN_Q1_9. I would be happy for the analysis of anonymised NHS patient data to be undertaken by a multinational 'big tech' company who do not pay tax in the UK										
Unweighted base	2081	218	73	560	1472	208	180	70	458	
Base: All UK Adults	2081	209	67	607	1452	219	171	72	463	
Strongly agree	71	9	-	25	42	6	6	7	20	
Tend to agree	148	5	4	44	89	14	20	10	45	
Neither agree nor disagree	226	24	12	61	141	36	18	9	63	
Tend to disagree	458	39	14	134	326	56	32	17	105	
Strongly disagree	992	117	30	285	733	89	73	20	182	
Don't know	186	14	6	58	121	17	21	9	48	
Net: Agree	219	14	4	70	131	21	26	18	65	
Net: Disagree	1450	157	45	419	1059	145	106	36	287	

Page 233 of 293

UK Sample: 11th - 12th March 2019



				Parent/				
Total	Refused	Parent/ guardian (any age)	Not parent/ guardian	4 years and under	5 to 11 years	12 to 16 years	17 to 18 years	18 years and under

To what extent do you agree or disagree with the following statements? (Please select one option on each

row) VLN_Q1_1. The NHS should continue to provide free healthcare to everyone in the UK VLN_Q1_9. I would be happy for the analysis of anonymised NHS patient data to be undertaken by a multinational 'big tech' company who do not pay tax in the

UK

Unweighted base	2081	151	1203	882	189	276	177	77	517
Base: All UK Adults	2081	166	1160	926	184	271	175	77	511
Strongly agree	71	9	39	32	13	17	6	1	24
Tend to agree	148	14	77	71	28	26	21	6	46
Neither agree nor disagree	226	22	133	93	28	37	17	8	73
Tend to disagree	458	27	268	190	35	46	38	20	109
Strongly disagree	992	77	551	446	63	114	69	38	205
Don't know	186	17	92	94	17	32	25	3	54
Net: Agree	219	23	116	104	41	42	27	7	70
Net: Disagree	1450	104	819	636	99	159	107	59	314

Page 234 of 293

UK Sample: 11th - 12th March 2019

YouGov° What the world thinks						Social Media	a/ Messaging se	ervice (within the	alast month)
	Total	Over 18 years	Facebook	Twitter	LinkedIn	Google+	Pinterest	Instagram	Snapchat
To what extent do you agree or disagree with the following statements? (Please select one option on each row)									
VLN_Q1_1. The NHS should continue to provide free healthcare to everyone in the UK VLN_Q1_9. I would be happy for the analysis of anonymised NHS patient data to be undertaken by a multinational 'big tech' company who do not pay tax in the UK									
Unweighted base	2081	753	1399	623	303	177	265	532	250
Base: All UK Adults	2081	713	1403	637	301	183	265	551	277
Strongly agree	71	17	43	21	18	9	9	20	13
Tend to agree	148	36	101	54	17	12	13	52	31
Neither agree nor disagree	226	63	152	59	29	24	26	54	25
Tend to disagree	458	179	313	131	73	43	58	116	59
Strongly disagree	992	375	654	323	145	85	134	244	109
Don't know	186	44	140	50	20	9	25	65	40
Net: Agree	219	53	144	74	35	22	22	71	44
Net: Disagree	1450	554	967	454	218	128	192	360	168

Page 235 of 293

YouGov What the world thinks

UK Sample: 11th - 12th March 2019

Total	Facebook Messenger	WhatsApp	Skype

To what extent do you agree or disagree with the following statements? (Please select one option on each

row) VLN_Q1_1. The NHS should continue to provide free healthcare to everyone in the UK VLN_Q1_9. I would be happy for the analysis of anonymised NHS patient data to be undertaken by a multinational 'big tech' company who do not pay tax in the

UK

Unweighted base	2081	1099	1021	193
Base: All UK Adults	2081	1100	1020	193
Strongly agree	71	35	37	5
Tend to agree	148	84	72	13
Neither agree nor disagree	226	108	115	25
Tend to disagree	458	248	219	47
Strongly disagree	992	514	468	92
Don't know	186	111	109	12
Net: Agree	219	119	109	17
Net: Disagree	1450	761	687	139

Page 236 of 293

UK Sample: 11th - 12th March 2019

YouGov [®] What the world thinks		Gei	nder			Age			Soc
	Total	Male	Female	18-24	25-34	35-44	45-54	55+	ABC1
Fo what extent do you agree or disagree with the following statements? (Please select one option on each row)									
VLN_Q1_1. The NHS should continue to provide free healthcare to everyone in the UK VLN_Q1_10. Multinational 'big tech' companies can be trusted to handle anonymised NHS patient data in a confidential manner									
Unweighted base	2081	961	1120	170	318	379	367	847	1241
Base: All UK Adults	2081	1009	1072	231	315	364	364	807	1186
Strongly agree	73	43	30	11	20	15	13	13	48
Tend to agree	194	108	85	25	44	38	25	62	121
Neither agree nor disagree	420	179	241	47	60	78	83	152	223
Tend to disagree	571	289	282	66	86	90	94	237	333
Strongly disagree	619	332	287	47	72	107	108	285	363
Don't know	205	59	147	36	33	36	42	59	98
Net: Agree	266	151	115	36	65	54	38	75	169
	1190	621	569	112	158	197	202	522	

Page 237 of 293

UK Sample: 11th - 12th March 2019

YouGov [®] What the world thinks		Grade					Region		
	Total	C2DE	North	Midlands	East	London	South	England (NET)	Wales
To what extent do you agree or disagree with the following statements? (Please select one option on each row)									
VLN_Q1_1. The NHS should continue to provide free healthcare to everyone in the UK VLN_Q1_10. Multinational 'big tech' companies can be trusted to handle anonymised NHS patient data in a confidential manner									
Unweighted base	2081	840	488	333	191	220	511	1743	96
Base: All UK Adults	2081	895	485	335	179	273	478	1750	100
Strongly agree	73	24	18	12	5	15	15	65	2
Tend to agree	194	73	50	31	8	28	53	170	9
Neither agree nor disagree	420	196	78	78	39	66	105	366	17
Tend to disagree	571	238	133	91	56	55	135	469	31
Strongly disagree	619	255	153	87	56	75	130	502	36
Don't know	205	107	53	36	17	33	40	178	6
Net: Agree	266	98	68	43	12	44	68	234	10
Net: Disagree	1190	494	286	178	112	130	265	971	67

Page 238 of 293

UK Sample: 11th - 12th March 2019

YouGov What the world thinks										
	Total	Scotland	Northern Ireland	North East	North West	Yorkshire and the Humber	East Midlands	West Midlands	East of England	
o what extent do you agree or disagree with the ollowing statements? (Please select one option on each ow)										
LN_Q1_1. The NHS should continue to provide free ealthcare to everyone in the UK LN_Q1_10. Multinational 'big tech' companies can be usted to handle anonymised NHS patient data in a onfidential manner										
Unweighted base	2081	184	58	85	213	190	159	174	191	
Base: All UK Adults	2081	175	56	85	208	191	162	173	179	
Strongly agree	73	4	2	6	7	4	7	5	5	
Tend to agree	194	11	4	7	21	22	18	13	8	
Neither agree nor disagree	420	29	8	11	38	30	42	37	39	
Tend to disagree	571	54	17	19	68	46	41	50	56	
Strongly disagree	619	60	21	31	57	66	39	48	56	
Don't know	205	17	3	11	18	24	15	20	17	
Net: Agree	266	15	6	14	28	26	25	18	12	
Net: Disagree	1190	114	38	50	125	111	80	98	112	

Page 239 of 293

UK Sample: 11th - 12th March 2019

YouGov What the world thinks		overnment Regi	overnment Region								
	Total	London	South East	South West	England (NET)	Wales	Scotland	Northern Ireland	Working full time		
To what extent do you agree or disagree with the following statements? (Please select one option on each row)											
VLN_Q1_1. The NHS should continue to provide free healthcare to everyone in the UK VLN_Q1_10. Multinational 'big tech' companies can be trusted to handle anonymised NHS patient data in a confidential manner											
Unweighted base	2081	220	298	213	1743	96	184	58	834		
Base: All UK Adults	2081	273	277	202	1750	100	175	56	841		
Strongly agree	73	15	9	6	65	2	4	2	36		
Tend to agree	194	28	29	24	170	9	11	4	92		
Neither agree nor disagree	420	66	54	51	366	17	29	8	173		
Tend to disagree	571	55	86	50	469	31	54	17	225		
Strongly disagree	619	75	77	53	502	36	60	21	238		
Don't know	205	33	22	18	178	6	17	3	76		
Net: Agree	266	44	38	30	234	10	15	6	128		
Net: Disagree	1190	130	162	103	971	67	114	38	463		

Page 240 of 293

confidential manner

UK Sample: 11th - 12th March 2019

YouGov What the world thinks Working status Total ALL Married/ Civil Living as Full time Working part Not working/ WORKERS Retired Unemployed student Other Partnership married time (NET) To what extent do you agree or disagree with the following statements? (Please select one option on each row) VLN_Q1_1. The NHS should continue to provide free healthcare to everyone in the UK VLN_Q1_10. Multinational 'big tech' companies can be trusted to handle anonymised NHS patient data in a Unweighted base Base: All UK Adults Strongly agree Tend to agree Neither agree nor disagree Tend to disagree Strongly disagree Don't know Net: Agree Net: Disagree

Page 241 of 293



UK Sample: 11th - 12th March 2019

YouGov What the world thinks		Marital Status			Children in Household					
	Total	Separated/ Divorced	Widowed	Never Married	0	1	2	3+	ALL WITH CHILDREN IN HOUSEHOLD (NET)	
To what extent do you agree or disagree with the following statements? (Please select one option on each row)										
VLN_Q1_1. The NHS should continue to provide free healthcare to everyone in the UK VLN_Q1_10. Multinational 'big tech' companies can be trusted to handle anonymised NHS patient data in a confidential manner										
Unweighted base	2081	218	73	560	1472	208	180	70	458	
Base: All UK Adults	2081	209	67	607	1452	219	171	72	463	
Strongly agree	73	7	-	34	42	9	5	4	18	
Tend to agree	194	13	5	55	122	23	26	8	57	
Neither agree nor disagree	420	34	19	94	284	53	38	16	107	
Tend to disagree	571	56	15	158	409	55	48	20	123	
Strongly disagree	619	76	22	190	463	51	37	15	103	
Don't know	205	23	5	75	134	29	17	9	55	
Net: Agree	266	20	5	90	164	31	31	12	75	
Net: Disagree	1190	131	37	348	871	106	85	35	226	

Page 242 of 293

UK Sample: 11th - 12th March 2019

YouGov What the world thinks			Parent/ Guardian									
	Total	Refused	Parent/ guardian (any age)	Not parent/ guardian	4 years and under	5 to 11 years	12 to 16 years	17 to 18 years	18 years and under			
Fo what extent do you agree or disagree with the ollowing statements? (Please select one option on each ow)												
VLN_Q1_1. The NHS should continue to provide free healthcare to everyone in the UK VLN_Q1_10. Multinational 'big tech' companies can be trusted to handle anonymised NHS patient data in a confidential manner												
Unweighted base	2081	151	1203	882	189	276	177	77	517			
Base: All UK Adults	2081	166	1160	926	184	271	175	77	511			
Strongly agree	73	13	33	39	15	10	5	2	22			
Tend to agree	194	16	108	87	19	32	21	10	61			
Neither agree nor disagree	420	28	251	169	42	63	36	17	112			
Tend to disagree	571	40	314	259	50	68	38	16	136			
Strongly disagree	619	53	352	270	41	67	49	24	125			
Don't know	205	17	103	102	18	31	26	7	57			
Net: Agree	266	28	141	126	33	42	25	13	82			
Net: Disagree	1190	93	666	529	91	135	87	40	260			

Page 243 of 293

UK Sample: 11th - 12th March 2019

YouGov° What the world thinks						Social Media	a/ Messaging se	rvice (within the	last month)
	Total	Over 18 years	Facebook	Twitter	LinkedIn	Google+	Pinterest	Instagram	Snapchat
To what extent do you agree or disagree with the following statements? (Please select one option on each row)									
VLN_Q1_1. The NHS should continue to provide free healthcare to everyone in the UK VLN_Q1_10. Multinational 'big tech' companies can be trusted to handle anonymised NHS patient data in a confidential manner									
Unweighted base	2081	753	1399	623	303	177	265	532	250
Base: All UK Adults	2081	713	1403	637	301	183	265	551	277
Strongly agree	73	14	46	23	16	13	8	23	12
Tend to agree	194	53	136	59	34	19	25	48	37
Neither agree nor disagree	420	147	284	121	64	40	50	113	53
Tend to disagree	571	198	398	184	77	46	68	160	71
Strongly disagree	619	248	387	191	83	52	87	136	54
Don't know	205	54	152	60	28	13	27	71	50
Net: Agree	266	67	182	82	50	32	33	71	50
Net: Disagree	1190	446	785	374	159	98	155	296	125

Page 244 of 293

YouGov What the world thinks

UK Sample: 11th - 12th March 2019

Total	Facebook Messenger	WhatsApp	Skype

To what extent do you agree or disagree with the following statements? (Please select one option on each row)

row) VLN_Q1_1. The NHS should continue to provide free healthcare to everyone in the UK VLN_Q1_10. Multinational 'big tech' companies can be trusted to handle anonymised NHS patient data in a confidential manner

Unweighted base	2081	1099	1021	193
Base: All UK Adults	2081	1100	1020	193
Strongly agree	73	37	34	8
Tend to agree	194	116	103	20
Neither agree nor disagree	420	220	210	37
Tend to disagree	571	319	286	55
Strongly disagree	619	293	277	54
Don't know	205	115	110	18
Net: Agree	266	153	138	28
Net: Disagree	1190	612	563	109

Page 245 of 293

UK Sample: 11th - 12th March 2019



Total	Ger	nder		Social				
Total	Male	Female	18-24	25-34	35-44	45-54	55+	ABC1

To what extent do you agree or disagree with the following statements? (Please select one option on each

row) VLN_Q1_1. The NHS should continue to provide free healthcare to everyone in the UK

VLN_Q1_11. I do not support anonymised UK patient data being analysed in countries which may have different laws governing data security and confidentiality to the UK

nd confidentiality to the UK									
Unweighted base	2081	961	1120	170	318	379	367	847	1241
Base: All UK Adults	2081	1009	1072	231	315	364	364	807	1186
Strongly agree	854	437	417	67	116	140	145	386	489
Tend to agree	591	281	311	65	89	103	112	222	356
Neither agree nor disagree	232	115	117	38	41	39	32	83	126
Tend to disagree	128	66	62	24	21	24	25	34	70
Strongly disagree	80	42	38	2	10	15	11	42	47
Don't know	196	69	128	35	39	43	39	40	98
Net: Agree	1445	717	727	132	204	243	257	608	845
Net: Disagree	208	108	100	26	30	39	36	76	117

Page 246 of 293

YouGov What the world thinks

UK Sample: 11th - 12th March 2019

Total C2DE North Midlands East London South England (NET) Wa		Grade					Region		
	Total	C2DE	North	Midlands	East	London	South	England (NET)	Wales

To what extent do you agree or disagree with the following statements? (Please select one option on each row)

row) VLN_Q1_1. The NHS should continue to provide free healthcare to everyone in the UK

VLN_Q1_11. I do not support anonymised UK patient data being analysed in countries which may have different laws governing data security and confidentiality to the UK

d confidentiality to the UK									
Unweighted base	2081	840	488	333	191	220	511	1743	96
Base: All UK Adults	2081	895	485	335	179	273	478	1750	100
Strongly agree	854	364	198	126	67	93	211	695	51
Tend to agree	591	235	122	105	50	82	141	501	19
Neither agree nor disagree	232	106	62	36	21	35	49	204	13
Tend to disagree	128	58	28	26	10	20	28	113	8
Strongly disagree	80	33	27	11	12	6	12	67	3
Don't know	196	98	48	31	19	37	36	171	6
Net: Agree	1445	600	320	231	117	175	353	1196	70
Net: Disagree	208	91	55	37	22	26	40	179	11

Page 247 of 293

UK Sample: 11th - 12th March 2019



								G
Total	Scotland	Northern Ireland	North East	North West	Yorkshire and the Humber	East Midlands	West Midlands	East of England

To what extent do you agree or disagree with the following statements? (Please select one option on each

row) VLN_Q1_1. The NHS should continue to provide free healthcare to everyone in the UK

VLN_Q1_11. I do not support anonymised UK patient data being analysed in countries which may have different laws governing data security and confidentiality to the UK

nd confidentiality to the UK									
Unweighted base	2081	184	58	85	213	190	159	174	191
Base: All UK Adults	2081	175	56	85	208	191	162	173	179
Strongly agree	854	80	28	40	75	83	63	63	67
Tend to agree	591	53	18	22	63	37	47	58	50
Neither agree nor disagree	232	11	5	9	29	24	20	17	21
Tend to disagree	128	6	1	3	16	9	16	10	10
Strongly disagree	80	8	2	4	13	11	4	7	12
Don't know	196	17	3	8	13	27	12	19	19
Net: Agree	1445	133	46	62	138	120	110	121	117
Net: Disagree	208	14	3	6	29	20	20	17	22

Page 248 of 293

UK Sample: 11th - 12th March 2019

YouGov What the world thinks		overnment Regi	on						
	Total	London	South East	South West	England (NET)	Wales	Scotland	Northern Ireland	Working full time
To what extent do you agree or disagree with the following statements? (Please select one option on each row)									
VLN_Q1_1. The NHS should continue to provide free healthcare to everyone in the UK									
VLN_Q1_11. I do not support anonymised UK patient data being analysed in countries which may have different laws governing data security and confidentiality to the UK									
Unweighted base	2081	220	298	213	1743	96	184	58	834
Base: All UK Adults	2081	273	277	202	1750	100	175	56	841
Strongly agree	854	93	128	83	695	51	80	28	340
Tend to agree	591	82	81	60	501	19	53	18	255
Neither agree nor disagree	232	35	30	20	204	13	11	5	94
Tend to disagree	128	20	12	16	113	8	6	1	51
Strongly disagree	80	6	5	6	67	3	8	2	33
Don't know	196	37	20	17	171	6	17	3	68
Net: Agree	1445	175	209	144	1196	70	133	46	595
Net: Disagree	208	26	18	22	179	11	14	3	84

Page 249 of 293

UK Sample: 11th - 12th March 2019



Total	Working part time	ALL WORKERS (NET)	Full time student	Retired	Unemployed	Not working/ Other	Married/ Civil Partnership	Living as married

To what extent do you agree or disagree with the following statements? (Please select one option on each

row) VLN_Q1_1. The NHS should continue to provide free healthcare to everyone in the UK

VLN_Q1_11. I do not support anonymised UK patient data being analysed in countries which may have different laws governing data security and confidentiality to the UK

nd confidentiality to the UK									
Unweighted base	2081	302	1136	97	564	83	201	940	263
Base: All UK Adults	2081	306	1146	127	515	88	205	905	262
Strongly agree	854	115	455	34	244	36	85	373	106
Tend to agree	591	74	329	40	154	16	52	261	73
Neither agree nor disagree	232	49	142	22	43	9	16	102	28
Tend to disagree	128	19	69	10	26	10	13	53	18
Strongly disagree	80	4	37	2	27	3	10	41	10
Don't know	196	45	114	19	21	14	29	75	26
Net: Agree	1445	189	784	74	398	52	137	633	180
Net: Disagree	208	23	107	12	53	13	23	94	28

Page 250 of 293

UK Sample: 11th - 12th March 2019

YouGov° What the world thinks	Marital Status					Children in Household					
	Total	Separated/ Divorced	Widowed	Never Married	0	1	2	3+	ALL WITH CHILDREN IN HOUSEHOLD (NET)		
To what extent do you agree or disagree with the following statements? (Please select one option on each row)											
VLN_Q1_1. The NHS should continue to provide free healthcare to everyone in the UK											
VLN_Q1_11. I do not support anonymised UK patient data being analysed in countries which may have different laws governing data security and confidentiality to the UK											
Unweighted base	2081	218	73	560	1472	208	180	70	458		
Base: All UK Adults	2081	209	67	607	1452	219	171	72	463		
Strongly agree	854	101	26	231	641	68	61	20	148		
Tend to agree	591	49	24	176	395	76	42	26	144		
Neither agree nor disagree	232	19	8	71	159	22	21	10	53		
Tend to disagree	128	9	5	41	81	24	11	5	41		
Strongly disagree	80	10	2	16	54	5	13	2	20		
Don't know	196	20	3	71	122	24	24	8	57		
Net: Agree	1445	151	50	408	1037	143	102	47	292		
Net: Disagree	208	19	6	57	135	29	24	7	61		

Page 251 of 293

UK Sample: 11th - 12th March 2019



				Parent/ Guardian						
Total	Refused	Parent/ guardian (any age)	Not parent/ guardian	4 years and under	5 to 11 years	12 to 16 years	17 to 18 years	18 years and under		

To what extent do you agree or disagree with the following statements? (Please select one option on each

row) VLN_Q1_1. The NHS should continue to provide free healthcare to everyone in the UK

VLN_Q1_11. I do not support anonymised UK patient data being analysed in countries which may have different laws governing data security and confidentiality to the UK

d confidentiality to the UK									
Unweighted base	2081	151	1203	882	189	276	177	77	517
Base: All UK Adults	2081	166	1160	926	184	271	175	77	511
Strongly agree	854	64	495	362	65	97	55	33	179
Tend to agree	591	52	326	265	54	71	57	24	151
Neither agree nor disagree	232	21	124	108	21	37	17	4	57
Tend to disagree	128	7	70	60	15	20	12	4	40
Strongly disagree	80	6	49	31	8	15	9	4	20
Don't know	196	18	96	100	21	31	25	7	64
Net: Agree	1445	116	821	627	119	168	112	57	331
Net: Disagree	208	12	119	91	23	35	21	8	60

Page 252 of 293

UK Sample: 11th - 12th March 2019



					Social Media	a/ Messaging se	rvice (within the	last month)
Total	Over 18 years	Facebook	Twitter	LinkedIn	Google+	Pinterest	Instagram	Snapchat

To what extent do you agree or disagree with the following statements? (Please select one option on each

row) VLN_Q1_1. The NHS should continue to provide free healthcare to everyone in the UK

VLN_Q1_11. I do not support anonymised UK patient data being analysed in countries which may have different laws governing data security and confidentiality to the UK

d confidentiality to the UK									
Unweighted base	2081	753	1399	623	303	177	265	532	250
Base: All UK Adults	2081	713	1403	637	301	183	265	551	277
Strongly agree	854	348	552	264	123	90	108	200	83
Tend to agree	591	191	399	187	100	42	73	150	81
Neither agree nor disagree	232	72	160	64	30	25	31	74	43
Tend to disagree	128	32	97	44	14	9	12	41	23
Strongly disagree	80	32	50	22	15	3	11	19	4
Don't know	196	39	146	58	20	14	30	67	44
Net: Agree	1445	539	951	451	222	132	181	349	163
Net: Disagree	208	64	146	65	29	12	23	60	27

Page 253 of 293

YouGov What the world thinks

UK Sample: 11th - 12th March 2019



To what extent do you agree or disagree with the following statements? (Please select one option on each row)

row) VLN_Q1_1. The NHS should continue to provide free healthcare to everyone in the UK

VLN_Q1_11. I do not support anonymised UK patient data being analysed in countries which may have different laws governing data security and confidentiality to the UK

····, ····,				
Unweighted base	2081	1099	1021	193
Base: All UK Adults	2081	1100	1020	193
Strongly agree	854	420	389	86
Tend to agree	591	317	291	51
Neither agree nor disagree	232	126	110	32
Tend to disagree	128	79	75	8
Strongly disagree	80	39	40	6
Don't know	196	119	114	10
Net: Agree	1445	737	680	137
Net: Disagree	208	118	115	15

Page 254 of 293



UK Sample: 11th - 12th March 2019

What the world thinks		Gei	nder	Age					Soc
	Total	Male	Female	18-24	25-34	35-44	45-54	55+	ABC1
o what extent do you agree or disagree with the ollowing statements? (Please select one option on each ow)									
LN_Q1_1. The NHS should continue to provide free ealthcare to everyone in the UK LN_Q1_12. I would prefer UK patient data to only be									
nalysed by organisations such as universities and ompanies, regulated and residing in the UK									
	2081	961	1120	170	318	379	367	847	1241
ompanies, regulated and residing in the UK	2081 2081	961 1009	1120 1072	170 231	318 315	379 364	367 364	847 807	1241 1186
ompanies, regulated and residing in the UK Unweighted base								-	
ompanies, regulated and residing in the UK Unweighted base Base: All UK Adults	2081	1009	1072	231	315	364	364	807	1186
ompanies, regulated and residing in the UK Unweighted base Base: All UK Adults Strongly agree	2081 743	1009 384	1072 359	231 63	315 109	364 124	364 140	807 307	1186 440
ompanies, regulated and residing in the UK Unweighted base Base: All UK Adults Strongly agree Tend to agree	2081 743 742	1009 384 348	1072 359 394	231 63 99	315 109 103	364 124 121	364 140 118	807 307 301	1186 440 439
ompanies, regulated and residing in the UK Unweighted base Base: All UK Adults Strongly agree Tend to agree Neither agree nor disagree	2081 743 742 284	1009 384 348 129	1072 359 394 156	231 63 99 27	315 109 103 44	364 124 121 52	364 140 118 52	807 307 301 109	1186 440 439 155
ompanies, regulated and residing in the UK Unweighted base Base: All UK Adults Strongly agree Tend to agree Neither agree nor disagree Tend to disagree	2081 743 742 284 89	1009 384 348 129 51	1072 359 394 156 38	231 63 99 27 7	315 109 103 44 19	364 124 121 52 19	364 140 118 52 11	807 307 301 109 34	1186 440 439 155 45
ompanies, regulated and residing in the UK Unweighted base Base: All UK Adults Strongly agree Tend to agree Neither agree nor disagree Tend to disagree Strongly disagree	2081 743 742 284 89 49	1009 384 348 129 51 34	1072 359 394 156 38 15	231 63 99 27 7 7	315 109 103 44 19 9	364 124 121 52 19 6	364 140 118 52 11 11	807 307 301 109 34 15	1186 440 439 155 45 27

Page 255 of 293



UK Sample: 11th - 12th March 2019

YouGov What the world thinks		Grade		Region					
	Total	C2DE	North	Midlands	East	London	South	England (NET)	Wales
To what extent do you agree or disagree with the following statements? (Please select one option on each row)									
VLN_Q1_1. The NHS should continue to provide free healthcare to everyone in the UK VLN_Q1_12. I would prefer UK patient data to only be analysed by organisations such as universities and companies, regulated and residing in the UK									
Unweighted base	2081	840	488	333	191	220	511	1743	96
Base: All UK Adults	2081	895	485	335	179	273	478	1750	100
Strongly agree	743	303	179	107	66	81	170	602	44
Terrell terrelle	742	303	161	127	71	100	169	629	37
Tend to agree									37
Neither agree nor disagree	284	129	69	54	19	40	76	257	6
	284 89	129 44	69 18	54 14	19 7	40 11	76 20	257 69	
Neither agree nor disagree	-			-	-	-		-	6
Neither agree nor disagree Tend to disagree	89	44	18	14	7	11	20	69	6 6
Neither agree nor disagree Tend to disagree Strongly disagree	89 49	44 22	18 19	14 4	7 3	11 12	20 6	69 44	6 6 1

Page 256 of 293



UK Sample: 11th - 12th March 2019

What the world thinks									
	Total	Scotland	Northern Ireland	North East	North West	Yorkshire and the Humber	East Midlands	West Midlands	East of England
what extent do you agree or disagree with the llowing statements? (Please select one option on each w)									
N_Q1_1. The NHS should continue to provide free althcare to everyone in the UK N_Q1_12. I would prefer UK patient data to only be alysed by organisations such as universities and mpanies, regulated and residing in the UK									
Unweighted base	2081	184	58	85	213	190	159	174	
Onweighted base			1	00				17-7	191
Base: All UK Adults	2081	175	56	85	208	191	162	173	191 179
	2081 743	175 76	56 22			191 65	162 50		-
Base: All UK Adults				85	208		-	173	179
Base: All UK Adults Strongly agree	743	76	22	85 39	208 75	65	50	173 57	179 66
Base: All UK Adults Strongly agree Tend to agree	743 742	76 55	22 21	85 39 24	208 75 75	65 62	50 57	173 57 71	179 66 71
Base: All UK Adults Strongly agree Tend to agree Neither agree nor disagree	743 742 284	76 55 18	22 21 4	85 39 24 10	208 75 75 32	65 62 27	50 57 33	173 57 71 20	179 66 71 19
Base: All UK Adults Strongly agree Tend to agree Neither agree nor disagree Tend to disagree	743 742 284 89	76 55 18 9	22 21 4 5	85 39 24 10 5	208 75 75 32 8	65 62 27 5	50 57 33 8	173 57 71 20 5	179 66 71 19 7
Base: All UK Adults Strongly agree Tend to agree Neither agree nor disagree Tend to disagree Strongly disagree	743 742 284 89 49	76 55 18 9 3	22 21 4 5 2	85 39 24 10 5 1	208 75 75 32 8 9	65 62 27 5 9	50 57 33 8 1	173 57 71 20 5 3	179 66 71 19 7 3

Page 257 of 293



UK Sample: 11th - 12th March 2019

YouGov [®] What the world thinks		overnment Regi	on						
	Total	London	South East	South West	England (NET)	Wales	Scotland	Northern Ireland	Working ful time
Fo what extent do you agree or disagree with the following statements? (Please select one option on each row)									
VLN_Q1_1. The NHS should continue to provide free nealthcare to everyone in the UK VLN_Q1_12. I would prefer UK patient data to only be analysed by organisations such as universities and companies, regulated and residing in the UK									
Unweighted base	2081	220	298	213	1743	96	184	58	834
Base: All UK Adults	2081	273	277	202	1750	100	175	56	841
Strongly agree	743	81	107	63	602	44	76	22	315
Tend to agree	742	100	93	77	629	37	55	21	286
Neither agree nor disagree	284	40	41	35	257	6	18	4	110
Tend to disagree	89	11	10	10	69	6	9	5	44
Strongly disagree	49	12	4	2	44	1	3	2	19
Don't know	174	30	22	15	150	6	14	3	66
Net: Agree	1485	181	200	140	1231	81	130	43	602
i iou / igi co									

Page 258 of 293

UK Sample: 11th - 12th March 2019

YouGov What the world thinks									
	Total	Working part time	ALL WORKERS (NET)	Full time student	Retired	Unemployed	Not working/ Other	Married/ Civil Partnership	Living as married
o what extent do you agree or disagree with the ollowing statements? (Please select one option on each ow)									
/LN_Q1_1. The NHS should continue to provide free nealthcare to everyone in the UK /LN_Q1_12. I would prefer UK patient data to only be nalysed by organisations such as universities and companies, regulated and residing in the UK									
Unweighted base	2081	302	1136	97	564	83	201	940	263
Base: All UK Adults	2081	306	1146	127	515	88	205	905	262
Strongly agree	743	106	422	37	187	32	66	312	97
Tend to agree	742	102	388	55	199	27	73	329	91
Neither agree nor disagree	284	42	152	16	70	14	33	134	29
Tend to disagree	89	11	55	6	21	4	4	45	10
Strongly disagree	49	8	27	2	11	3	6	19	9
Don't know	174	36	102	12	27	8	24	66	28
Net: Agree	1485	209	810	92	386	58	138	642	187
Net: Disagree	138	19	82	7	32	7	10	63	18

Page 259 of 293



UK Sample: 11th - 12th March 2019

YouGov What the world thinks		Marital Status					Children ir	Household	
	Total	Separated/ Divorced	Widowed	Never Married	0	1	2	3+	ALL WITH CHILDREN IN HOUSEHOLD (NET)
To what extent do you agree or disagree with the following statements? (Please select one option on each row)									
VLN_Q1_1. The NHS should continue to provide free healthcare to everyone in the UK VLN_Q1_12. I would prefer UK patient data to only be analysed by organisations such as universities and companies, regulated and residing in the UK									
Unweighted base	2081	218	73	560	1472	208	180	70	458
Base: All UK Adults	2081	209	67	607	1452	219	171	72	463
Strongly agree	743	85	20	219	531	77	58	15	150
Tend to agree	742	68	25	216	520	84	53	34	172
Neither agree nor disagree	284	23	11	84	195	28	27	10	65
Tend to disagree	89	8	5	22	64	8	10	4	21
Strongly disagree	49	7	2	11	29	8	4	2	14
Don't know	174	18	5	55	114	14	19	7	40
Net: Agree	1485	153	44	435	1051	161	112	49	322
Net: Disagree	138	15	7	33	93	16	13	6	35

Page 260 of 293



UK Sample: 11th - 12th March 2019

YouGov What the world thinks			Parent/ Guardian						
	Total	Refused	Parent/ guardian (any age)	Not parent/ guardian	4 years and under	5 to 11 years	12 to 16 years	17 to 18 years	18 years and under
To what extent do you agree or disagree with the following statements? (Please select one option on each row)									
VLN_Q1_1. The NHS should continue to provide free healthcare to everyone in the UK VLN_Q1_12. I would prefer UK patient data to only be analysed by organisations such as universities and companies, regulated and residing in the UK									
Unweighted base	2081	151	1203	882	189	276	177	77	517
Base: All UK Adults	2081	166	1160	926	184	271	175	77	511
Strongly agree	743	62	433	314	63	91	64	39	193
Tend to agree	742	50	411	331	64	90	57	27	170
Neither agree nor disagree	284	25	160	125	20	40	22	5	64
Tend to disagree	89	4	56	34	17	16	7	-	26
Strongly disagree	49	6	24	25	4	5	5	3	11
Don't know	174	19	76	97	15	30	20	2	46
Net: Agree	1485	112	844	645	128	181	121	66	363
Net: Disagree	138	10	79	59	21	20	12	3	38

Page 261 of 293

UK Sample: 11th - 12th March 2019

YouGov [®] What the world thinks			Social Media/ Messaging service (within						
	Total	Over 18 years	Facebook	Twitter	LinkedIn	Google+	Pinterest	Instagram	Snapchat
To what extent do you agree or disagree with the following statements? (Please select one option on each row)									
VLN_Q1_1. The NHS should continue to provide free healthcare to everyone in the UK VLN_Q1_12. I would prefer UK patient data to only be analysed by organisations such as universities and companies, regulated and residing in the UK									
Unweighted base	2081	753	1399	623	303	177	265	532	250
Base: All UK Adults	2081	713	1403	637	301	183	265	551	277
Strongly agree	743	273	500	241	129	84	99	187	82
Tend to agree	742	261	502	243	105	56	103	198	108
Neither agree nor disagree	284	98	191	69	32	25	28	78	35
Tend to disagree	89	34	60	18	14	7	8	17	8
Strongly disagree	49	14	27	17	7	2	4	14	6
Don't know	174	32	121	49	15	9	22	56	38
Note A super-	1485	534	1003	484	233	140	202	386	190
Net: Agree									

Page 262 of 293

YouGov What the world thinks

UK Sample: 11th - 12th March 2019

Total	Facebook Messenger	WhatsApp	Skype

To what extent do you agree or disagree with the following statements? (Please select one option on each row)

row) VLN_Q1_1. The NHS should continue to provide free healthcare to everyone in the UK VLN_Q1_12. I would prefer UK patient data to only be analysed by organisations such as universities and companies, regulated and residing in the UK

ng in the UK				
Unweighted base	2081	1099	1021	193
Base: All UK Adults	2081	1100	1020	193
Strongly agree	743	393	360	83
Tend to agree	742	387	361	62
Neither agree nor disagree	284	150	139	29
Tend to disagree	89	47	49	5
Strongly disagree	49	20	19	4
Don't know	174	102	92	11
Net: Agree	1485	780	721	144
Net: Disagree	138	67	68	9

Page 263 of 293

UK Sample: 11th - 12th March 2019

YouGov [®] What the world thinks		Ger	nder			Age			Soci
	Total	Male	Female	18-24	25-34	35-44	45-54	55+	ABC1
To what extent do you agree or disagree with the following statements? (Please select one option on each row)									
/LN_Q1_1. The NHS should continue to provide free nealthcare to everyone in the UK /LN_Q1_13. I consider NHS patient data to be a national esource and an asset that should benefit UK patients, the NHS and the UK as a whole	0001	004		170	010	070	007	0.17	10.11
Unweighted base	2081	961	1120	170	318	379	367	847	1241
Base: All UK Adults	2081	1009	1072	231	315	364	364	807	1186
Strongly agree	740 785	401 379	340 406	76 96	119 102	115 134	129 135	301 318	459 421
Tend to agree Neither agree nor disagree	235	101	134	96	41	45	46	86	132
Tend to disagree	235	50	54	17	41	45 25	40	36	61
Strongly disagree	43	19	24	2	7	5	9	20	28
Don't know	43 173	60	113	27	30	39	31	47	86
Net: Agree	1525	779	746	172	221	249	264	619	879
Net: Disagree	148	69	79	14	23	31	24	55	88

Page 264 of 293

UK Sample: 11th - 12th March 2019

YouGov What the world thinks		Grade					Region		
	Total	C2DE	North	Midlands	East	London	South	England (NET)	Wales
To what extent do you agree or disagree with the following statements? (Please select one option on each row)									
VLN_Q1_1. The NHS should continue to provide free healthcare to everyone in the UK VLN_Q1_13. I consider NHS patient data to be a national resource and an asset that should benefit UK patients, the NHS and the UK as a whole									
Unweighted base	2081	840	488	333	191	220	511	1743	96
Base: All UK Adults	2081	895	485	335	179	273	478	1750	100
Strongly agree	740	282	180	110	55	94	179	618	38
Tend to agree	785	364	178	135	74	96	178	661	37
Neither agree nor disagree	235	102	58	37	23	33	53	203	6
Tend to disagree	105	44	25	9	11	13	21	79	7
Strongly disagree	43	15	12	6	3	6	7	34	6
Don't know	173	87	32	39	13	30	40	154	6
Net: Agree	1525	646	358	245	130	191	357	1280	75
Net: Disagree	148	60	37	15	13	19	28	113	13

Page 265 of 293

UK Sample: 11th - 12th March 2019

YouGov What the world thinks									
	Total	Scotland	Northern Ireland	North East	North West	Yorkshire and the Humber	East Midlands	West Midlands	East of England
o what extent do you agree or disagree with the llowing statements? (Please select one option on each w)									
N_Q1_1. The NHS should continue to provide free althcare to everyone in the UK N_Q1_13. I consider NHS patient data to be a national source and an asset that should benefit UK patients, the IS and the UK as a whole									
	0004								
Unweighted base	2081	184	58	85	213	190	159	174	191
Unweighted base Base: All UK Adults	2081 2081	184 175	58 56	85 85	213 208	190 191	159 162	174 173	191 179
					-				-
Base: All UK Adults	2081	175	56	85	208	191	162	173	179
Base: All UK Adults Strongly agree	2081 740	175 66	56 18	85 44	208 72	191 64	162 50	173 59	179 55
Base: All UK Adults Strongly agree Tend to agree	2081 740 785	175 66 62	56 18 25	85 44 27	208 72 75	191 64 75	162 50 74	173 59 61	179 55 74
Base: All UK Adults Strongly agree Tend to agree Neither agree nor disagree	2081 740 785 235	175 66 62 19	56 18 25 7	85 44 27 5	208 72 75 31	191 64 75 22	162 50 74 20	173 59 61 17	179 55 74 23
Base: All UK Adults Strongly agree Tend to agree Neither agree nor disagree Tend to disagree	2081 740 785 235 105	175 66 62 19 14	56 18 25 7 5	85 44 27 5 2	208 72 75 31 12	191 64 75 22 11	162 50 74 20 5	173 59 61 17 3	179 55 74 23 11
Base: All UK Adults Strongly agree Tend to agree Neither agree nor disagree Tend to disagree Strongly disagree	2081 740 785 235 105 43	175 66 62 19 14 3	56 18 25 7 5 -	85 44 27 5 2 1	208 72 75 31 12 7	191 64 75 22 11 4	162 50 74 20 5 2	173 59 61 17 3 5	179 55 74 23 11 3

Page 266 of 293

UK Sample: 11th - 12th March 2019

YouGov What the world thinks		vernment Regi	on						
	Total	London	South East	Scotland	Northern Ireland	Working full time			
To what extent do you agree or disagree with the following statements? (Please select one option on each row)									
VLN_Q1_1. The NHS should continue to provide free healthcare to everyone in the UK VLN_Q1_13. I consider NHS patient data to be a national resource and an asset that should benefit UK patients, the NHS and the UK as a whole									
Unweighted base	2081	220	298	213	1743	96	184	58	834
Base: All UK Adults	2081	273	277	202	1750	100	175	56	841
Strongly agree	740	94	102	77	618	38	66	18	315
Tend to agree	785	96	95	82	661	37	62	25	299
Neither agree nor disagree	235	33	32	21	203	6	19	7	95
Tend to disagree	105	13	14	7	79	7	14	5	54
Strongly disagree	43	6	4	3	34	6	3	-	16
Don't know	173	30	29	12	154	6	11	2	62
Net: Agree	1525	191	197	159	1280	75	128	43	614
Net: Disagree	148	19	19	10	113	13	17	5	70

Page 267 of 293

YouGov What the world thinks

UK Sample: 11th - 12th March 2019

Working status Total ALL Married/ Civil Living as Full time Working part Not working/ WORKERS Retired Unemployed student Other Partnership married time (NET) To what extent do you agree or disagree with the following statements? (Please select one option on each row) VLN_Q1_1. The NHS should continue to provide free healthcare to everyone in the UK VLN_Q1_13. I consider NHS patient data to be a national resource and an asset that should benefit UK patients, the NHS and the UK as a whole Unweighted base Base: All UK Adults Strongly agree Tend to agree Neither agree nor disagree Tend to disagree Strongly disagree -Don't know Net: Agree Net: Disagree

Page 268 of 293



UK Sample: 11th - 12th March 2019

YouGov What the world thinks		Marital Status					Children in	Household	
	Total	Separated/ Divorced	Widowed	Never Married	0	1	2	3+	ALL WITH CHILDREN IN HOUSEHOLD (NET)
To what extent do you agree or disagree with the following statements? (Please select one option on each row)									
VLN_Q1_1. The NHS should continue to provide free healthcare to everyone in the UK VLN_Q1_13. I consider NHS patient data to be a national resource and an asset that should benefit UK patients, the NHS and the UK as a whole									
Unweighted base	2081	218	73	560	1472	208	180	70	458
Base: All UK Adults	2081	209	67	607	1452	219	171	72	463
Strongly agree	740	82	17	215	530	69	62	22	153
Tend to agree	785	72	35	218	545	99	58	30	187
Neither agree nor disagree	235	26	5	53	161	25	23	9	57
Tend to disagree	105	9	2	38	65	3	11	7	21
Strongly disagree	43	6	-	17	36	4	1	-	5
Don't know	173	15	7	66	116	20	17	4	41
Net: Agree	1525	153	52	433	1075	168	120	52	340
Net: Disagree	148	14	2	55	101	7	11	7	26

Page 269 of 293

UK Sample: 11th - 12th March 2019

Net: Disagree

YouGov What the world thinks						Parent/	Guardian		
	Total	Refused	Parent/ guardian (any age)	Not parent/ guardian	4 years and under	5 to 11 years	12 to 16 years	17 to 18 years	18 years and under
To what extent do you agree or disagree with the following statements? (Please select one option on each row)									
VLN_Q1_1. The NHS should continue to provide free healthcare to everyone in the UK VLN_Q1_13. I consider NHS patient data to be a national resource and an asset that should benefit UK patients, the NHS and the UK as a whole									
Unweighted base	2081	151	1203	882	189	276	177	77	517
Base: All UK Adults	2081	166	1160	926	184	271	175	77	511
Strongly agree	740	57	428	314	70	88	57	32	178
Tend to agree	785	53	435	352	63	98	72	29	191
Neither agree nor disagree	235	17	133	104	21	37	18	5	57
Tend to disagree	105	19	58	46	10	18	10	6	29
Strongly disagree	43	2	23	20	2	3	1	2	8
Don't know	173	17	83	90	18	27	17	3	48
Net: Agree	1525	111	862	666	133	186	130	61	369

Page 270 of 293

UK Sample: 11th - 12th March 2019

YouGov° What the world thinks						Social Media	a/ Messaging se	rvice (within the	e last month)
	Total	Over 18 years	Facebook	Twitter	LinkedIn	Google+	Pinterest	Instagram	Snapchat
To what extent do you agree or disagree with the following statements? (Please select one option on each row)									
VLN_Q1_1. The NHS should continue to provide free healthcare to everyone in the UK VLN_Q1_13. I consider NHS patient data to be a national resource and an asset that should benefit UK patients, the NHS and the UK as a whole									
Unweighted base	2081	753	1399	623	303	177	265	532	250
Base: All UK Adults	2081	713	1403	637	301	183	265	551	277
Strongly agree	740	274	499	252	126	77	100	192	93
Tend to agree	785	271	542	230	108	62	97	220	107
Neither agree nor disagree	235	79	157	61	24	22	23	50	25
Tend to disagree	105	32	57	33	20	8	18	24	13
Strongly disagree	43	17	27	13	4	4	2	10	3
Don't know	173	40	119	48	19	10	25	55	36
Net: Agree	1525	545	1041	482	234	139	197	412	200
Net: Disagree	148	49	85	46	24	12	20	34	16

Page 271 of 293

YouGov What the world thinks

UK Sample: 11th - 12th March 2019

Total	Facebook Messenger	WhatsApp	Skype

To what extent do you agree or disagree with the following statements? (Please select one option on each row)

row) VLN_Q1_1. The NHS should continue to provide free healthcare to everyone in the UK VLN_Q1_13. I consider NHS patient data to be a national resource and an asset that should benefit UK patients, the NHS and the UK as a whole

Unweighted base	2081	1099	1021	193
Base: All UK Adults	2081	1100	1020	193
Strongly agree	740	386	364	82
Tend to agree	785	423	385	70
Neither agree nor disagree	235	117	112	20
Tend to disagree	105	51	44	6
Strongly disagree	43	22	22	4
Don't know	173	101	92	11
Net: Agree	1525	809	750	152
Net: Disagree	148	73	66	10

Page 272 of 293

UK Sample: 11th - 12th March 2019



	Ger	nder			Age			Social
Total	Male	Female	18-24	25-34	35-44	45-54	55+	ABC1

To what extent do you agree or disagree with the following statements? (Please select one option on each

row) VLN_Q1_1. The NHS should continue to provide free healthcare to everyone in the UK VLN_Q1_14. I would be happy for anonymised NHS patient data to be used for purposes that do not provide medical benefit (e.g. advertising, life insurance pricing,

etc.)

.g,eea.aee peg,									
Unweighted base	2081	961	1120	170	318	379	367	847	1241
Base: All UK Adults	2081	1009	1072	231	315	364	364	807	1186
Strongly agree	129	67	61	18	24	27	16	43	72
Tend to agree	213	113	100	27	43	36	38	69	127
Neither agree nor disagree	245	124	121	23	44	41	42	95	127
Tend to disagree	478	220	258	49	51	85	85	209	287
Strongly disagree	839	428	412	83	122	138	152	345	494
Don't know	177	57	120	32	31	36	32	46	80
Net: Agree	341	180	161	45	67	63	54	112	198
Net: Disagree	1318	648	670	132	173	223	237	554	781

Page 273 of 293

UK Sample: 11th - 12th March 2019

Unweighted base

Strongly agree

Tend to agree

Tend to disagree

Strongly disagree

Don't know

Net: Agree

Net: Disagree

Base: All UK Adults

Neither agree nor disagree

YouGov What the world thinks	Gi	Grade					Region		
		C2DE	North	Midlands	East	London	South	England (NET)	Wales
To what extent do you agree or disagree with the following statements? (Please select one option on each row) VLN_Q1_1. The NHS should continue to provide free healthcare to everyone in the UK VLN_Q1_14. I would be happy for anonymised NHS patient data to be used for purposes that do not provide medical benefit (e.g. advertising, life insurance pricing,									

etc.)

Page 274 of 293

UK Sample: 11th - 12th March 2019



								G
Total	Scotland	Northern Ireland	North East	North West	Yorkshire and the Humber	East Midlands	West Midlands	East of England

To what extent do you agree or disagree with the following statements? (Please select one option on each

row) VLN_Q1_1. The NHS should continue to provide free healthcare to everyone in the UK VLN_Q1_14. I would be happy for anonymised NHS patient data to be used for purposes that do not provide medical benefit (e.g. advertising, life insurance pricing, etc.)

,									
Unweighted base	2081	184	58	85	213	190	159	174	191
Base: All UK Adults	2081	175	56	85	208	191	162	173	179
Strongly agree	129	11	4	5	14	14	10	9	7
Tend to agree	213	15	5	10	24	19	14	21	17
Neither agree nor disagree	245	18	6	9	27	18	21	18	23
Tend to disagree	478	37	8	19	45	39	49	36	38
Strongly disagree	839	79	28	34	89	78	59	68	81
Don't know	177	15	6	8	10	24	9	22	14
Net: Agree	341	26	9	15	38	33	24	30	24
Net: Disagree	1318	115	36	53	133	117	108	103	119

Page 275 of 293

UK Sample: 11th - 12th March 2019

YouGov What the world thinks		overnment Regi	on						
	Total	London	South East	South West	England (NET)	Wales	Scotland	Northern Ireland	Working full time
To what extent do you agree or disagree with the following statements? (Please select one option on each row)									
VLN_Q1_1. The NHS should continue to provide free healthcare to everyone in the UK VLN_Q1_14. I would be happy for anonymised NHS patient data to be used for purposes that do not provide medical benefit (e.g. advertising, life insurance pricing, etc.)									
Unweighted base	2081	220	298	213	1743	96	184	58	834
Base: All UK Adults	2081	273	277	202	1750	100	175	56	841
Strongly agree	129	16	21	8	106	7	11	4	53
Tend to agree	213	33	19	28	183	10	15	5	91
Neither agree nor disagree	245	38	36	22	213	9	18	6	96
Tend to disagree	478	66	67	47	406	27	37	8	198
Strongly disagree	839	91	117	77	693	40	79	28	340
Don't know	177	28	17	19	149	7	15	6	63
Net: Agree	341	49	40	36	289	17	26	9	144
Net: Disagree	1318	157	184	125	1099	67	115	36	538

Page 276 of 293

UK Sample: 11th - 12th March 2019



Total	Working part time	ALL WORKERS (NET)	Full time student	Retired	Unemployed	Not working/ Other	Married/ Civil Partnership	Living as married

To what extent do you agree or disagree with the following statements? (Please select one option on each

row) VLN_Q1_1. The NHS should continue to provide free healthcare to everyone in the UK VLN_Q1_14. I would be happy for anonymised NHS patient data to be used for purposes that do not provide medical benefit (e.g. advertising, life insurance pricing,

etc.)

.g,eea.aee peg,									
Unweighted base	2081	302	1136	97	564	83	201	940	263
Base: All UK Adults	2081	306	1146	127	515	88	205	905	262
Strongly agree	129	24	77	9	21	11	11	55	13
Tend to agree	213	31	121	17	48	10	17	104	26
Neither agree nor disagree	245	48	144	13	54	13	21	102	39
Tend to disagree	478	64	263	26	146	9	35	231	50
Strongly disagree	839	103	443	50	220	36	91	348	112
Don't know	177	35	99	13	26	9	30	65	22
Net: Agree	341	55	199	26	68	21	28	159	39
Net: Disagree	1318	168	705	76	366	45	125	579	162

Page 277 of 293

UK Sample: 11th - 12th March 2019

YouGov What the world thinks		Marital Status			Children in Household					
	Total	Separated/ Divorced	Widowed	Never Married	0	1	2	3+	ALL WITH CHILDREN IN HOUSEHOLD (NET)	
To what extent do you agree or disagree with the following statements? (Please select one option on each row)										
VLN_Q1_1. The NHS should continue to provide free healthcare to everyone in the UK VLN_Q1_14. I would be happy for anonymised NHS patient data to be used for purposes that do not provide medical benefit (e.g. advertising, life insurance pricing, etc.)										
Unweighted base	2081	218	73	560	1472	208	180	70	458	
Base: All UK Adults	2081	209	67	607	1452	219	171	72	463	
Strongly agree	129	12	3	43	71	14	14	6	33	
Tend to agree	213	14	8	57	137	29	16	12	56	
Neither agree nor disagree	245	25	13	57	155	35	26	12	73	
Tend to disagree	478	40	18	138	356	44	41	17	102	
Strongly disagree	839	97	23	248	620	82	52	18	152	
Don't know	177	21	3	64	114	15	23	7	45	
Net: Agree	341	27	11	100	208	42	29	18	89	
Net: Disagree	1318	136	41	386	975	126	93	36	255	

Page 278 of 293

UK Sample: 11th - 12th March 2019



			Parent/ Guardian										
Total	Refused	Parent/ guardian (any age)	Not parent/ guardian	4 years and under	5 to 11 years	12 to 16 years	17 to 18 years	18 years and under					

To what extent do you agree or disagree with the following statements? (Please select one option on each

row) VLN_Q1_1. The NHS should continue to provide free healthcare to everyone in the UK VLN_Q1_14. I would be happy for anonymised NHS patient data to be used for purposes that do not provide medical benefit (e.g. advertising, life insurance pricing, etc.)

Unweighted base	2081	151	1203	882	189	276	177	77	517
Base: All UK Adults	2081	166	1160	926	184	271	175	77	511
Strongly agree	129	25	75	53	15	28	13	6	44
Tend to agree	213	20	117	97	23	29	18	10	57
Neither agree nor disagree	245	17	150	96	28	43	26	9	80
Tend to disagree	478	20	281	197	44	54	35	15	108
Strongly disagree	839	67	455	389	55	93	62	30	172
Don't know	177	17	82	94	18	25	21	7	51
Net: Agree	341	45	192	150	39	57	31	17	101
Net: Disagree	1318	88	736	586	99	147	97	45	280

Page 279 of 293

UK Sample: 11th - 12th March 2019



					Social Media	a/ Messaging se	rvice (within the	last month)
Total	Over 18 years	Facebook	Twitter	LinkedIn	Google+	Pinterest	Instagram	Snapchat

To what extent do you agree or disagree with the following statements? (Please select one option on each

row) VLN_Q1_1. The NHS should continue to provide free healthcare to everyone in the UK VLN_Q1_14. I would be happy for anonymised NHS patient data to be used for purposes that do not provide medical benefit (e.g. advertising, life insurance pricing, etc.)

Unweighted base Base: All UK Adults Strongly agree Tend to agree Neither agree nor disagree Tend to disagree Strongly disagree Don't know Net: Agree Net: Disagree

Page 280 of 293

YouGov What the world thinks

UK Sample: 11th - 12th March 2019



To what extent do you agree or disagree with the following statements? (Please select one option on each row)

row) VLN_Q1_1. The NHS should continue to provide free healthcare to everyone in the UK VLN_Q1_14. I would be happy for anonymised NHS patient data to be used for purposes that do not provide medical benefit (e.g. advertising, life insurance pricing, etc.)

Unweighted base	2081	1099	1021	193
Base: All UK Adults	2081	1100	1020	193
Strongly agree	129	68	66	15
Tend to agree	213	114	88	15
Neither agree nor disagree	245	129	119	23
Tend to disagree	478	266	248	42
Strongly disagree	839	425	407	89
Don't know	177	98	91	10
Net: Agree	341	182	153	30
Net: Disagree	1318	691	655	130

Page 281 of 293

UK Sample: 11th - 12th March 2019

YouGov [°] What the world thinks		Ger	Gender		Age					
	Total	Male	Female	18-24	25-34	35-44	45-54	55+	ABC1	
o what extent do you agree or disagree with the ollowing statements? (Please select one option on each ow)										
/LN_Q1_1. The NHS should continue to provide free nealthcare to everyone in the UK /LN_Q1_15. It is important that the UK has its own domestic capability in AI (artificial intelligence) and health data analysis so we don't have to outsource it to other countries/ multinational companies										
Unweighted base	2081	961	1120	170	318	379	367	847	1241	
Base: All UK Adults	2081	1009	1072	231	315	364	364	807	1186	
Strongly agree	762	411	351	60	106	108	131	358	455	
Tend to agree	824	400	424	91	113	150	148	322	466	
Neither agree nor disagree	256	112	143	46	43	53	42	72	137	
Tend to disagree	34	15	19	6	5	8	5	9	25	
Strongly disagree	22	12	10	3	5	5	5	4	11	
Don't know	183	59	124	26	42	40	33	42	92	
Net: Agree	1587	811	776	150	219	258	279	680	922	

Cell Contents (Counts)

Page 282 of 293

UK Sample: 11th - 12th March 2019

YouGov What the world thinks		Grade							
	Total	C2DE	North	Midlands	East	London	South	England (NET)	Wales
To what extent do you agree or disagree with the ollowing statements? (Please select one option on each ow)									
VLN_Q1_1. The NHS should continue to provide free healthcare to everyone in the UK VLN_Q1_15. It is important that the UK has its own domestic capability in AI (artificial intelligence) and health data analysis so we don't have to outsource it to other countries/ multinational companies									
Unweighted base	2081	840	488	333	191	220	511	1743	96
Base: All UK Adults	2081	895	485	335	179	273	478	1750	100
Strongly agree	762	307	187	108	66	89	183	632	100
									44
Tend to agree	824	358	189	146	77	106	180	698	
0, 0	824 256	358 119	189 52	146 39	77 22	106 32	180 73	698 219	44
Tend to agree				-					44 38
Tend to agree Neither agree nor disagree	256	119	52	39	22	32	73	219	44 38 10
Tend to agree Neither agree nor disagree Tend to disagree	256 34	119 9	52 7	39 6	22 1	32 10	73 7	219 31	44 38 10 1
Tend to agree Neither agree nor disagree Tend to disagree Strongly disagree	256 34 22	119 9 11	52 7 9	39 6 2	22 1 2	32 10 3	73 7 3	219 31 19	44 38 10 1 -

Cell Contents (C

Page 283 of 293

UK Sample: 11th - 12th March 2019

Yo	u	G	٥V	
What	the	world	thinks	

								G
Total	Scotland	Northern Ireland	North East	North West	Yorkshire and the Humber	East Midlands	West Midlands	East of England

To what extent do you agree or disagree with the following statements? (Please select one option on each row)

row) VLN_Q1_1. The NHS should continue to provide free healthcare to everyone in the UK VLN_Q1_15. It is important that the UK has its own domestic capability in AI (artificial intelligence) and health data analysis so we don't have to outsource it to other countries/ multinational companies

inies									
Unweighted base	2081	184	58	85	213	190	159	174	191
Base: All UK Adults	2081	175	56	85	208	191	162	173	179
Strongly agree	762	69	18	42	78	67	49	59	66
Tend to agree	824	66	22	31	83	75	70	76	77
Neither agree nor disagree	256	17	11	4	28	20	22	17	22
Tend to disagree	34	1	1	-	4	3	4	2	1
Strongly disagree	22	2	1	-	6	3	2	-	2
Don't know	183	21	4	9	9	23	14	19	11
Net: Agree	1587	135	40	73	161	142	119	135	143
Net: Disagree	56	3	2	-	10	6	6	2	3

Cell Contents (C

Page 284 of 293

UK Sample: 11th - 12th March 2019

YouGov What the world thinks		overnment Regi	on					overnment Region								
	Total	London	South East	South West	England (NET)	Wales	Scotland	Northern Ireland	Working full time							
To what extent do you agree or disagree with the following statements? (Please select one option on each row)																
VLN_Q1_1. The NHS should continue to provide free healthcare to everyone in the UK VLN_Q1_15. It is important that the UK has its own domestic capability in AI (artificial intelligence) and health data analysis so we don't have to outsource it to other countries/ multinational companies																
Unweighted base	2081	220	298	213	1743	96	184	58	834							
Base: All UK Adults	2081	273	277	202	1750	100	175	56	841							
Strongly agree	762	89	109	74	632	44	69	18	293							
Tend to agree	824	106	98	82	698	38	66	22	344							
Neither agree nor disagree	256	32	42	31	219	10	17	11	109							
Tend to disagree	34	10	5	2	31	1	1	1	15							
Strongly disagree	22	3	3	1	19	-	2	1	8							
Don't know	183	33	20	12	151	8	21	4	71							
Net: Agree	1587	194	206	156	1330	82	135	40	637							
Net: Disagree	56	12	8	3	50	1	3	2	23							

Cell Contents (C

Page 285 of 293

UK Sample: 11th - 12th March 2019

Yo	u	G	٥V
What	the	world	thinks

YouGov What the world thinks									
	Total	Working part time	ALL WORKERS (NET)	Full time student	Retired	Unemployed	Not working/ Other	Married/ Civil Partnership	Living as married
To what extent do you agree or disagree with the following statements? (Please select one option on each row)									
VLN_Q1_1. The NHS should continue to provide free healthcare to everyone in the UK VLN_Q1_15. It is important that the UK has its own domestic capability in AI (artificial intelligence) and health data analysis so we don't have to outsource it to other countries/ multinational companies									
Unweighted base	2081	302	1136	97	564	83	201	940	263
Base: All UK Adults	2081	306	1146	127	515	88	205	905	262
Strongly agree	762	99	392	28	229	26	87	353	99
Tend to agree	824	109	453	58	215	33	65	367	100
Neither agree nor disagree	256	49	158	27	40	10	21	99	28
Tend to disagree	34	7	22	1	4	5	2	12	6
Strongly disagree	22	5	13	-	4	1	5	6	4
Don't know	183	37	109	13	24	12	25	67	25
Net: Agree	1587	208	845	87	444	59	151	720	200
Net: Disagree	56	12	35	1	7	6	7	18	10

Cell Contents (C

Page 286 of 293



UK Sample: 11th - 12th March 2019

YouGov What the world thinks		Marital Status			Children in Household					
	Total	Separated/ Divorced	Widowed	Never Married	0	1	2	3+	ALL WITH CHILDREN IN HOUSEHOLD (NET)	
To what extent do you agree or disagree with the following statements? (Please select one option on each row)										
VLN_Q1_1. The NHS should continue to provide free healthcare to everyone in the UK VLN_Q1_15. It is important that the UK has its own domestic capability in AI (artificial intelligence) and health data analysis so we don't have to outsource it to other countries/ multinational companies										
Unweighted base	2081	218	73	560	1472	208	180	70	458	
Base: All UK Adults	2081	209	67	607	1452	219	171	72	463	
Strongly agree	762	83	20	197	542	74	54	23	151	
Tend to agree	824	85	31	233	597	86	68	29	182	
Neither agree nor disagree	256	17	10	93	163	30	24	11	65	
Tend to disagree	34	3	1	11	21	4	3	4	11	
Strongly disagree	22	2	-	8	15	2	3	1	6	
Don't know	183	19	5	64	114	23	20	5	48	
Net: Agree	1587	168	51	430	1139	160	122	51	333	
Net: Disagree	56	5	1	20	36	6	6	5	17	

Cell Contents (C

Page 287 of 293

UK Sample: 11th - 12th March 2019



					Parent/	Guardian		
Total	Refused	Parent/ guardian (any age)	Not parent/ guardian	4 years and under	5 to 11 years	12 to 16 years	17 to 18 years	18 years and under

To what extent do you agree or disagree with the following statements? (Please select one option on each row)

row) VLN_Q1_1. The NHS should continue to provide free healthcare to everyone in the UK VLN_Q1_15. It is important that the UK has its own domestic capability in AI (artificial intelligence) and health data analysis so we don't have to outsource it to other countries/ multinational companies

inies									
Unweighted base	2081	151	1203	882	189	276	177	77	517
Base: All UK Adults	2081	166	1160	926	184	271	175	77	511
Strongly agree	762	69	464	301	67	85	54	35	171
Tend to agree	824	46	453	371	64	103	71	30	196
Neither agree nor disagree	256	27	130	126	25	43	21	6	70
Tend to disagree	34	2	17	17	6	4	5	-	11
Strongly disagree	22	1	10	14	4	6	1	1	9
Don't know	183	21	86	97	18	29	24	5	55
Net: Agree	1587	115	918	672	131	189	124	65	367
Net: Disagree	56	3	27	31	10	10	5	1	19

Cell Contents (C

Page 288 of 293

UK Sample: 11th - 12th March 2019

YouGov What the world thinks						Social Media	a/ Messaging se	rvice (within the	e last month)
	Total	Over 18 years	Facebook	Twitter	LinkedIn	Google+	Pinterest	Instagram	Snapchat
To what extent do you agree or disagree with the following statements? (Please select one option on each row)									
VLN_Q1_1. The NHS should continue to provide free healthcare to everyone in the UK VLN_Q1_15. It is important that the UK has its own domestic capability in AI (artificial intelligence) and health data analysis so we don't have to outsource it to other countries/ multinational companies									
Unweighted base	2081	753	1399	623	303	177	265	532	250
Base: All UK Adults	2081	713	1403	637	301	183	265	551	277
Strongly agree	762	322	484	227	118	75	93	177	69
Tend to agree	824	288	571	262	115	77	104	217	120
Neither agree nor disagree	256	61	177	77	44	20	38	75	47
Tend to disagree	34	6	21	12	3	3	2	8	3
Strongly disagree	22	3	13	6	4	1	1	6	1
Don't know	183	34	137	54	17	7	27	67	38
Net: Agree	1587	610	1055	489	233	152	197	394	188
Net: Disagree	56	9	34	18	7	5	3	14	4

Cell Contents (C

Page 289 of 293

YouGov What the world thinks

UK Sample: 11th - 12th March 2019



To what extent do you agree or disagree with the following statements? (Please select one option on each row)

row) VLN_Q1_1. The NHS should continue to provide free healthcare to everyone in the UK VLN_Q1_15. It is important that the UK has its own domestic capability in AI (artificial intelligence) and health data analysis so we don't have to outsource it to other countries/ multinational companies

2081	1099	1021	193
2081	1100	1020	193
762	380	347	72
824	441	412	78
256	140	134	24
34	16	18	3
22	10	13	3
183	113	96	13
1587	821	759	150
56	26	30	6
	2081 762 824 256 34 22 183 1587	20811100762380824441256140341622101831131587821	208111001020762380347824441412256140134341618221013183113961587821759

Cell Contents (C

Page 290 of 293

YouGovOmnibus

YouGov Omnibus offers a range of specialist services alongside our daily GB Omnibu to find out more about some of our most popular services:



YouSay

Omnibus is a great way to generate statistics, and those all-important open-ended res your audience can add the human-interest side to make your research story more rea you could really see and hear these people? What if you could show your potential ne typical would-be customer, to bring your pitch to life? Well, now you can!

YouGov's YouSay is our brand new innovation that enables you to actually meet the p the numbers. We combine engaging, beautifully edited vox pop videos with the power connected data, giving you full profiling of the people you see and hear from. You can who you want to meet based on groups identified on their demographics, attitudes, be they responded to your Omnibus research. The easy to view short videos feature You self-recording their opinions as video Selfies.

Click <u>here</u> to contact our Qualitative Research Team for more, or click the screenshot explore the product further and watch our "free from" foods case study:



is survey. To find out more, call 020 7012 6231, visit yougov.co.uk/find-solutions/omnibus or click a



YouGovProfiles

sponses from I. But what if w client their

eople behind of our tailor exactly haviours or how Gov panellists

: below to

Profiles is our segmentation and media planning product for agenc

This product is powered by data collected in the YouGov Cube – o vault which holds over 241,000 data points, collected from over 33 members.

Use YouGov Profiles to get the profile of your target audience acro channel data sets with greater granularity and accuracy than ever I Click <u>here</u> to find out more information.



any of the links below

ies and brands.

ur connected data 0,000 UK YouGov

ss multi-

before.

0