



Sample Size: 1667 Adults in GB Fieldwork: 5th - 6th May 2020

Weighted Sample 1
Unweighted Sample 1

I have not done this 94
Don't know 3

		Vote	in 201	9 GE	EU Ref	2016	Ge	ender		Αç	ge		Social	Grade			Region		
	Total	Con	Lab	Lib Dem	Remain	Leave	Male	Female	18-24	25-49	50-64	65+	ABC1	C2DE	London	Rest of South	Midlands / Wales	North	Scotland
е	1667	565	413	150	618	660	810	857	182	695	402	388	950	717	200	560	362	402	143
е	1667	607	471	162	723	703	722	945	137	689	406	435	980	687	162	582	364	413	146
	%	%	%	%	%	%	%	%	% % % %		% %		% % %		%	%	%		

For each of the following please say whether you have done them for essential and/or non-essential reasons, if at all, since the beginning of the coronavirus lockdown which started on 23 March. If you have done something for both essential and non-essential reasons, please select both of these options on that row. Ordered groceries to be delivered to my home I have done this for essential reasons 31 I have done this for non-essential reasons I have not done this Don't know 3 Ordered takeaway food to be delivered to my home I have done this for essential reasons 14 I have done this for non-essential reasons 25 I have not done this 61 Don't know 3 Taken a bus journey I have done this for essential reasons I have done this for non-essential reasons I have not done this 91 Don't know 3 Taken a train/metro system (e.g. London Undergound) journey I have done this for essential reasons 2 I have done this for non-essential reasons I have not done this 95 Don't know 3 Taken a taxi/ride share service (e.g. Uber) journey I have done this for essential reasons 2 I have done this for non-essential reasons

YouGov Survey Results



Sample Size: 1667 Adults in GB Fieldwork: 5th - 6th May 2020

Weighted Sample 1
Unweighted Sample 1

			Actions taken	for non-essential rea	sons		
Total	Ordered groceries to be delivered to my home	Ordered takeaway to be delivered to my home	Taken a bus journey	Taken a train/metro system journey	Taken a taxi/ride share service journey	Ordered a parcel to my home	Gone to the supermarket
1667	133	417	11	5	12	883	167
1667	134	428	13	7	11	913	163
%	%	%	%	%	%	%	%

For each of the following please say whether you have done them for essential and/or non-essential reasons, if at all, since the beginning of the coronavirus lockdown which started on 23 March. If you have done something for both essential and non-essential reasons, please select both of these options on that row. Ordered groceries to be delivered to my home I have done this for essential reasons 31 I have done this for non-essential reasons 8 I have not done this Don't know 3 Ordered takeaway food to be delivered to my home I have done this for essential reasons 14 I have done this for non-essential reasons 25 I have not done this 61 Don't know Taken a bus journey I have done this for essential reasons 5 I have done this for non-essential reasons 1 I have not done this 91 Don't know 3 Taken a train/metro system (e.g. London Undergound) journey I have done this for essential reasons 2 I have done this for non-essential reasons I have not done this 95 Don't know 3 Taken a taxi/ride share service (e.g. Uber) journey I have done this for essential reasons 2 I have done this for non-essential reasons I have not done this 94 Don't know 3

YouGov Survey Results



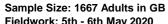
Sample Size: 1667 Adults in GB Fieldwork: 5th - 6th May 2020

Weighted Sample 1667
Unweighted Sample 1667

			How likely a	are you to o	atch coron	avirus over	next year?	
	Total	Very unlikely	Quite unlikely	Maybe 50-50	Quite likely	Very likely	Already caught it	Don't know
е	1667	86	331	616	188	97	89	260
е	1667	78	319	655	205	92	88	230
	%	%	%	%	%	%	%	%

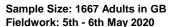
For each of the following please say whether you have done them for essential and/or non-essential reasons, if at all, since the beginning of the coronavirus lockdown which started on 23 March. If you have done something for both essential and non-essential reasons, please select both of these options on that row.

31	32	24	31	33	40	32	32
8	4	8	8	10	8	8	8
62	64	71	64	64	56	62	45
3	2	0	0	0	1	0	19
	·						
14	21	10	14	13	13	31	11
25	17	28	25	37	28	22	16
61	65	63	63	54	63	54	56
3	2	0	0	0	0	0	17
	·						
5	9	5	6	2	3	5	5
1	0	1	0	2	3	2	0
91	89	94	94	96	95	91	78
3	2	0	0	1	0	1	16
	•						
2	3	3	1	0	3	3	2
0	0	0	0	1	1	0	0
95	95	96	98	99	97	96	82
3	2	0	0	0	0	1	16
	-						
2	4	1	4	3	4	3	1
1	1	1	0	1	0	0	2
94	93	98	96	97	96	95	80
3	2	0	0	0	0	1	17
	8 62 3 14 25 61 3 5 1 91 3 2 0 95 3 2 1 94	8 4 62 64 3 2 14 21 25 17 61 65 3 2 5 9 1 0 91 89 2 3 0 95 3 2 2 4 1 1 94 93	8 4 8 62 64 71 2 0 14 21 10 25 17 28 61 65 63 2 0 5 9 5 1 0 1 91 89 94 3 2 0 2 3 3 3 0 0 95 95 96 3 2 0 2 4 1 1 1 1 1 1 1 94 93 98	8 4 8 8 62 64 71 64 2 0 0 14 21 10 14 25 17 28 25 61 65 63 63 3 2 0 0 5 9 5 6 1 0 1 0 91 89 94 94 3 2 0 0 95 95 96 98 3 2 0 0 95 95 96 98 3 2 0 0 94 94 94 94	8 4 8 8 10 62 64 71 64 64 7 3 2 0 0 0 14 21 10 14 13 25 17 28 25 37 61 65 63 63 54 3 2 0 0 0 4 3 2 0 0 0 4 3 2 0 0 1 4 3 2 0 0 1 5 95 96 98 99 6 2 0 0 0 6 2 0 0 0 7 3 2 0 0 0 8 95 96 98 99 9 3 2 0 0 0 8 1 1 1 0 1 9 3 2 0 0 0 9 3 2 0 0 0 1 1 1 1 1 1 1 1 1 1 <td>8 4 8 8 10 8 662 64 71 64 64 56 3 2 0 0 0 1 4 21 10 14 13 13 3 25 17 28 25 37 28 61 65 63 63 54 63 3 2 0 0 0 0 4 3 2 0 0 0 0 4 91 89 94 94 96 95 3 2 0 0 1 0 4 3 2 0 0 1 1 4 95 95 96 98 99 97 3 2 0 0 0 0 0 4 1 1 4 3 4 4 1 1 4 3 4 4 1 1 1</td> <td>8 4 8 8 10 8 8 62 64 71 64 64 56 62 3 2 0 0 0 1 0 4 21 10 14 13 13 31 25 17 28 25 37 28 22 61 65 63 63 54 63 54 3 2 0 0 0 0 0 0 4 3 2 0 0 0 0 0 0 4 91 89 94 94 96 95 91 3 2 0 0 1 0 1 0 1 4 3 3 1 0 3 3 3 3 3 3 3 3 3 3 4 3 4 3 4 3 4 3 4 3 4 3 4 3 4</td>	8 4 8 8 10 8 662 64 71 64 64 56 3 2 0 0 0 1 4 21 10 14 13 13 3 25 17 28 25 37 28 61 65 63 63 54 63 3 2 0 0 0 0 4 3 2 0 0 0 0 4 91 89 94 94 96 95 3 2 0 0 1 0 4 3 2 0 0 1 1 4 95 95 96 98 99 97 3 2 0 0 0 0 0 4 1 1 4 3 4 4 1 1 4 3 4 4 1 1 1	8 4 8 8 10 8 8 62 64 71 64 64 56 62 3 2 0 0 0 1 0 4 21 10 14 13 13 31 25 17 28 25 37 28 22 61 65 63 63 54 63 54 3 2 0 0 0 0 0 0 4 3 2 0 0 0 0 0 0 4 91 89 94 94 96 95 91 3 2 0 0 1 0 1 0 1 4 3 3 1 0 3 3 3 3 3 3 3 3 3 3 4 3 4 3 4 3 4 3 4 3 4 3 4 3 4



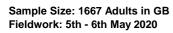


Fieldwork: 5th - 6th May 2020		Vote	in 204	0 CF	EU Ref	2046	<u> </u>	بر مام ب		۸.			Casial	Grade	ı		Danian		
-		vote	in 201	Lib	EU Rei	2016		nder		Αç		1	Social	Grade		Rest of	Region Midlands /	1	
	Total	Con	Lab	Dem	Remain	Leave	Male	Female	18-24	25-49	50-64	65+	ABC1	C2DE	London	South	Wales	North	Scotland
Weighted Sample	1667	565	413	150	618	660	810	857	182	695	402	388	950	717	200	560	362	402	143
	1667	607	471	162	723	703	722	945	137	689	406	435	980	687	162	582	364	413	146
	%	%	%	%	%	%	%	%	%	%	%	%	%	%	%	%	%	%	%
Ordered a parcel to my home																			
I have done this for essential reasons	46	46	46	50	50	46	42	50	37	50	46	43	46	46	48	46	47	44	44
I have done this for non-essential reasons	53	57	59	56	59	53	55	51	54	54	56	47	58	46	46	55	54	53	51
I have not done this	14	12	13	15	12	14	16	12	20	13	11	18	13	16	16	12	15	16	14
Don't know	3	1	2	1	1	1	3	3	6	5	1	0	2	4	4	3	1	3	4
Gone to the supermarket					1														
I have done this for essential reasons	73	72	78	76	77	73	75	71	75	74	80	62	76	69	76	73	76	70	69
I have done this for non-essential reasons	10	8	11	16	12	8	10	10	15	12	9	5	12	7	13	10	11	8	11
I have not done this	22	25	18	17	20	23	19	24	16	18	15	36	19	25	16	20	21	24	26
Don't know	3	0	2	1	1	1	3	3	6	5	0	0	2	4	4	3	1	4	2
How likely do you think you are to catch the virus over the next year?																			
Very unlikely	5	4	5	₄ 1	5	5	6	4	9	4	5	6	5	5	10	5	4	4	5
•	20	21	21	4 20	22	19	22	18	22	4 18	23	19	20	19	17	23	20	19	15
		25	26	24	27	24	28	22	31	22	28	25	25	24	27	28	24	23	20
	37	41	38	34	36	43	35	39	29	33	36	49	35	39	31	37	38	41	35
•	11	11	12	17	13	10	11	12	13	12	14	5	13	9	7	12	12	11	12
Very likely	6	4	6	4	6	5	5	7	4	8	6	2	6	6	8	4	7	7	3
TOTAL LIKELY	17	15	18	21	19	15	16	19	17	20	20	7	19	15	15	16	19	18	15
I think I've already caught it	5	4	7	9	5	4	5	5	9	7	4	2	7	4	6	7	5	4	5
Don't know			11	12	13	14	16	15	14	17	12	17	14	18	21	12	14	15	25
And, assuming that they are working normal hours, how likely do you think each of the following types of worker would be to catch the virus?																			
Supermarket workers who delivery groceries to people's homes																			
Very unlikely	3	3	2	1	1	3	4	2	3	3	3	2	2	3	5	4	1	2	2
, ,	22	25	21	25	25	23	22	21	15	19	25	25	23	19	19	24	22	19	22
	25	28	23	26	26	26	26	23	18	22	28	27	25	22	24	28	23	21	24
	38	41	38	39	36	44	36	40	28	34	42	47	36	42	42	36	39	43	28
•	21	21	24	20	22	19	22	20	33	22	19	16	24	17	14	22	24	18	27
Very likely	7	4	7	7	7	5	6	8	8	10	3	4	7	7	10	4	8	9	5
TOTAL LIKELY	28	25	31	27	29	24	28	28	41	32	22	20	31	24	24	26	32	27	32
Don't know	10	6	8	8	8	6	10	9	12	12	7	6	8	12	10	10	7	9	16
Takeaway delivery workers	•						-		-				-		-				
Very unlikely	3	4	2	3	2	3	3	2	0	2	4	3	3	3	3	4	1	3	2
Quite unlikely	26	28	25	27	28	27	27	25	26	23	31	25	28	24	24	27	24	26	28
	29	32	27	30	30	30	30	27	26	25	35	28	31	27	27	31	25	29	30
.,	39	40	42	40	40	41	38	39	32	37	39	46	38	39	41	37	42	42	28
· · · · · · · · · · · · · · · · · · ·	17	18	19	16	18	17	16	19	23	17	16	15	18	16	13	19	19	15	19
Very likely	5	4	5	3	5	4	5	6	6	8	3	3	5	5	9	3	6	6	7
TOTAL LIKELY	22	22	24	19	23	21	21	25	29	25	19	18	23	21	22	22	25	21	26
Don't know	10	7	8	11	8	7	11	9	13	13	7	7	8	13	10	10	8	9	17



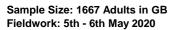


Fieldwork: 5th - 6th May 2020				Actions taker	n for non-essential rea	sons		
†	T	Ordered groceries to be	Ordered takeaway to be	Taken a bus	Taken a train/metro	Taken a taxi/ride share	Ordered a parcel	Gone to the
	Total	delivered to my home	delivered to my home	journey	system journey	service journey	to my home	supermarket
Weighted Sample		133	417	11	5	12	883	167
Unweighted Sample	1667	134	428	13	7	11	913	163
	%	%	%	%	%	%	%	%
Ordered a parcel to my home		1		_				
I have done this for essential reasons		41	47	5	11	13	31	36
I have done this for non-essential reasons	53	84	74	84	54	88	100	82
I have not done this		10	7	5	0	7	0	10
Don't know	3	0	0	6	35	6	0	0
Gone to the supermarket I have done this for essential reasons	72	69	77	51	61	75	78	73
I have done this for non-essential reasons	10	24	7 <i>7</i> 17	55	30	2	76 16	100
I have not done this		23	18	9	0	2 17	18	0
Don't know	3	0	0	9 6	35	6	0	0
DOIT! KNOW	3	U	Ü	O	35	O	U	U
How likely do you think you are to catch the virus over the next year?								
Very unlikely	5	3	4	2	4	8	5	8
Quite unlikely		20	22	15	26	27	23	27
TOTAL UNLIKELY		23	26	17	30	35	28	35
Maybe 50-50	37	37	37	14	33	13	36	29
Quite likely	11	14	17	29	21	9	14	14
Very likely	6	6	7	25	15	0	5	8
TOTAL LIKELY	17	20	24	54	36	9	19	22
I think I've already caught it	5	5	5	15	0	0	6	7
Don't know	16	15	10	0	0	42	11	8
And, assuming that they are working normal hours, how likely do you								
think each of the following types of worker would be to catch the virus?								
Supermarket workers who delivery groceries to people's homes								
Very unlikely	3	8	4	0	0	42	3	4
Quite unlikely		28	24	26	26	10	23	28
TOTAL UNLIKELY		36	28	26	26	52	26	32
Maybe 50-50		31	38	64	59	31	40	38
Quite likely		19	22	8	11	15	22	23
Very likely		5	8	2	4	2	6	4
TOTAL LIKELY		24	30	10	15	17	28	27
Don't know		9	5	0	0	0	6	3
Takeaway delivery workers	-	•	-				-	-
Very unlikely	3	2	2	0	0	0	3	5
Quite unlikely		34	32	26	26	54	28	35
TOTAL UNLIKELY	29	36	34	26	26	54	31	40
Maybe 50-50	39	32	41	43	45	28	41	35
Quite likely	17	17	15	24	13	16	18	20
Very likely		7	6	7	15	2	4	3
TOTAL LIKELY	22	24	21	31	28	18	22	23
Don't know	10	8	4	0	0	0	6	3



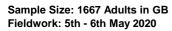
7		R
 VU	JU	V

Tieldwork. Juli - Juli May 2020			How likely	20 VOU 60 6	otob ooron	oviruo ovo	r novt voor?	
	\vdash						r next year?	De:-14
	Total	Very	Quite	Maybe	Quite	Very	Already	Don't
Maightad Campla	4007	unlikely 86	unlikely 331	50-50	likely	likely 97	caught it 89	know
Weighted Sample	-			616	188			260
Unweighted Sample	1667 %	78 %	319 %	655	205 %	92	88 %	230
Ordered a narral to my home	%	%	%	%	%	%	%	%
Ordered a parcel to my home I have done this for essential reasons	46	37	41	49	46	56	44	45
I have done this for essential reasons	53	37 48	61	49 52	46 65	36 49	56	45 39
I have not done this		25	14	15	7	12	19	15
Don't know	3	0	0	0	1	0	0	18
Gone to the supermarket	3	U	U	U	1	U	U	10
I have done this for essential reasons	73	72	74	76	76	70	75	63
I have done this for non-essential reasons	10	15	14	8	12	13	14	5
I have not done this	-	20	22	22	22	28	21	19
Don't know		20	0	1	1	0	0	16
DOLLKION	3	2	U	'	1	U	U	10
How likely do you think you are to catch the virus over the next year?								
Very unlikely	5	100	0	0	0	0	0	0
Quite unlikely		0	100	0	0	0	0	0
TOTAL UNLIKELY		100	100	0	0	0	0	0
Maybe 50-50		0	0	100	0	0	0	0
Quite likely	11	0	0	0	100	0	0	0
Very likely	6	0	0	0	0	100	0	0
TOTAL LIKELY	17	0	0	0	100	100	0	0
I think I've already caught it	5	0	0	0	0	0	100	0
Don't know		0	0	0	0	0	0	100
	•							
And accoming that they are weating narmal hours have likely do you								
And, assuming that they are working normal hours, how likely do you								
think each of the following types of worker would be to catch the virus?								
Supermarket workers who delivery groceries to people's homes		•						
Very unlikely		23	2	1	0	0	1	4
Quite unlikely		23	33	19	18	10	23	19
TOTAL UNLIKELY		46	35	20	18	10	24	23
Maybe 50-50		31	36	49	32	25	34	28
Quite likely		5	21	23	37	27	25	7
Very likely	7	9	2	4	12	36	5	3
TOTAL LIKELY		14	23	27	49	63	30	10
Don't know	10	8	5	3	2	2	12	40
Takeaway delivery workers	ا ہ		-	-	-	_	_	_
Very unlikely	3	23	2	2	0	0	1	2
Quite unlikely		29	41	22	22	13	28	22
TOTAL UNLIKELY		52	43	24	22	13	29	24
Maybe 50-50	39	25	35	52	37	27	31	26
Quite likely	17	6	13	19	29	30	24	8
Very likely	5	9	4	3	10	28	2	2
TOTAL LIKELY	22	15	17	22	39	58	26	10
Don't know	10	9	4	3	2	3	13	41






Fieldwork: 5th - 6th May 2020		Vote	in 201	9 GE	EU Ref	2016	Ge	nder		Ag	ie		Social	Grade			Region		
<u></u>				Lib					40.04	Ĭ		۸				Rest of	Midlands /		
L.		Con		Dem	Remain									C2DE	London	South	Wales		Scotland
Weighted Sample 1			_		618		810	857	182	695	402	388	950	717	200	560	362	402	143
Unweighted Sample 1	_	607	471	162	723	703	722	945	137	689	406	435	980	687	162	582	364	413	146
	%	%	%	%	%	%	%	%	%	%	%	%	%	%	%	%	%	%	%
Bus drivers	_ 1	_	_				l _		l _	_				_ 1	1 -	_		_	_
Very unlikely	2	2	2	1	1	1	2	1	2	2	1	1	1	2	1	2	1	3	2
Quite unlikely	6	9	6	6	6	8	9	4	7	7	7	5	7	6	12	6	4	7	8
TOTAL UNLIKELY	8	11	8	7	7	9	11	5	9	9	8	6	8	8	13	8	5	10	10
•	26	31	19	25	23	32	28	25	27	20	30	34	25	28	25	26	27	27	25
•	36	37	39	44	40	35	33	39	26	36	37	40	37	35	26	37	41	35	35
	21	18	29	18	23	19	17	24	20	25	20	15	23	17	22	20	23	20	16
	57	55	68	62	63	54	50	63	46	61	57	55	60	52	48	57	64	55	51
Don't know Train/metro system (e.g. London Underground) drivers	9	4	7	7	6	5	10	7	18	11	5	4	7	11	14	9	4	8	14
Very unlikely	5	6	3	3	3	6	7	2	5	5	5	3	4	5	8	5	1	5	4
, ,	21	25	17	24	22	22	22	20	19	18	26	21	23	17	30	24	18	15	18
·	26	31	20	27	25	28	29	22	24	23	31	24	27	22	38	29	19	20	22
	28	27	27	27	26	29	28	27	27	24	28	33	27	29	25	28	26	30	27
,	24	25	27	30	28	23	23	25	23	24	23	26	24	25	15	22	28	27	25
Very likely		11	18	8	14	13	11	16	11	16	14	9	14	13	11	12	19	13	10
, ,	38	36	45	38	42	36	34	41	34	40	37	35	38	38	26	34	47	40	35
Don't know	9	5	8	8	7	6	10	9	16	12	5	7	8	12	11	9	7	9	16
Taxi/ride share (e.g. Uber) drivers	٠,	Ū	Ū	١		١	. •	٠ ١		-	Ū	•				ŭ	•	Ü	
Very unlikely	1 I	1	1	1	1	1	2	1 I	1	2	2	1	l 1	2	1	1	0	3	2
Quite unlikely	5	7	4	3	4	6	6	4	3	4	6	5	4	5	6	5	3	5	4
TOTAL UNLIKELY	6	8	5	4	5	7	8	5	4	6	8	6	5	7	7	6	3	8	6
	22	25	18	18	20	26	23	22	19	18	24	29	21	24	27	23	21	20	21
·	36	39	36	41	37	38	34	39	40	34	36	40	39	33	30	36	39	37	42
Very likely	26	23	35	28	30	24	25	28	21	31	27	20	27	25	26	26	31	26	16
TOTAL LIKELY	62	62	71	69	67	62	59	67	61	65	63	60	66	58	56	62	70	63	58
Don't know	9	4	7	7	7	5	10	8	16	12	4	5	7	11	10	9	5	9	15
Parcel delivery workers	•				ı	,							•		ļ!				
Very unlikely	3	3	3	3	3	3	4	2	0	3	3	2	3	2	4	3	1	2	3
· · · · · · · · · · · · · · · · · · ·	28	35	25	28	29	33	30	27	28	24	35	31	30	27	28	31	28	25	31
TOTAL UNLIKELY	31	38	28	31	32	36	34	29	28	27	38	33	33	29	32	34	29	27	34
Maybe 50-50	38	40	39	41	38	41	37	40	29	36	40	44	37	40	38	37	40	42	30
•	18	15	22	19	19	15	17	19	24	19	15	15	20	15	15	17	20	18	17
Very likely	4	2	4	2	4	3	3	5	2	7	1	2	3	4	3	3	5	4	3
TOTAL LIKELY	22	17	26	21	23	18	20	24	26	26	16	17	23	19	18	20	25	22	20
Don't know	9	5	7	7	7	6	10	9	16	12	5	5	8	11	12	9	6	8	16





				Actions taken	for non-essential reas	sons		
	T. (.)	Ordered groceries to be	Ordered takeaway to be	Taken a bus	Taken a train/metro	Taken a taxi/ride share	Ordered a parcel	Gone to the
	Total	delivered to my home	delivered to my home	journey	system journey	service journey	to my home	supermarket
Weighted Sample	1667	133	417	11	5	12	883	167
Unweighted Sample	1667	134	428	13	7	11	913	163
	-%	%	%	%	%	%	%	%
Bus drivers								
Very unlikely	2	2	2	9	0	0	1	4
Quite unlikely	6	7	7	37	26	0	7	11
TOTAL UNLIKELY	8	9	9	46	26	0	8	15
Maybe 50-50	26	27	25	23	41	14	28	32
Quite likely	36	34	36	22	18	33	36	34
Very likely	21	22	26	10	15	5	23	18
TOTAL LIKELY	57	56	62	32	33	38	59	52
Don't know	9	8	5	0	0	49	5	2
Train/metro system (e.g. London Underground) drivers		-						
Very unlikely	5	9	7	12	26	42	5	7
Quite unlikely	21	26	20	18	0	14	23	38
TOTAL UNLIKELY	26	35	27	30	26	56	28	45
Maybe 50-50	28	30	30	33	54	18	28	24
Quite likely	24	19	22	25	4	20	25	20
Very likely	14	9	17	2	4	2	13	9
TOTAL LIKELY	38	28	39	27	8	22	38	29
Don't know	9	7	4	10	11	4	5	3
Taxi/ride share (e.g. Uber) drivers		•						
Very unlikely	1	2	1	5	11	0	1	1
Quite unlikely	5	5	3	12	48	0	5	10
TOTAL UNLIKELY	6	7	4	17	59	0	6	11
Maybe 50-50	22	12	19	32	13	35	21	22
Quite likely	36	44	40	20	0	60	40	38
Very likely	26	32	33	31	9	5	28	26
TOTAL LIKELY	62	76	73	51	9	65	68	64
Don't know	9	5	4	0	20	0	5	3
Parcel delivery workers		•						
Very unlikely	3	3	3	17	37	6	3	8
Quite unlikely	28	29	32	29	21	42	32	34
TOTAL UNLIKELY	31	32	35	46	58	48	35	42
	38	37	40	23	24	29	38	36
Maybe 50-50						0.0		4-
		19	17	14	13	20	18	17
Maybe 50-50	18	19 6	17 4	14 17	13 4	20 2	18 3	3
Maybe 50-50 Quite likely	18 4						_	



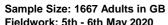


lotal unlikely unlikely 50-50 likely likely ca	ready Don't
unlikely unlikely 50-50 likely likely ca	
Weight and Communication	ught it know
Weighted Sample 1667 86 331 616 188 97	89 260
	88 230
% % % % %	% %
Bus drivers	
Very unlikely 2 15 2 1 0 1	3 0
Quite unlikely 6 11 11 5 8 4	4 3
TOTAL UNLIKELY 8 26 13 6 8 5	7 3
,,,,,,,,,,,,,,,,,,,,,,,,,,,,,,,,,,,,,,,	24 23
	33 26
	26 9
	59 35
	11 39
Train/metro system (e.g. London Underground) drivers	2 5
Very unlikely 5 16 6 4 2 2 Quite unlikely 21 25 28 20 19 18	2 5 21 15
	23 20
	24 22
· · · · · · · · · · · · · · · · · · ·	24 13 16 7
, ,	
TOTAL LIKELY 38 23 34 39 57 65 Don't know 9 15 3 3 2 3	40 20 12 38
Taxi/ride share (e.g. Uber) drivers	12 30
Very unlikely 1 1 1 1 1 1	0 0
Quite unlikely 5 7 9 4 3 2	8 1
TOTAL UNLIKELY 6 19 10 5 4 3	8 1
Maybe 50-50 22 33 26 27 10 4	14 21
,	37 26
	29 14
., ., .	66 40
	12 37
Parcel delivery workers	0,
Very unlikely 3 18 3 2 0 1	3 1
	26 23
	29 24
	32 26
,	23 9
Very likely 4 2 2 2 6 23	4 2
TOTAL LIKELY 22 11 17 20 37 51	27 11
	11 39

Sample Size: 1667 Adults in GB Fieldwork: 5th - 6th May 2020



Fieldwork: 5th - 6th May 2020																			
<u></u>		Vote	in 201		EU Ref	2016	Ge	nder		Αç	je		Social	Grade			Region		
1	Total	Con	Lab	Lib Dem	Remain	Leave	Male	Female	18-24		50-64	65+		C2DE	London	Rest of South	Midlands / Wales	North	Scotland
Weighted Sample 1	1667	565	413	150	618	660	810	857	182	695	402	388	950	717	200	560	362	402	143
Unweighted Sample 1	1667	607	471	162	723	703	722	945	137	689	406	435	980	687	162	582	364	413	146
	%	%	%	%	%	%	%	%	%	%	%	%	%	%	%	%	%	%	%
Supermarket workers who are stacking shelves and serving customers on supermarket premises																			
Very unlikely	2	2	2	1	2	2	3	1	5	2	2	1	2	2	2	2	0	4	2
Quite unlikely	8	11	4	10	7	10	10	6	6	5	10	12	8	8	16	7	7	7	4
TOTAL UNLIKELY	10	13	6	11	9	12	13	7	11	7	12	13	10	10	18	9	7	11	6
Maybe 50-50	30	35	26	25	26	37	31	30	17	26	35	40	28	34	25	31	32	31	31
Quite likely	32	32	36	37	35	31	30	33	30	31	36	29	34	29	26	33	34	30	33
Very likely	19	15	25	21	23	15	16	23	26	25	12	13	21	17	19	18	22	21	15
TOTAL LIKELY	51	47	61	58	58	46	46	56	56	56	48	42	55	46	45	51	56	51	48
Don't know	9	4	7	6	7	5	10	8	15	11	5	5	8	10	12	9	5	8	15
If the current lockdown conditions were extended until the start of each of the following months, how easy or hard do you think you would find it to cope for that long? June			4-	0.4		22		0.4		-	0.7	0.7	l			0.7		0.5	00
. , ,	36	38	45	34	38	36	41	31	29	36	37	37	39	31	36	37	36	35	28
,,	46	47	41	53	50	49	42	50	42	44	48	50	45	48	35	46	50	46	55
	-	85	86	87	88	85	83	81	71	80	85	87	84	79	71	83	86	81	83
. ,	10	10	9	9	10	10	9	11	14	9	11	10	9	11	15	8	8	12	9
Very hard to cope	3	4	3	1	1	4	3	3	5	4	2	2	3	3	5	4	2	3	1
	13	14	12	10	11	14	12	14	19	13	13	12	12	14	20	12	10	15	10
July Don't know	5	2	2	2	2	2	5	5	10	6	2	1	3	7	9	4	3	4	7
, , ,	21	22	25	18	20	22	25	17	14	22	19	23	21	20	17	20	23	22	20
,,	42	44	44	51	48	41	42	42	35	39	46	46	44	39	37	45	44	41	37
	63	66	69	69	68	63	67	59	49	61	65	69	65	59	54	65	67	63	57
. ,	21	19	19	19	22	22	19	23	26	20	23	19	20	22	18	19	22	22	29
.,	12	13	10	9	9	12	10	13	15	12	10	10	11	12	20	12	7	11	7
	33	32	29	28	31	34	29	36	41	32	33	29	31	34	38	31	29	33	36
Don't know	5	2	2	2	2	2	5	4	10	6	2	2	3	6	9	4	4	3	8
August	12	1 11	15	11	10	16	16	10	ے ا	11	10	16	1 12	11	10	12	14	1.1	15
, , ,	13 31	14 33	15 36	11 37	10 36	16 31	16 34	10 28	5 32	14 29	12 33	16 33	12 32	14 30	10 27	13 32	35	14 32	15 22
TOTAL EASY TO COPE	-	47	51	48	46	47	_		37	43	45	49	44	44	37	32 45	49	32 46	37
					_		50	38							-	-		-	
. ,	29	27	28	29 19	31	28 22	25 18	32 25	28	27	30 22	30 18	30 21	27	26	29	28	29	30
.,	21 50	23	19		20		_		26	21				21	28	20	19	20	23
		50	47	48	51	50	43 6	57	54	48 8	52 3	48	51	48	54	49 5	47 4	49	53
Don't know	6	3	2	4	3	4	О	5	9	Ø	3	3	5	8	8	5	4	5	10






Fieldwork: 5th - 6th May 2020											
		Actions taken for non-essential reasons									
	Total	Ordered groceries to be	Ordered takeaway to be	Taken a bus	Taken a train/metro	Taken a taxi/ride share	Ordered a parcel	Gone to the			
		delivered to my home	delivered to my home	journey	system journey	service journey	to my home	supermarket			
Weighted Sample		133	417	11	5	12	883	167			
Unweighted Sample		134	428	13	7	11	913	163			
	%	%	%	%	%	%	%	%			
Supermarket workers who are stacking shelves and serving customers											
on supermarket premises	<u> </u>		2	0	0	0	0	0			
Very unlikely		7	3 6	9	0	0	2	2			
Quite unlikely		9		17	26	47	8	14			
TOTAL UNLIKELY		16	9	26	26	47	10	16			
Maybe 50-50		28 32	26 35	18	35 34	12	30	33 28			
Quite likely				40	31	24	34				
Very likely TOTAL LIKELY		19	26	16 56	9 40	17	21 55	21			
Don't know		51 5	61 3	56 0	40 0	41 0	55 5	49 3			
DOTT KNOW	9	5	3	U	U	U	Э	3			
If the current lockdown conditions were extended until the start of each of the following months, how easy or hard do you think you would find it to cope for that long? June											
Very easy to cope		34	35	34	4	15	38	36			
Fairly easy to cope		47	49	38	52	22	48	45			
TOTAL EASY TO COPE		81	84	72	56	37	86	81			
Fairly hard to cope		14	11	14	13	55	11	12			
Very hard to cope		4	4	2	4	8	3	5			
TOTAL HARD TO COPE		18	15	16	17	63	14	17			
Don't know	5	1	1	12	26	0	1	2			
July	ا به	1 40	40			•	20	4.5			
Very easy to cope		18	18	9	0	0	20	15			
Fairly easy to cope		38	44	43	15	32	45	36			
TOTAL EASY TO COPE		56	62	52	15	32	65	51			
Fairly hard to cope Very hard to cope		29 15	26 11	5	20 39	12 57	22 12	35			
TOTAL HARD TO COPE		44	37	31 36	59 59	69	34	13 48			
Don't know		1	1	12	26	0	2	2			
	ວ	1	I	12	20	U	۷	2			
August Very easy to cope	12	9	9	9	0	0	11	7			
Fairly easy to cope		32	31	33	11	55	33	7 19			
TOTAL EASY TO COPE	44	41	40	42	11	55 55	44	26			
Fairly hard to cope		33	33	16	21	26	29	36			
Very hard to cope		23	24	30	42	19	23	34			
TOTAL HARD TO COPE		56	57	46	63	45	52	70			
Don't know		4	3	12	26	0	3	4			
DOIT KNOW	١	7	3	12	20	U	3	7			

Sample Size: 1667 Adults in GB Fieldwork: 5th - 6th May 2020




Fieldwork: 5th - 6th May 2020			Have likely	auaa t			" mayé yac::0	
	<u> </u>		r next year?	D. "				
	Total	Very	Quite	Maybe	Quite	Very	Already	Don't
Weighted Sample	1667	unlikely 86	unlikely 331	50-50 616	likely 188	likely 97	caught it	know 260
•						_		
Unweighted Sample	%	78 %	319 %	655 %	205 %	92 %	88 %	230
Supermarket workers who are stocking chalves and carving austomare	70	70	70	70	%	%	70	70
Supermarket workers who are stacking shelves and serving customers								
on supermarket premises Very unlikely	2	15	2	2	1	1	0	0
Quite unlikely		18	13	5	5	2	7	9
TOTAL UNLIKELY		33	15	7	6	3	7	9
Maybe 50-50	-	34	35	39	17	11	18	24
Quite likely		10	36	34	37	27	37	23
Very likely		8	11	18	39	57	26	23 7
TOTAL LIKELY		18	47	52	76	84	63	30
Don't know		14	3	2	1	2	13	37
Don't know	5		3	2		_	10	37
If the current lockdown conditions were extended until the start of each of the following months, how easy or hard do you think you would find it to cope for that long? June								
Very easy to cope	36	43	44	33	40	47	37	21
Fairly easy to cope	46	28	41	52	48	40	52	45
TOTAL EASY TO COPE	-	71	85	85	88	87	89	66
Fairly hard to cope	10	9	10	11	9	7	7	11
Very hard to cope	3	8	4	3	3	5	1	2
TOTAL HARD TO COPE		17	14	14	12	12	8	13
Don't know	5	11	1	1	0	1	3	21
July								
Very easy to cope		24	25	20	20	34	22	11
Fairly easy to cope		29	46	43	47	37	46	36
TOTAL EASY TO COPE		53	71	63	67	71	68	47
Fairly hard to cope		16	15	26	20	19	16	22
Very hard to cope		19	12	11	12	8	12	11
TOTAL HARD TO COPE		35	27	37	32	27	28	33
Don't know	5	12	1	1	0	1	4	20
August								_
Very easy to cope		17	16	13	10	18	13	9
Fairly easy to cope		21	32	32	39	36	38	22
TOTAL EASY TO COPE		38	48	45	49	54	51	31
Fairly hard to cope		25	29	31	27	23	28	27
Very hard to cope		26	21	23	21	21	17	17
TOTAL HARD TO COPE		51	50	54	48	44	45	44
Don't know	6	11	2	2	3	1	4	24



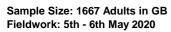


Fieldwork: 5th - 6th May 2020		Vote	in 201	9 GE	EU Ref	f 2016	Ge	ender		Αç	je		Social	Grade			Region		
	Total	Con	Lab	Lib Dem	Remain	Leave	Male	Female	18-24	25-49	50-64	65+	ABC1	C2DE	London	Rest of South	Midlands / Wales	North	Scotland
Weighted Sample	1667	565	413	150	618	660	810	857	182	695	402	388	950	717	200	560	362	402	143
Unweighted Sample		607	471	162	723	703	722	945	137	689	406	435	980	687	162	582	364	413	146
	%	%	%	%	%	%	%	%	%	%	%	%	%	%	%	%	%	%	%
September																			
Very easy to cope	11	10	12	8	8	12	14	7	7	12	9	12	9	13	8	9	11	13	14
Fairly easy to cope	24	27	27	25	24	27	28	21	23	22	28	26	24	25	24	24	29	25	14
TOTAL EASY TO COPE	35	37	39	33	32	39	42	28	30	34	37	38	33	38	32	33	40	38	28
Fairly hard to cope	26	26	27	32	32	25	25	27	26	25	23	29	28	23	18	29	27	26	21
Very hard to cope		33	31	31	31	32	26	39	35	33	36	28	34	31	41	32	29	31	39
TOTAL HARD TO COPE		59	58	63	63	57	51	66	61	58	59	57	62	54	59	61	56	57	60
Don't know	7	4	3	5	4	4	7	6	9	8	4	4	5	8	9	6	5	6	11
October	_				1 -	_					_	_							
Very easy to cope		9	11	7	7	10	13	6	5	10	8	11	8	12	8	8	10	12	10
Fairly easy to cope		21	20	17	18	23	22	16	18	16	22	23	18	21	19	19	23	16	17
TOTAL EASY TO COPE		30	31	24	25	33	35	22	23	26	30	34	26	33	27	27	33	28	27
Fairly hard to cope		24	27	31	28	23	23	25	24	25	21	25	25	22	17	25	24	29	18
Very hard to cope		41	39	39	42	40	34	46	43	39	45	37	43	37	47	42	37	37	46
TOTAL HARD TO COPE		65	66	70	70	63	57	71	67	64	66	62	68	59	64	67	61	66	64
Don't know	7	4	4	5	5	5	7	7	9	9	4	5	6	9	10	7	6	7	9
November	_	۱ ۵	40	- 1	-	0	1 44	0	۱ ،	^	0	44	l -	40 1	0	7	0	40	40
Very easy to cope		9 17	10 17	5 16	7 15	9 19	11 19	6 12	2 13	9 14	8 18	11	7	10 18	9 9	7 16	9	10	10 15
Fairly easy to cope TOTAL EASY TO COPE		26	27	21	22	28	30	18	15	23	26	19 30	14 21	28	18	16 23	19 28	15 25	25
Fairly hard to cope		19	22	24	22	20	18	20	19	20	20	18	20	19	16	18	22	22	14
Very hard to cope		48	47	48	51	47	42	54	55	47	49	46	51	44	53	51	44	46	49
TOTAL HARD TO COPE		67	69	72	73	67	60	74	74	67	69	64	71	63	69	69	66	68	63
Don't know		6	5	6	5	6	9	7	11	10	6	6	7	9	12	8	6	7	11
December	Ū	1 0	O	۰	J	O	ı	,		10	Ü	Ü	ı '	٠ ١	12	O	O	•	
Very easy to cope	9	9	9	5	6	9	12	5	l 5	9	8	10	l 7	11 I	9	7	8	11	11
Fairly easy to cope		14	15	14	13	15	15	11	8	11	14	18	12	14	8	13	15	13	13
TOTAL EASY TO COPE		23	24	19	19	24	27	16	13	20	22	28	19	25	17	20	23	24	24
Fairly hard to cope		14	17	18	17	16	15	16	16	17	16	12	15	17	17	16	18	12	16
Very hard to cope		57	54	57	58	55	50	60	60	54	57	54	59	50	54	57	53	57	50
TOTAL HARD TO COPE	71	71	71	75	75	71	65	76	76	71	73	66	74	67	71	73	71	69	66
Don't know	8	6	5	5	6	5	8	7	11	9	5	7	8	8	12	8	6	7	10
January 2021		•					•		•				•						
Very easy to cope	9	9	9	5	7	10	12	6	6	10	8	10	8	11	9	6	10	11	10
Fairly easy to cope	13	14	14	14	12	16	16	10	8	11	14	18	11	16	10	14	15	13	12
TOTAL EASY TO COPE	22	23	23	19	19	26	28	16	14	21	22	28	19	27	19	20	25	24	22
Fairly hard to cope	13	14	14	12	14	13	12	13	11	14	13	11	12	13	12	14	15	9	15
Very hard to cope	57	57	58	64	62	55	51	62	64	56	59	54	61	51	56	58	54	60	51
TOTAL HARD TO COPE	70	71	72	76	76	68	63	75	75	70	72	65	73	64	68	72	69	69	66
Don't know	8	6	6	4	6	6	8	8	11	10	6	7	8	9	12	9	7	6	12





Fieldwork: 5th - 6th May 2020		Actions taken for non-essential reasons									
	Total	Ordered groceries to be	Ordered takeaway to be	Taken a bus	Taken a train/metro	Taken a taxi/ride share	Ordered a parcel	Gone to the			
		delivered to my home	delivered to my home	journey	system journey	service journey	to my home	supermarket			
Weighted Sample		133	417	11	5	12	883	167			
Unweighted Sample	1667	134	428	13	7	11	913	163			
	%	%	%	%	%	%	%	%			
September		l	_	_		_	_	_			
Very easy to cope		13	8	9	21	0	9	7			
Fairly easy to cope		23	25	48	11	62	24	13			
TOTAL EASY TO COPE		36	33	57	32	62	33	20			
Fairly hard to cope		27	28	0	0	19	28	24			
Very hard to cope		33	37	31	42	19	36	51			
TOTAL HARD TO COPE		60	65	31	42	38	64	75			
Don't know	′ ′	4	3	12	26	0	4	5			
October		l 10	7	0	0	0	O	7			
Very easy to cope Fairly easy to cope		12 22	7 17	9 23	0 11	0 56	8 19	7 10			
TOTAL EASY TO COPE		34	24	32	11	56 56	27	17			
Fairly hard to cope		25	25	32	21	25	25	18			
Very hard to cope		37	48	32 24	42	19	43	61			
TOTAL HARD TO COPE		62	73	56	63	44	68	79			
Don't know		4	3	12	26	0	5	5			
November	'	1 7	3	12	20	U	3	3			
Very easy to cope	9	6	5	18	21	0	8	6			
Fairly easy to cope		19	14	8	11	7	15	8			
TOTAL EASY TO COPE		25	19	26	32	7	23	14			
Fairly hard to cope		17	20	32	0	13	19	15			
Very hard to cope		54	56	30	42	73	52	67			
TOTAL HARD TO COPE		71	76	62	42	86	71	82			
Don't know		4	4	12	26	6	6	4			
December		ı			-	-					
Very easy to cope	9	12	7	18	21	0	7	6			
Fairly easy to cope		10	9	5	11	5	13	7			
TOTAL EASY TO COPE		22	16	23	32	5	20	13			
Fairly hard to cope	16	18	16	15	0	58	15	14			
Very hard to cope	55	56	65	50	42	37	60	68			
TOTAL HARD TO COPE	71	74	81	65	42	95	75	82			
Don't know	8	4	4	12	26	0	6	4			
January 2021											
Very easy to cope	9	12	8	23	11	0	8	6			
Fairly easy to cope		15	11	0	0	47	14	7			
TOTAL EASY TO COPE		27	19	23	11	47	22	13			
Fairly hard to cope		8	9	15	21	3	12	13			
Very hard to cope		59	68	35	42	50	61	70			
TOTAL HARD TO COPE		67	77	50	63	53	73	83			
Don't know	8	5	4	27	26	0	6	5			





Ficiawork. 5th - 6th may 2020	Г		How likely are you to catch coronavirus over next year?								
		Takal	Very	Quite	Maybe	Quite	Very	Already	Don't		
		Total	unlikely	unlikely	50-50	likely	likely	caught it	know		
Weigh	ted Sample 1	1667	86	331	616	188	97	89	260		
	ted Sample 1		78	319	655	205	92	88	230		
	_	%	%	%	%	%	%	%	%		
September		_									
Very 6	easy to cope	11	15	14	10	6	14	12	8		
	easy to cope	24	17	24	25	32	30	25	18		
TOTAL EAS	Y TO COPE	35	32	38	35	38	44	37	26		
Fairly I	nard to cope	26	16	28	27	29	22	33	21		
Very I	nard to cope	33	42	32	36	31	33	25	27		
TOTAL HAR	D TO COPE	59	58	60	63	60	55	58	48		
	Don't know	7	11	3	2	2	2	5	26		
October											
· · · · · · · · · · · · · · · · · · ·	easy to cope	9	16	12	9	3	13	11	7		
•	easy to cope	19	15	19	20	24	23	19	15		
TOTAL EAS		28	31	31	29	27	36	30	22		
	nard to cope	24	8	24	26	30	20	29	19		
•		40	50	41	42	40	42	36	33		
TOTAL HAR		64	58	65	68	70	62	65	52		
	Don't know	7	11	4	2	3	3	6	26		
November											
	easy to cope	9	16	10	8	4	13	10	7		
·	· · · · · · · · · · · · · · · · · · ·	16	11	13	19	18	16	14	12		
TOTAL EAS		25	27	23	27	22	29	24	19		
•	nard to cope	19	9	20	20	22	21	23	16		
	nard to cope	48	51	52	50	49	47	46	39		
TOTAL HAR		67	60	72	70	71	68	69	55		
	Don't know	8	13	4	3	7	3	6	26		
December				4.5	_	•	4.5	4.5	•		
•	easy to cope	9	14	10	8	3	12	10	8		
	easy to cope	13	10	11	15	15	15	11	9		
TOTAL EAS		22	24	21	23	18	27	21	17		
•	nard to cope	16	9	16 50	16	15	13	21	15		
	nard to cope	55	54	59	57	61	57	53	43		
TOTAL HAR		71	63	75	73	76	70	74	58		
January 2024	Don't know	8	13	5	3	6	3	5	26		
January 2021	2001 to 200 =	۱ ۵	4.4	4.4	0	4	10	4.4	7		
•	easy to cope	9	14	11	9	4	13	11	7		
	easy to cope	13	12	9	15	16	13	11	12		
TOTAL EAS		22	26 4	20	24	20	26	22	19		
•	nard to cope	13 57		14 61	13 59	16 60	16 55	15 53	10 46		
TOTAL HAR	nard to cope		57 61	61 75	59 72	60	55 71	68	46		
TOTAL HAR		70	61	75 5		76 5	3		56		
	Don't know	8	13	Э	4	Э	3	10	25		